GENWORTH FINANCIAL INC Form 10-K March 03, 2014 Table of Contents

UNITED STATES SECURITIES AND EXCHANGE COMMISSION

WASHINGTON, D.C. 20549

FORM 10-K

X ANNUAL REPORT PURSUANT TO SECTION 13 OR 15(d) OF THE SECURITIES EXCHANGE ACT OF 1934 For the fiscal year ended December 31, 2013

OR

" TRANSITION REPORT PURSUANT TO SECTION 13 OR 15(d) OF THE SECURITIES EXCHANGE ACT OF 1934 For the transition period from to

Commission file number 001-32195

GENWORTH FINANCIAL, INC.

(Exact name of registrant as specified in its charter)

Delaware (State or other jurisdiction of

80-0873306 (I.R.S. Employer

incorporation or organization)

Identification No.)

6620 West Broad Street

Richmond, Virginia (Address of principal executive offices)

23230 (Zip Code)

(804) 281-6000

(Registrant s telephone number, including area code)

Securities registered pursuant to Section 12(b) of the Act

Title of Each Class

Name of each exchange on which registered
Class A Common Stock, par value \$.001 per share

New York Stock Exchange
Securities registered pursuant to Section 12(g) of the Act

None

Indicate by check mark if the registrant is a well-known seasoned issuer, as defined in Rule 405 of the Securities Act. Yes x No "

Indicate by check mark if the registrant is not required to file reports pursuant to Section 13 or Section 15(d) of the Act. Yes "No x

Indicate by check mark whether the registrant (1) has filed all reports required to be filed by Section 13 or 15(d) of the Securities Exchange Act of 1934 during the preceding 12 months (or for such shorter period that the registrant was required to file such reports) and (2) has been subject to such filing requirements for the past 90 days. Yes x No "

Indicate by check mark whether the registrant has submitted electronically and posted on its corporate Web site, if any, every Interactive Data File required to be submitted and posted pursuant to Rule 405 of Regulation S-T (§232.405 of this chapter) during the preceding 12 months (or for such shorter period that the registrant was required to submit and post such files). Yes x No "

Indicate by check mark if disclosure of delinquent filers pursuant to Item 405 of Regulation S-K (§229.405 of this chapter) is not contained herein, and will not be contained, to the best of registrant s knowledge, in definitive proxy or information statements incorporated by reference in Part III of this Form 10-K or any amendment to this Form 10-K. x

Indicate by check mark whether the registrant is a large accelerated filer, an accelerated filer, a non-accelerated filer, or a smaller reporting company. See the definitions of large accelerated filer, accelerated filer and smaller reporting company in Rule 12b-2 of the Exchange Act. (Check one):

Large accelerated filer x Accelerated filer ...

Non-accelerated filer " Smaller reporting company "

Indicate by check mark whether the registrant is a shell company (as defined in Rule 12b-2 of the Exchange Act). Yes "No x

As of February 12, 2014, 495,357,422 shares of Class A Common Stock, par value \$0.001 per share were outstanding.

The aggregate market value of the common equity (based on the closing price of the Class A Common Stock on the New York Stock Exchange) held by non-affiliates of the registrant on June 28, 2013, the last business day of the registrant s most recently completed second fiscal quarter, was approximately \$5.6 billion. All executive officers and directors of the registrant have been deemed, solely for the purpose of the foregoing calculation, to be affiliates of the registrant.

DOCUMENTS INCORPORATED BY REFERENCE

Certain portions of the registrant s definitive proxy statement pursuant to Regulation 14A of the Securities Exchange Act of 1934 in connection with the 2014 annual meeting of the registrant s stockholders are incorporated by reference into Part III of this Annual Report on Form 10-K.

Table of Contents

Table of Contents

		Page
PART I		
Item 1.	Business	4
Item 1A.	Risk Factors	55
Item 1B.	<u>Unresolved Staff Comments</u>	88
Item 2.	<u>Properties</u>	88
Item 3.	<u>Legal Proceedings</u>	88
Item 4.	Mine Safety Disclosures	91
PART II		
Item 5.	Market for Registrant s Common Equity, Related Stockholder Matters and Issuer Purchases of Equity Securities	92
Item 6.	Selected Financial Data	94
Item 7.	Management s Discussion and Analysis of Financial Condition and Results of Operations	97
Item 7A.	Quantitative and Qualitative Disclosures About Market Risk	210
Item 8.	Financial Statements and Supplementary Data	216
Item 9.	Changes in and Disagreements With Accountants on Accounting and Financial Disclosure	363
Item 9A.	Controls and Procedures	363
Item 9B.	Other Information	365
PART III		
Item 10.	Directors, Executive Officers and Corporate Governance	366
Item 11.	Executive Compensation	371
Item 12.	Security Ownership of Certain Beneficial Owners and Management and Related Stockholder Matters	371
Item 13.	Certain Relationships and Related Transactions, and Director Independence	371
Item 14.	Principal Accountant Fees and Services	371
PART IV		
Item 15.	Exhibits and Financial Statement Schedules	372

Cautionary Note Regarding Forward-looking Statements

This Annual Report on Form 10-K, including Management s Discussion and Analysis of Financial Condition and Results of Operations, contains certain forward-looking statements within the meaning of the Private Securities Litigation Reform Act of 1995. Forward-looking statements may be identified by words such as expects, intends, anticipates, plans, believes, seeks, estimates, will, or words of similar meaning and are not limited to, statements regarding the outlook for our future business and financial performance. Forward-looking statements are based on management s current expectations and assumptions, which are subject to inherent uncertainties, risks and changes in circumstances that are difficult to predict. Actual outcomes and results may differ materially due to global political, economic, business, competitive, market, regulatory and other factors and risks, including the items identified under Part I Item 1A Risk Factors.

We undertake no obligation to publicly update any forward-looking statement, whether as a result of new information, future developments or otherwise.

Note Regarding This Annual Report

As previously announced, on April 1, 2013, we completed a holding company reorganization in connection with a comprehensive capital plan for our U.S. mortgage insurance business, which is discussed in further detail in note 1 in our consolidated financial statements under Part II Item 8 Financial Statements and Supplementary Data of this Annual Report on Form 10-K. Pursuant to the reorganization, the public holding company historically known as Genworth Financial, Inc. (now renamed Genworth Holdings, Inc. (Genworth Holdings)) became a direct, 100% owned subsidiary of a new public holding company that it had formed and that now has been renamed Genworth Financial, Inc. (Genworth Financial). In connection with the reorganization, all of the stockholders of Genworth Holdings immediately prior to the completion of the reorganization automatically became stockholders of Genworth Financial, owning the same number of shares of stock in Genworth Financial that they owned in Genworth Holdings immediately prior to the reorganization. Genworth Financial, as the successor issuer to Genworth Holdings (pursuant to Rule 12g-3(a) under the Securities Exchange Act of 1934, as amended (the Exchange Act)), began making filings under the Securities Act of 1933, as amended, and the Exchange Act, from April 1, 2013.

References to Genworth, the Company, we or our in this Annual Report on Form 10-K (including in the consolidated financial statements and notes thereto in this report) have the following meanings, unless the context otherwise requires:

For periods prior to April 1, 2013: Genworth Holdings and its subsidiaries

For periods from and after April 1, 2013: Genworth Financial and its subsidiaries

3

PART I

Item 1. Business Overview

Genworth Holdings, Inc. (Genworth Holdings) (formerly known as Genworth Financial, Inc.) was incorporated in Delaware in 2003 in preparation for an initial public offering (IPO) of Genworth common stock, which was completed on May 28, 2004. On April 1, 2013, Genworth Holdings completed a holding company reorganization pursuant to which Genworth Holdings became a direct, 100% owned subsidiary of a new public holding company that it had formed. The new public holding company was incorporated in Delaware on December 5, 2012, in connection with the reorganization, under the name Sub XLVI, Inc., and was renamed Genworth Financial, Inc. (Genworth Financial) upon the completion of the reorganization.

We are a leading financial services company dedicated to providing insurance, investment and financial solutions to our customers, with a presence in more than 25 countries. We are headquartered in Richmond, Virginia and have approximately 5,000 employees.

We are dedicated to helping solve the life insurance, retirement and homeownership needs of our customers. Our life insurance offerings protect people during unexpected events and help address the needs of the uninsured and underserved middle market. We help people achieve financial goals and independence by providing retirement offerings. In the United States, retirement products include various types of annuity and guaranteed retirement income products, as well as individual and group long-term care insurance to meet growing consumer needs for long-term care. We enable homeownership in the United States and internationally by providing mortgage insurance products that allow people to purchase homes with low down payments while protecting lenders against the risk of default. Through our homeownership education and assistance programs, we also help people keep their homes when they experience financial difficulties. Our payment protection coverages in Europe, Canada and Mexico help consumers meet specified payment obligations in time of need. Across all of our businesses, we differentiate through product innovation and by providing valued services such as education and training, care coordination and wellness programs, support services and technology linked to our insurance, investment and financial products that address both consumer and distributor needs. In doing so, we strive to be easy to do business with and help our business partners grow more effectively.

Our products and services are designed to help consumers meet key financial security needs. Our primary products and related services are targeted at markets that are benefiting from positive demographic, legislative and market trends, including the aging population across the countries in which we operate, and the growing reality that responsibility for building financial security resides primarily with the individual. We distribute our products and services through diversified channels that include financial intermediaries, advisors, independent distributors, affinity groups and dedicated sales specialists. We are committed to our distribution partners and policyholders and continue to invest in key distribution relationships, product innovation and service capabilities.

We operate through three divisions: U.S. Life Insurance, Global Mortgage Insurance and Corporate and Other. The U.S. Life Insurance Division includes the U.S. Life Insurance segment. The Global Mortgage Insurance Division includes the International Mortgage Insurance and U.S. Mortgage Insurance segments. The Corporate and Other Division includes the International Protection and Runoff segments and Corporate and Other activities. The following reflects a discussion of our operating segments:

U.S. Life Insurance. We offer and manage a variety of insurance and fixed annuity products in the United States. Our primary products include life insurance, long-term care insurance and fixed annuities. For the year ended December 31, 2013, our U.S. Life Insurance segment s income from continuing operations available to Genworth Financial, Inc. s common stockholders and net operating income improved to \$384 million and \$394 million, respectively.

International Mortgage Insurance. We are a leading provider of mortgage insurance products and related services in Canada and Australia and also participate in select European and other countries. Our products predominantly insure prime-based, individually underwritten residential mortgage loans, also

Table of Contents

known as flow mortgage insurance. We also selectively provide mortgage insurance on a structured, or bulk, basis that aids in the sale of mortgages to the capital markets and helps lenders manage capital and risk. Additionally, we offer services, analytical tools and technology that enable lenders to operate efficiently and manage risk. For the year ended December 31, 2013, our International Mortgage Insurance segment s income from continuing operations available to Genworth Financial, Inc. s common stockholders and net operating income were \$372 million and \$361 million, respectively.

U.S. Mortgage Insurance. In the United States, we offer mortgage insurance products predominantly insuring prime-based, individually underwritten residential mortgage loans, also known as flow mortgage insurance. We selectively provide mortgage insurance on a bulk basis with essentially all of our bulk writings prime-based. Additionally, we offer services, analytical tools and technology that enable lenders to operate efficiently and manage risk. For the year ended December 31, 2013, our U.S. Mortgage Insurance segment—s income from continuing operations available to Genworth Financial, Inc.—s common stockholders and net operating income improved significantly to \$37 million for each measure.

International Protection. We are a leading provider of payment protection coverages (referred to as lifestyle protection) in multiple European countries and have operations in select other countries. Our lifestyle protection insurance products primarily help consumers meet specified payment obligations should they become unable to pay due to accident, illness, involuntary unemployment, disability or death. For the year ended December 31, 2013, our International Protection segment s income from continuing operations available to Genworth Financial, Inc. s common stockholders and net operating income were \$39 million and \$24 million, respectively.

Runoff. The Runoff segment includes the results of non-strategic products which are no longer actively sold. Our non-strategic products primarily include our variable annuity, variable life insurance, institutional, corporate-owned life insurance and other accident and health insurance products. Institutional products consist of: funding agreements, funding agreements backing notes (FABNs) and guaranteed investment contracts (GICs). In January 2011, we discontinued new sales of retail and group variable annuities while continuing to service our existing blocks of business. Effective October 1, 2011, we completed the sale of our Medicare supplement insurance business. For the year ended December 31, 2013, our Runoff segment s income from continuing operations available to Genworth Financial, Inc. s common stockholders and net operating income were \$49 million and \$66 million, respectively.

We also have Corporate and Other activities which include debt financing expenses that are incurred at the Genworth Holdings level, unallocated corporate income and expenses, eliminations of inter-segment transactions and the results of other businesses that are managed outside of our operating segments, including discontinued operations. For the year ended December 31, 2013, Corporate and Other activities had a loss from continuing operations available to Genworth Financial, Inc. s common stockholders and a net operating loss of \$309 million and \$266 million, respectively.

Discontinued operations consisted of our wealth management business. Through this business, we offered and managed a variety of wealth management products that included managed account programs together with advisor support and financial planning services. On August 30, 2013, we sold our wealth management business to AqGen Liberty Acquisition, Inc., a subsidiary of AqGen Liberty Holdings LLC, a partnership of Aquiline Capital Partners and Genstar Capital, for approximately \$412 million. Historically, this business had been reported as a separate segment. This business was accounted for as discontinued operations and its financial position, results of operations and cash flows were separately reported for all periods presented. Also included in discontinued operations was our tax and advisor unit, Genworth Financial Investment Services (GFIS), which was part of our wealth management business until the closing of the sale on April 2, 2012. Loss from discontinued operations, net of taxes, was \$12 million for the year ended December 31, 2013.

We had \$15.6 billion of total Genworth Financial, Inc. s stockholders equity and \$108.0 billion of total assets as of December 31, 2013. For the year ended December 31, 2013, our revenues were \$9.4 billion and we had net income available to Genworth Financial, Inc. s common stockholders of \$560 million.

Positioning for the Future

We have two core businesses: (1) U.S. Life Insurance, which includes our life insurance, long-term care insurance and fixed annuities businesses and (2) Global Mortgage Insurance, which includes mortgage insurance in the United States, Canada, Australia and other markets.

In our U.S. Life Insurance business, we are focused on the execution of our long-term care insurance strategy, which includes: obtaining significant premium rate increases on our older generation in-force blocks of long-term care insurance to improve profitability and reduce the strain on capital; requesting smaller rate increases more proactively on newer in-force blocks of long-term care insurance as needed; and introducing new products with appropriate price benefits, using more conservative assumptions. We also plan to review our life insurance products with a focus on universal life and indexed universal life insurance products and on balancing sales between term and permanent life insurance. This should help improve the new business profile of our life insurance business and reduce risk, while improving profitability and maximizing capital efficiency.

In our Global Mortgage Insurance business, we are working to accelerate earnings growth of our U.S. mortgage insurance business, rebalance business risk in mortgage insurance through a partial sale of our Australian mortgage insurance business, increase the use of third-party reinsurance and manage our exposure in Europe by limiting new sales to four countries where we believe the market conditions are more favorable. We remain focused on executing loss mitigation strategies, maintaining our distribution network and writing profitable new business. In addition, the government-sponsored entities (the GSEs) are currently considering changes to their respective capital standards which would impact our U.S. mortgage insurance business. We plan to address any new capital requirements once these changes are finalized.

We have identified the following businesses as non-core: (1) International Protection and (2) businesses included in our Runoff segment, which primarily consist of our variable annuity and institutional products. In International Protection, we expect to manage new business to maintain or increase the value that can be realized, while generating cash and capital, for example, through an ultimate sale. We also intend to generate positive earnings and maximize the embedded value of the overall business in International Protection through re-sizing the current European franchise, while pursuing opportunities in new markets. We are narrowing the focus in Europe to key relationships and managing pricing to protect margins during the prolonged European financial crisis. We believe these changes will add to the embedded value of the business while maintaining dividends to the holding company, enhancing our ability to realize increased value from a potential sale of the business in the next few years if economic and business conditions permit.

We believe all of these actions support our goals of building strength and flexibility at the holding company. We are positioning our core businesses to pay consistent dividends to the holding company, while generating cash and capital from our non-core businesses. Our approach is designed to help us rebuild stockholder value through pursuit of the following key initiatives:

Improve business performance. We strive to improve operating income and return on equity, while maintaining appropriate risk thresholds in our product offerings. We re-priced products in our long-term care, life, U.S. mortgage and lifestyle protection insurance businesses, as well as in certain of our international mortgage insurance markets. We continue to review our pricing and underwriting guidelines and make adjustments as necessary. We are narrowing our distribution relationships and refining our products and target markets in our lifestyle protection insurance business. We further reduced our mortgage insurance risk in-force in Europe which was primarily driven by reductions in Ireland and we are limiting new sales to four countries where we believe the market conditions are more favorable. We maintain active loss mitigation efforts in our U.S. mortgage insurance business, including pursuing appropriate loan and claim modifications, investigating loans for underwriting and master policy compliance and, where appropriate, executing loan rescissions. Additionally, we pursue targeted loss mitigation strategies in mortgage insurance markets outside the United States.

6

Simplify our business portfolio. As we focus on our core businesses, we continue to concentrate on market segments that we see as most attractive where we believe we have a competitive advantage due to scale, automation or experience and that best fit with our profitability targets and risk tolerance. We seek to adapt to changes and proactively manage risk as it relates to our businesses. For example, as part of our regular reviews of business performance and risk tolerance, we may make changes to future offerings, which could reduce demand for those products.

Generate capital. Our objective is to maintain appropriate levels of capital in the event of unforeseen events, while still meeting our targeted goals. We generate statutory capital from earnings on our in-force business, as well as from ongoing capital management and efficiency strategies such as use of reinsurance, management of new business levels and cost reductions. We also continue to evaluate opportunities to redeploy capital from lower returning blocks of business. In addition, we will manage our non-core businesses to enhance and generate capital, as well as seek to execute a partial sale of our Australian mortgage insurance business.

Increase financial strength and flexibility. At Genworth Holdings, we anticipate continuing to maintain cash and highly liquid securities of at least one and half times debt service plus a \$350 million buffer in the near term and focus on deleveraging over time. Our goal is also to position our subsidiaries to provide regular dividends to the holding company and cover their share of debt service costs. We also plan to increase financial flexibility by improving elements of our credit profile which impact our financial strength ratings.

U.S. Life Insurance Division

U.S. Life Insurance

Through our U.S. Life Insurance segment, we offer various forms of life insurance, long-term care insurance and fixed annuities.

The following table sets forth financial information regarding our U.S. Life Insurance segment as of or for the periods indicated. Additional selected financial information and operating performance measures regarding our U.S. Life Insurance segment as of or for these periods are included under Part II Item 7 Management s Discussion and Analysis of Financial Condition and Results of Operations U.S. Life Insurance.

(Assessment in collisions)	As of or for the years ended December 31, 2013 2012 2011				
(Amounts in millions)	2013	2012	2011		
Revenues: Life insurance	¢ 1.002	¢ 1.026	¢ 2.042		
	\$ 1,982	\$ 1,926	\$ 2,042		
Long-term care insurance	3,316	3,207	3,002		
Fixed annuities	1,032	1,117	1,086		
Total revenues	\$ 6,330	\$ 6,250	\$ 6,130		
Net operating income:					
Life insurance	\$ 173	\$ 151	\$ 180		
Long-term care insurance	129	101	99		
Fixed annuities	92	82	78		
Total net operating income	394	334	357		
Net investment gains (losses), net of taxes and other adjustments	(1)	(16)	(32)		
Expenses related to restructuring, net of taxes	(9)				
Gains (losses) on early extinguishment of debt, net of taxes		3	31		
Gains (losses) from life block transactions, net of taxes		(47)			
Income from continuing operations available to Genworth Financial, Inc. s common					
stockholders	\$ 384	\$ 274	\$ 356		
Total segment assets	\$ 77,261 \$ 79,214		\$ 75,547		

7

Life insurance

Our life insurance business markets and sells products that provide a personal financial safety net for individuals and their families. These products provide protection against financial hardship after the death of an insured. Some of these products also offer a savings element that can help accumulate funds to meet future financial needs. We continue to enhance our sales support services and product offerings. Our key objective is to assist producers selling to our primary target market of consumers with household incomes of between \$50,000 and \$250,000. Embedded in these services is a simplified fulfillment process which enables more efficient and timely placement for policies being sold.

Products

Our current life insurance offerings include universal life and term life. Our universal life insurance products are designed to provide permanent protection for the life of the insured. In addition, we also offer a linked-benefits product for customers who have traditionally self-funded long-term care risk or seek multiple benefits. Our linked-benefits product combines universal life insurance with long-term care insurance coverage in a single policy that provides cash value, death benefits and long-term care benefits.

On October 22, 2012, we announced changes to our life insurance portfolio designed to update and expand our product offerings, and further adjust pricing to reflect the current low interest rate market environment and recent regulatory changes. In late October 2012, we launched a new traditional term life insurance product, which replaced our term universal life insurance product. In addition, effective November 12, 2012, we modified our guaranteed universal life insurance portfolio by expanding and re-pricing certain product offerings. In the second quarter of 2013, we launched our first indexed universal life insurance product, Asset Builder IUL. This product was developed to provide the opportunity for greater policy value growth by linking the crediting strategy to an equity market index while protecting against negative market returns by flooring the crediting rate at 0% even if the index experiences a negative return. Monthly charges and fees will continue regardless of the crediting rate and will reduce policy value. In December 2013, we launched our second indexed universal life insurance product, Foundation Builder IUL, designed to offer affordable death benefit protection plus the opportunity to build cash value. We plan to continue to broaden our life insurance product mix and improve service delivery platforms. This may include further re-pricing of our life insurance products or introducing new universal life insurance offerings, which may continue to include optional long-term care insurance riders.

Our existing in-force blocks of term life insurance products provide coverage with guaranteed level premiums for a specified period of time and generally have little or no buildup of cash value. We also have in-force blocks of term universal life and whole life insurance; however, we no longer solicit sales of these products.

Underwriting and pricing

Underwriting and pricing are significant drivers of profitability in our life insurance business, and we have established underwriting and pricing practices. We have generally reinsured risks in excess of \$5 million per individual life policy. We set pricing assumptions for expected claims, lapses, investment returns, expenses and customer demographics based on our historical experience and other factors.

We target individuals primarily in standard or better risk categories, which include healthier individuals who generally have family histories that do not present increased mortality risk. We also have expertise in evaluating applicants with health problems and offer appropriately priced coverage based on pre-established underwriting criteria.

Distribution

We offer life insurance products through an extensive network of independent brokerage general agencies (BGAs) throughout the United States and through financial intermediaries and insurance marketing organizations. We believe there are opportunities to expand our sales in each of these and other distribution channels through additional product offerings, services and marketing strategies.

8

Competition

Competition in our life insurance business comes from many sources, including traditional insurance companies as well as non-traditional providers, such as banks and structured finance or private equity markets. The life insurance market is highly fragmented. Competitors have multiple access points to the market through BGAs, financial institutions, career sales agents, multi-line exclusive agents, e-retail and other life insurance distributors. We operate primarily in the BGA channel and have built additional capabilities in other channels. We believe our competitive advantage in the life insurance market comes from our long history serving this market and our reputation for service excellence.

Long-term care insurance

We established ourselves as a pioneer in long-term care insurance nearly 40 years ago and remain a leading provider in the industry. Our experience helps us plan for disciplined growth built on a foundation of risk management, product innovation, a diversified distribution strategy and claims processing expertise. We believe our hedging strategies and reinsurance reduce some of the risks associated with these products.

Products

Our individual and group long-term care insurance products provide defined levels of protection against the significant and escalating costs of long-term care services provided in the insured s home or in assisted living or nursing facilities. Insureds become eligible for covered benefits if they become incapable of performing two activities of daily living. In contrast to health insurance, long-term care insurance provides coverage for skilled and custodial care provided outside of a hospital or health-related facility. Long-term care insurance claims typically have an average duration of approximately three years.

In 2013, we introduced a product that includes gender distinct pricing for single applicants and blood and lab underwriting requirements for all applicants. As of December 31, 2013, this new product has been launched in 39 states and we have approvals in eight additional states of which we plan to have the majority launched in the first quarter of 2014. We suspended sales of our individual long-term care insurance product in California effective March 21, 2013 and then launched a new individual long-term care insurance product approved by California in the third quarter of 2013. In the fourth quarter of 2013, we began filing for regulatory approval of a new product, scheduled for release in 2014, subject to regulatory approvals. Effective June 1, 2013, we also no longer offer AARP-branded long-term care insurance products.

We also offer access to a Wellness Program designed to promote healthier lifestyle alternatives for our policyholders as part of certain of our individual long-term care insurance products.

Underwriting and pricing

We employ medical underwriting procedures to assess and quantify risks before we issue our individual long-term care insurance policies, similar to, but separate from, those we use in underwriting life insurance products. Our group long-term care insurance product utilizes various underwriting processes, including modified guaranteed underwriting for actively at work employees, simplified underwriting for spouses of actively at work employees and full medical underwriting for employees outside their enrollment window, retirees or others.

We have accumulated extensive pricing and claims experience, and believe we have the largest claims database in the industry. The overall profitability of our long-term care insurance business depends primarily on the accuracy of our pricing assumptions for claims experience, morbidity and mortality experience, persistency and investment yields. Our claims database provides us with substantial data that has helped us develop pricing methodologies for our newer policies. We tailor pricing based on segmented risk categories, including couples,

Table of Contents

gender, medical history and other factors. Profitability on older policies issued without the full benefit of this experience has been lower than initially assumed in pricing of those blocks. We continually monitor trends and developments and update assumptions that may affect the risk, pricing and profitability of our long-term care insurance products and adjust our new product pricing and other terms, as appropriate. We also work with a medical advisory board comprised of independent experts from the medical field that provides insights on emerging morbidity and medical trends, enabling us to be more proactive in our risk segmentation, pricing and product development strategies.

In July 2012, we introduced changes to our individual long-term care insurance product to improve profitability and reduce risk. Lifetime benefits coverage and limited pay options are no longer available, underwriting was further tightened, first-year commissions were lowered in certain channels and certain discounts were reduced or suspended effectively increasing average pricing by more than 20% on the products impacted.

In the third quarter of 2012, we initiated a round of long-term care insurance in-force premium rate increases with the goal of achieving an average premium increase in excess of 50% on the older generation policies and an average premium increase in excess of 25% on an earlier series of new generation policies. Subject to regulatory approval, this premium rate increase is expected to generate approximately \$250 million to \$300 million of additional annual premiums when fully implemented. We also expect our reserve levels, and thus our expected profitability, to be impacted by policyholder behavior in cases where policyholders elect to take reduced benefits or non-forfeiture options within their policy coverage. The goal of our rate actions is to mitigate losses on the older generation products and help offset higher than priced-for loss ratios due to unfavorable business mix and lower lapse rates than expected on certain newer generation products which remain profitable but with returns lower than in pricing assumptions. As of December 31, 2013, this round of rate actions had been approved in 41 states representing approximately \$195 million to \$200 million of the targeted premium increase when fully implemented in 2017.

In the third quarter of 2013, we began filing for regulatory approval for premium rate increases ranging between 6% and 13% on more than \$800 million in annualized in-force premiums on another series of new generation policies. As of December 31, 2013, we have received approvals in four states.

The approval process of an in-force rate increase and the amount of the rate increase approved varies by state. In certain states, the decision to approve or disapprove a rate increase can take several years. Upon approval, insureds are provided with written notice of the increase and increases are generally applied on the insured spolicy anniversary date. Therefore, the benefits of any rate increase are not fully realized until the implementation cycle is complete.

Distribution

We have a broad and diverse distribution network for our long-term care insurance products. We distribute our products through diversified sales channels consisting of appointed independent producers, financial intermediaries, dedicated sales specialists and affinity groups. We have made significant investments in our servicing and support for both independent and dedicated sales specialists and we believe our product features, distribution support and services are leading the industry.

Competition

Competition in the long-term care insurance industry is primarily from a limited segment of insurance companies. Our products compete by providing consumers with an array of long-term care coverage solutions, coupled with long-term care support services. We offer a diverse product portfolio with a wide range of price points and benefits designed to appeal to a broad spectrum of the population who are concerned about mitigating the costs of future long-term care needs. We believe our significant historical experience and risk disciplines provide us with a competitive advantage in the form of product features, benefits, support services and pricing.

10

Table of Contents

Over the past several years, the competitive landscape of the long-term care insurance market has changed significantly, with several competitors announcing their intent to exit the market and several others re-entering in either targeted state markets or nationwide. Since 2012, several competitors have announced changes to their individual long-term care insurance product benefits and pricing similar to our product changes previously discussed. Continued changes in the competitive landscape of the long-term care insurance market will continue to impact our sales levels.

Fixed annuities

We are focused on helping individuals create dependable income streams for life or for a specified period of time and helping them save and invest to achieve financial goals. We believe our product designs, investment strategy, hedging disciplines and use of reinsurance reduce some of the risks associated with these products.

Products

Single premium deferred annuities

We offer fixed single premium deferred annuities which require a single premium payment at time of issue and provide an accumulation period and an annuity payout period. The annuity payout period in these products may be defined as either a defined number of years, the annuitant s lifetime or the longer of a defined number of years or the annuitant s lifetime. During the accumulation period, we credit the account value of the annuity with interest earned at a crediting rate guaranteed for no less than one year at issue, but which may be guaranteed for up to seven years, and thereafter is subject to annual crediting rate resets at our discretion. The crediting rate is based upon many factors including prevailing market rates, spreads and targeted returns, subject to statutory and contractual minimums. The majority of our fixed single premium deferred annuity contractholders retain their contracts for five to ten years.

We also offer fixed indexed annuities as part of our product suite of single premium deferred annuities. Fixed indexed annuities provide an annual crediting rate that is based on the performance of a defined outside index rather than a rate that is declared by the insurance company. The outside index we use is the S&P 500[®]. There are currently four separate index crediting strategies, each of which credits interest based on how the index performs and the limit for that strategy. In addition, there are currently two fixed interest rate options.

Single premium immediate annuities

In exchange for a single premium, immediate annuities provide a fixed amount of income for either a defined number of years, the annuitant s lifetime or the longer of a defined number of years or the annuitant s lifetime.

Structured settlements

Structured settlement annuity contracts provide an alternative to a lump sum settlement, generally in a personal injury lawsuit or workers compensation claim, and typically are purchased by property and casualty insurance companies for the benefit of an injured claimant. The structured settlements provide scheduled payments over a fixed period or, in the case of a life-contingent structured settlement, for the life of the claimant with a guaranteed minimum period of payments. In 2006, we discontinued sales of our structured settlement annuities while continuing to service our retained and reinsured blocks of business.

Distribution

We distribute our fixed annuity products through BGAs, independent broker/dealers and select banks and national brokerage and financial firms.

11

Competition

We compete with a large number of life insurance companies in the fixed annuity marketplace. Overall sales of fixed annuities are linked to current interest rate yield curves, which affect the relative competitiveness of alternative products, such as certificates of deposit and money market funds. We have experienced fluctuations in sales levels for this product and we may experience fluctuations in the future based on changes in interest rates and other factors including our ability to achieve desired targeted returns.

Global Mortgage Insurance Division

International Mortgage Insurance

Through our International Mortgage Insurance segment, we are a leading provider of mortgage insurance in Canada and Australia and also participate in select European and other countries. We have a presence in 15 countries. We expanded our international operations beginning in the mid-1990s and, today, we believe we are the largest overall provider of private mortgage insurance outside of the United States.

Private mortgage insurance enables borrowers to buy homes with low-down-payment mortgages, which are usually defined as loans with a down payment of less than 20% of the home s value. Low-down-payment mortgages are also referred to as high loan-to-value mortgages. Mortgage insurance protects lenders against loss in the event of a borrower s default. It also generally aids financial institutions in managing their capital and risk profile in particular by reducing the capital required for low-down-payment mortgages. If a borrower defaults on mortgage payments, private mortgage insurance reduces and may eliminate losses to the insured institution. Private mortgage insurance may also facilitate the sale of mortgage loans in the secondary mortgage market.

The following table sets forth financial information regarding our International Mortgage Insurance segment as of or for the periods indicated. Additional selected financial information and operating performance measures regarding our International Mortgage Insurance segment as of or for these periods are included under Part II Item 7 Management s Discussion and Analysis of Financial Condition and Results of Operations International Mortgage Insurance.

	As of or for the years ended December 31,			
(Amounts in millions)		2012	2011	
Revenues:				
Canada	\$ 760	\$ 786	\$ 823	
Australia	555	567	612	
Other Countries	46	55	72	
Total revenues	\$ 1,361	\$ 1,408	\$ 1,507	
Net operating income:	. ,	,	,	
Canada	\$ 170	\$ 234	\$ 159	
Australia	228	142	196	
Other Countries	(37)	(34)	(27)	
Outer Countries	(37)	(31)	(21)	
Total net operating income	361	342	328	
Net investment gains (losses), net of taxes and other adjustments	12	7	25	
Expenses related to restructuring, net of taxes	(1)			
Income from continuing operations available to Genworth Financial, Inc. s common stockholders	372	349	353	
Add: net income attributable to noncontrolling interests	154	200	139	
Net income	\$ 526	\$ 549	\$ 492	
Total segment assets	\$ 9,194	\$ 10,063	\$ 9,643	

Table of Contents

The mortgage loan markets in Canada and Australia are well developed, and mortgage insurance plays an important role in each of these markets. However, these markets vary significantly and are influenced by different economic, public policy, regulatory, distributor, credit, demographic and cultural conditions.

We believe the following factors have contributed to mortgage insurance demand in these countries:

a desire by lenders to offer low-down-payment mortgage loans;

the recognition of the higher default risk inherent in low-down-payment lending and the need for specialized underwriting expertise to conduct this business prudently;

government housing policies that support a high level of homeownership;

government policies that support the use of securitization and secondary market mortgage sales, in which third-party credit enhancement is often used to facilitate funding and liquidity for mortgage lending; and

bank regulatory capital policies that provide incentives to Canadian lenders and certain Australian lenders to transfer some or all of the default risk on low-down-payment mortgages to third parties, such as mortgage insurers.

Based upon our experience in these mature markets, we believe a favorable regulatory framework is important to the development of high loan-to-value lending and the use of products such as mortgage insurance to protect against default risk or to obtain capital relief. As a result, we have advocated government and policymaking agencies throughout our markets to adopt legislative and regulatory policies supporting increased homeownership and the use of private mortgage insurance. We have significant expertise in mature markets, and we leverage this experience in selected developing markets to encourage regulatory authorities to implement incentives to use private mortgage insurance as an important element of their housing finance systems.

We believe the revisions to a set of regulatory rules and procedures governing global bank capital standards that were introduced by the Basel Committee of the Bank for International Settlements, recently revised to strengthen regulatory capital requirements for banks and now referred to as Basel III, may impact the use of mortgage insurance as a risk and capital management tool in international markets. While Basel III was issued in December 2010, its adoption by individual countries internationally and in the United States has not concluded. Changes in national implementation could occur which might aid or detract from future demand for mortgage insurance.

Mortgage insurance in our International Mortgage Insurance segment is predominantly single premium and provides 100% coverage in the two largest markets, Canada and Australia. With single premium policies, the premium is usually included as part of the aggregate loan amount and paid to us as the mortgage insurer. We record the proceeds to unearned premium reserves, invest those proceeds and recognize the premiums over time in accordance with the expected pattern of risk emergence.

Canada

We entered the Canadian mortgage insurance market in 1995 and operate in every province and territory. We are currently the leading private mortgage insurer in the Canadian market. The five largest mortgage originators in Canada provide the majority of the financing for residential mortgage financing in that country. Mortgages provided by these five lenders in Canada accounted for the majority of our flow new insurance written in 2013.

In July 2009, Genworth MI Canada Inc. (Genworth Canada), our indirect subsidiary, completed the initial public offering (the Offering) of its common shares. Following completion of the Offering, we beneficially owned 57.5% of the common shares of Genworth Canada. Over the past four years, Genworth Canada has completed several share repurchases in which Genworth has participated proportionately to maintain its ownership. We currently hold approximately 57.4% of the outstanding common shares of Genworth Canada on a consolidated basis, with Brookfield

Table of Contents

Life Assurance Company Limited (Brookfield) holding 40.6% and our U.S. mortgage insurance business holding 16.8%. In addition, Brookfield has the right, exercisable at its discretion, to purchase for cash the common shares of Genworth Canada held by our U.S. mortgage insurance companies at the then-current market price. Brookfield also has a right of first refusal with respect to the transfer of these common shares of Genworth Canada by the U.S. mortgage insurance companies. See note 24 in our consolidated financial statements under Part II Item 8 Financial Statements and Supplementary Data for additional information.

Products

Our main products are primary flow insurance and portfolio credit enhancement insurance. Regulations in Canada require the use of mortgage insurance for all mortgage loans extended by federally incorporated banks, trust companies and insurers, where the loan-to-value ratio exceeds 80%. Most mortgage lenders in Canada offer a portability feature, which allows borrowers to transfer their original mortgage loan to a new property, subject to certain criteria. Our flow insurance policies contain a portability feature which allows borrowers to also transfer the mortgage default insurance associated with the mortgage loan.

We also provide portfolio credit enhancement insurance to lenders that have originated loans with loan-to-value ratios of less than or equal to 80%. These policies provide lenders with immediate capital relief from applicable bank regulatory capital requirements and facilitate the securitization of mortgages in the Canadian market.

In both primary flow insurance and portfolio policies, our mortgage insurance in Canada provides insurance coverage for the entire unpaid loan balance, including interest, selling costs and expenses. In the 2013 federal budget, the Canadian government proposed to gradually limit the insurance of low loan-to-value mortgages to only those mortgages that will be used in government backed securitization programs. We are in dialogue with the Canadian government as it designs the structure to implement the proposed changes. The final impact of these proposed changes on our business cannot be assessed at this time.

Government guarantee

We had an agreement with the Canadian government (the Government Guarantee Agreement) under which it guaranteed the benefits payable under a mortgage insurance policy, less 10% of the original principal amount of an insured loan, in the event that we fail to make claim payments with respect to that loan because of insolvency. We paid the Canadian government a risk premium for this guarantee and made other payments to the government guarantee fund, a reserve fund in respect of the government s obligation. Because banks are not required to maintain regulatory capital on an asset backed by a sovereign guarantee, our 90% sovereign guarantee permits lenders purchasing our mortgage insurance to reduce their regulatory capital charges for credit risks on mortgages by 90%. Our primary government-sponsored competitor receives a 100% sovereign guarantee.

The Canadian government passed the Protection of Residential Mortgage or Hypothecary Insurance Act (Canada) (PRMHIA) in 2011 and PRMHIA came into force on January 1, 2013. The purpose of PRMHIA was to formalize existing mortgage insurance arrangements with private mortgage insurers and terminate the Government Guarantee Agreement, including the elimination of the Canadian government guarantee fund. The amount held in the Canadian government guarantee fund reverted back to us on January 1, 2013. See Part II Item 7 Management s Discussion and Analysis of Financial Condition and Results of Operations International Mortgage Insurance and note 19 in our consolidated financial statements under Part II Item 8 Financial Statements and Supplementary Data for additional information regarding the elimination of the Canadian government guarantee fund. As a result of the elimination of the guarantee fund, we are required to hold higher regulatory capital under PRMHIA and the Insurance Companies Act of Canada. However, the increase in required capital was predominantly offset by the increase in available capital that results from the guarantee fund assets that reverted back to us.

Under PRMHIA, all new mortgages that we insure and all mortgages that were previously insured and covered by the Government Guarantee Agreement will continue to be covered by the same 90% level of government guarantee

14

under PRMHIA. The maximum outstanding insured exposure for private insured mortgages was increased from CAD\$250.0 billion to CAD\$300.0 billion and the risk fee is equal to 2.25% of gross premiums written for private mortgage insurers. Under PRMHIA, our direct insurance activities continue to be restricted to insuring mortgages that meet the government mortgage insurance eligibility. Our reinsurance business is not subject to PRMHIA restrictions.

Over the past several years, the Canadian government also implemented a series of revisions to the rules for government guaranteed mortgages aimed at strengthening Canada s housing finance system and ensuring the long-term stability of the Canadian housing market. Under PRMHIA, the regulations establish the following criteria a mortgage has to meet in order to be insured:

a maximum mortgage amortization of 25 years

insurance of refinanced mortgage limited to loans with a loan-to-value of 80% or less

capping the maximum gross debt service ratios at 39% and total debt service ratios at 44%

capping home purchase price to less than \$1 million

setting a minimum credit score of 600 We have incorporated these adjustments into our underwriting guidelines.

Competition

Our primary mortgage insurance competitor in Canada is the Canada Mortgage and Housing Corporation (CMHC) which is owned by the Canadian government, although we have one other private competitor in the Canadian market. CMHC s mortgage insurance provides lenders with 100% capital relief from bank regulatory requirements. We compete with CMHC primarily based upon our reputation for high quality customer service, quick decision making on insurance applications, strong underwriting expertise, and provision of support services. As a result of the turmoil in the financial markets and tightened underwriting guidelines in 2009, there had been an increased preference by lenders for CMHC insurance, which carries a lower capital charge and a 100% government guarantee, as compared to loans covered by our policy which benefits from a 90% government guarantee. However, since 2009, this increased preference for CMHC insurance has moderated as financial markets stabilized.

Australia

We entered the Australian mortgage insurance market in 1997 and subsequently entered the New Zealand mortgage insurance market. In 2013, we were a leading provider of mortgage insurance in Australia based upon flow new insurance written. We maintain strong relationships within the major bank and regional bank channels, as well as building societies, credit unions and non-bank mortgage originators called mortgage managers. The four largest mortgage originators in Australia provide the majority of the financing for residential mortgage financing in that country. Approximately 60% of our total new flow insurance written in our Australian mortgage insurance business continues to be attributable to three of our largest customers, with a significant concentration attributable to our largest lending customer. We continue to serve multiple mortgage originators and target other expanded distribution relationships.

During 2011, we ceased writing new business in New Zealand, although we have committed to provide for a limited amount of time flow insurance on top-up loans, which allow a borrower to extend the credit limit on an existing loan. Our decision was made after consideration of the potential size of the high loan-to-value market and mortgage insurance value proposition. New Zealand represented approximately 2% of our insurance in-force for our mortgage insurance business in Australia as of December 31, 2013.

We previously announced a plan to pursue a sale of up to 40% of our Australian mortgage insurance business subject to market conditions, valuation considerations including business performance in Australia, and

regulatory approvals. Executing the planned sale, including through an initial public offering (IPO), remains a key priority in reducing our exposure to mortgage insurance risk, rebalancing the capital among our three main mortgage insurance platforms and generating capital. In Australia, there is concentration among a small group of banks that write most of the mortgages. These banks continue to evaluate the utilization of mortgage insurance in connection with the implementation of the bank capital standards in Australia introduced by the Basel Committee, and this could impact both the size of the private mortgage insurance market in Australia and our market share. The response of banks to the new capital standards will develop over time and this response could impact our Australian mortgage insurance business. The execution of the Australian IPO is a strategic priority for 2014, but execution is subject to market conditions, valuation considerations, including business performance, and regulatory considerations.

Products

In Australia, our main products are primary flow mortgage insurance, also known as lenders mortgage insurance (LMI), and portfolio credit enhancement policies. Our principal product is LMI which is similar to single premium primary flow insurance we offer in Canada with 100% coverage. Unlike in Canada, LMI policies are not portable in Australia. Lenders remit the single premium to us as the mortgage insurer following settlement of the loan and, generally, either collect the equivalent amount from the borrower at the time the loan proceeds are advanced or capitalize it in the loan.

Banks, building societies and credit unions generally acquire LMI only for residential mortgage loans with loan-to-value ratios above 80%. The Australian Prudential Regulation Authority (APRA) regulations for authorized deposit-taking institutions (ADIs) using the standard Basel II approach provide reduced capital requirements for high loan-to-value residential mortgages if they have been insured by a mortgage insurance company regulated by APRA. The capital levels for Australian internal ratings-based ADIs are determined by their APRA-approved internal ratings-based models, which may or may not allocate capital credit for LMI. We believe that APRA and the internal ratings-based ADIs have not yet finalized internal models for residential mortgage risk, so we do not believe that the internal ratings-based ADIs currently benefit from a reduction in their capital requirements for mortgages covered by mortgage insurance. APRA s insurance authorization conditions require Australian mortgage insurance companies, including ours, to be monoline insurers, which are insurance companies that offer just one type of insurance product.

We also provide portfolio credit enhancement policies mainly to APRA-regulated lenders who intend to securitize Australian residential loans they have originated. Portfolio mortgage insurance serves as an important source of credit enhancement for the Australian securitization market, and our portfolio credit enhancement coverage is generally purchased for low loan-to-value, seasoned loans.

Competition

The Australian flow mortgage insurance market is primarily served by us and one other private mortgage insurance company, as well as various lender-affiliated captive mortgage insurance companies. In addition, some lenders may self-insure certain high loan-to-value mortgage risks. We compete primarily based upon our reputation for high quality customer service, quick decision making on insurance applications, strong underwriting expertise and flexibility in terms of product development and provision of support services.

Other Countries

We began our European operations in the United Kingdom, which is Europe s largest market for mortgage loan originations, and over time have expanded our presence to additional countries. We are a large private mortgage insurance provider in Europe and have a leading market presence in select markets, based upon flow new insurance written. Since 2009, we have reduced our risk in-force in Europe, driven primarily by reductions in Spain and Ireland as a result of our loss mitigation activities, inclusive of normal course settlements. Currently,

16

we write new business in the United Kingdom, Italy, Germany and Finland. We are no longer writing new business in Spain and Ireland, which represented approximately 1% of our insurance in-force in our international mortgage insurance business and 22% of our insurance in-force in Other Countries as of December 31, 2013. Additionally, we have a presence in the private mortgage insurance market in Mexico, maintain a license in Korea with a small portfolio currently in runoff and continue to selectively assess other markets as well.

During the second quarter of 2012, we became a minority shareholder of a newly-formed joint venture partnership in India. The joint venture will offer mortgage guarantees against borrower defaults on housing loans from mortgage lenders in India. The financial impact of this joint venture was minimal during 2012 and 2013.

Products

Our mortgage insurance products in Europe consist principally of primary flow insurance with single premium payments. Our primary flow insurance generally provides first-loss coverage in the event of default on a portion (typically 10% to 20%) of the balance of an individual mortgage loan and our flow insurance policies are not portable. We also offer portfolio credit enhancement to facilitate the securitization of mortgage loans.

Competition

Our competition in Europe includes both public and private entities, including traditional insurance companies, as well as providers of alternative credit enhancement products and public mortgage guarantee facilities. Competition from alternative credit enhancement products include personal guarantees on high loan-to-value loans, second mortgages and bank guarantees, captive insurance companies organized by lenders, and alternative forms of risk transfer including capital markets solutions. We believe that our global expertise and coverage flexibility differentiate us from competitors and alternative products.

Underwriting

Loan applications for all flow loans we insure are reviewed to evaluate each individual borrower's credit strength and history, the characteristics of the loan and the value of the underlying property. The credit strength of a borrower is evaluated by reviewing his or her credit history and credit score. Unlike in the United States where Fair Isaac Company (FICO) credit scores are broadly used, credit scores are not available in all countries. In countries, such as Canada, where scores are available, they are included in the underwriting guidelines used to evaluate the loan. Internal mortgage scoring models are also used in the underwriting processes of Canada and Australia. In addition, risk rules models, such as Blaze Advisor®, are used in Australia and Mexico to enhance the underwriter's ability to evaluate the loan risk and make consistent underwriting decisions. Additional tools used by our international businesses include automated valuation models to evaluate property risk and fraud application prevention and management tools such as *ModelMax®* and *Interceptor* in Australia and *Citadel*TM in Canada.

Loan applications for flow mortgage insurance are reviewed by our employees or by employees of qualified mortgage lender customers who underwrite loan applications for mortgage insurance under a delegated underwriting program. This delegated underwriting program permits approved lenders to commit us to insure loans using underwriting guidelines we have previously approved. Each of our mortgage insurance platforms has established an audit plan to review delegated underwritten loans to ensure compliance with the approved underwriting guidelines, operational procedures and master policy requirements. Samples (statistically valid and/or stratified) of performing loans are requested and reviewed by our audit teams. Once an audit review has been completed, findings are summarized and evaluated against targets. If non-compliance issues are detected, we work with the lender to develop appropriate corrective actions which may include rescinding coverage on non-compliant loans or discontinuing delegated underwriting.

When underwriting bulk insurance transactions, we evaluate characteristics of the loans in the portfolio and examine loan files on a sample basis. Loans that do not meet the approved bulk parameters are removed from the

17

Table of Contents

transaction. Each bulk transaction is assigned an overall claim rate based on a weighted-average of the expected claim rates for each stratified group of loans with similar characteristics that comprises the transaction.

Since 2009, we have taken additional actions to reduce our new business risk profile, which included: tightening underwriting guidelines, product restrictions, reducing new business in geographic areas we believe are more economically sensitive, and terminating commercial relationships as a result of weaker business performance. We have also increased prices in certain markets based on periodic reviews of product performance. We believe these underwriting and pricing actions have improved our performance on new books of business.

Loss mitigation

Each of our international mortgage insurance platforms works closely with lenders to identify and monitor delinquent borrowers. When a delinquency cannot be cured through basic collections, we will work with the lender and, if permitted, with the borrower to identify an optimal loan workout solution. If it is determined that the borrower has the capacity to make a modified mortgage payment, we will work with the lender to implement the most appropriate payment plan to address the borrower s hardship situation. If the borrower does not have the capacity to make payments on a modified loan, we work with the lender and borrower to sell the property at the best price to minimize the severity of our claim and provide the borrower with a reasonable resolution. In Canada, we continue to execute a strategy to accelerate and facilitate the conveyance of real estate properties to us in selected circumstances. This strategy allows for better control of the remediation and marketing processes, reduction in carrying costs during the sale process and potential realization of a higher sales price with the cumulative impact being lower losses.

After a delinquency is reported to us, or after a claim is received, we review, and where appropriate conduct further investigations, to determine if there has been an event of underwriting non-compliance, non-disclosure of relevant information or any misrepresentation of information provided during the underwriting process. Our master policies provide that we may rescind coverage if there has been any failure to comply with agreed underwriting criteria or in the event of fraud or misrepresentation involving the lender or an agent of the lender. If such issues are identified, the claim or delinquent loan file is reviewed to determine the appropriate action, including potentially reducing the claim amount to be paid or rescinding the coverage. Generally, the issues we have initially identified are reviewed with the lender and the lender has an opportunity to provide further information or documentation to resolve the issue.

We may also review a group or portfolio of insured loans if we believe there may be systemic misrepresentations or non-compliance issues. If such issues are detected, we generally will work with the lender to develop an agreed settlement in respect of the group of loans so identified or, if such discussions fail to result in an agreed settlement, the lender may institute arbitration or other legal proceedings with respect to the loans for which we have rescinded or reduced coverage that are subject to the dispute. We have expanded these reviews to include collections activities in Mexico and Europe to determine compliance with our master policies. Where non-compliance is detected, we have negotiated settlements or have adjusted the claim for the impact of the servicing breach.

Distribution

We maintain dedicated sales forces that market our mortgage insurance products internationally to lenders. As in the U.S. market, our sales forces market to financial institutions and mortgage originators, who in turn offer mortgage insurance products to borrowers.

U.S. Mortgage Insurance

Through our U.S. Mortgage Insurance segment, we provide private mortgage insurance. Private mortgage insurance enables borrowers to buy homes with low-down-payment mortgages, which are usually defined as

18

loans with a down payment of less than 20% of the home s value. Low-down-payment mortgages are sometimes also referred to as high loan-to-value mortgages. Mortgage insurance protects lenders against loss in the event of a borrower s default. It also generally aids financial institutions in managing their capital efficiently by reducing the capital required for low-down-payment mortgages. If a borrower defaults on mortgage payments, private mortgage insurance reduces and may eliminate losses to the insured institution. Private mortgage insurance may also facilitate the sale of mortgage loans in the secondary mortgage market because of the credit enhancement it provides.

We have been providing mortgage insurance products and services in the United States since 1981 and operate in all 50 states and the District of Columbia. Our principal mortgage insurance customers are originators of residential mortgage loans who typically determine which mortgage insurer or insurers they will use for the placement of mortgage insurance written on loans they originate.

The U.S. private mortgage insurance industry is affected in part by the requirements and practices of the Federal National Mortgage Association (Fannie Mae) and the Federal Home Loan Mortgage Corporation (Freddie Mac). Fannie Mae and Freddie Mac are government-sponsored enterprises and we refer to them collectively as the GSEs. The GSEs purchase and provide guarantees on residential mortgages as part of their governmental mandate to provide liquidity through the secondary mortgage market. The GSEs purchased approximately 61%, 69% and 63% for the years ended December 31, 2013, 2012 and 2011, respectively, of all the mortgage loans originated in the United States, according to statistics published by *Inside Mortgage Finance*. The GSEs may purchase mortgages with unpaid principal amounts up to a specified maximum, known as the conforming loan limit, which is currently \$417,000 (up to \$625,000 in certain high-cost geographical areas of the country) and subject to annual adjustment.

Each GSE s Congressional charter generally prohibits it from purchasing a mortgage where the loan-to-value ratio exceeds 80% of home value unless the portion of the unpaid principal balance of the mortgage in excess of 80% of the value of the property securing the mortgage is protected against default by lender recourse, participation or by a qualified insurer. As a result, high loan-to-value mortgages purchased by Fannie Mae or Freddie Mac generally are insured with private mortgage insurance. Fannie Mae and Freddie Mac purchased the majority of the flow loans we insured as of December 31, 2013. In furtherance of their respective charter requirements, each GSE has adopted eligibility criteria to establish when a mortgage insurer is qualified to issue coverage that will be acceptable to the GSEs for purchase or guarantee of high loan-to-value mortgages (the MI Eligibility Standards). Each GSE is currently considering changes to their respective MI Eligibility Standards and we expect these changes to include establishment of asset- and capital-related requirements, although we cannot predict the amount or the effective date of such changes.

We have taken steps to improve the financial condition of our U.S. mortgage insurance business throughout 2013. In April 2013, we completed our Capital Plan that provided additional capital support and other benefits to our U.S. mortgage insurance business. The Capital Plan included a cash contribution of \$100 million, the transfer of ownership of our European mortgage insurance subsidiaries to Genworth Mortgage Insurance Corporation (GEMICO), our primary U.S. mortgage insurance subsidiary, and our holding company reorganization. In addition, in December 2013, Genworth Holdings issued \$400 million of senior notes in anticipation of increased capital requirements expected to be imposed by the GSEs in connection with their revised MI Eligibility Standards. As of December 31, 2013, Genworth Financial contributed \$100 million of the proceeds to GEMICO with an additional \$300 million contributed to a U.S. mortgage holding company. The \$100 million contribution in December 2013 to GEMICO, coupled with other performance-related actions, lowered GEMICO s risk-to-capital ratio to approximately 19.3:1 as of December 31, 2013. We expect the \$300 million contributed into our U.S. mortgage holding company will be further contributed to GEMICO, to the extent needed, for the benefit of its capital position after the changes to the asset and capital requirements in the revised GSE MI Eligibility Standards are finalized. In connection with this additional \$300 million contribution to GEMICO, we will also evaluate the overall performance of our U.S. mortgage insurance business and conditions existing in the U.S. mortgage insurance industry at the time we decide to make the contribution. If the \$300 million had been contributed to

19

GEMICO, its risk-to-capital ratio as of December 31, 2013 would have been lower by approximately four points. In addition to the available funds held at the U.S. mortgage holding company, we have various alternatives available to us to manage GEMICO s future capital position, including organic earnings growth; utilization of a portion of available deferred tax assets; possible reinsurance transactions; use of proceeds from the planned Australian IPO; issuance of convertible or exchangeable securities at the Genworth Financial and/or the Genworth Holdings levels; and other options that may be available. While there is no assurance that our U.S. mortgage insurance subsidiaries would meet any revised GSE capital-related requirements by their effective date, we currently believe that we could implement one or more of these alternatives so that we would continue to be an eligible provider of mortgage insurance after any new GSE capital-related requirements would be in effect.

The following table sets forth selected financial information regarding our U.S. Mortgage Insurance segment as of or for the periods indicated. Additional selected financial information and operating performance measures regarding our U.S. Mortgage Insurance segment as of or for these periods are included under Part II Item 7 Management s Discussion and Analysis of Financial Condition and Results of Operations U.S. Mortgage Insurance.

	As of or for the years ended December 31,			
(Amounts in millions)	2013	2011		
Total revenues	\$ 61	6 \$ 676	\$ 702	
Net operating income (loss) Net investment gains (losses), net of taxes and other adjustments Income (loss) from continuing operations available to Genworth Financial, Inc. s common stockholders	\$ 3	24	\$ (524) 30 \$ (494)	
Total segment assets	\$ 2,36	1 \$ 2,357	\$ 2,966	

Products and services

The majority of our U.S. mortgage insurance policies provide default loss protection on a portion (typically 10% to 40%) of the balance of an individual mortgage loan. Our primary mortgage insurance policies are predominantly flow insurance policies, which cover individual loans at the time the loan is originated. We also enter into bulk insurance transactions with lenders and investors in selected instances, under which we insure a portfolio of loans at or after origination for a negotiated price and terms.

In addition to flow and bulk primary mortgage insurance, we have in prior years written mortgage insurance on a pool basis. Under pool insurance, the mortgage insurer provides coverage on a group of specified loans, typically for 100% of all losses on every loan in the portfolio, subject to an agreed aggregate loss limit contemporaneously with loan origination.

Flow insurance

Flow insurance is primary mortgage insurance placed on an individual loan pursuant to the terms and conditions of a master policy. Our primary mortgage insurance covers default risk on first mortgage loans generally secured by one- to four-unit residential properties and can be used to protect mortgage lenders and investors from default on any type of residential mortgage loan instrument that we have approved. Our insurance covers a specified coverage percentage of a claim amount consisting of unpaid loan principal, delinquent interest and certain expenses associated with the default and subsequent foreclosure. As the insurer, we are generally required to pay the coverage percentage of a claim amount specified in the primary master policy, but we also have the option to pay the lender an amount equal to the unpaid loan principal, delinquent interest and certain expenses incurred with the default and foreclosure, and acquire title to the property. In addition, the claim

amount may be reduced or eliminated if the loss on the defaulted loan is reduced as a result of the lender s disposition of the property. The lender selects the coverage percentage at the time the loan is originated, often to comply with investor requirements to reduce the loss exposure on loans purchased by the investor. Our master policies require that loans be underwritten to approved guidelines and provide for cancellation of coverage and return of premium for material breach of obligations. Our master policies generally do not extend to or cover material breach of obligations and misrepresentations known to the insured or specified agents. From time to time, based on various factors, we request loan files to verify compliance with our master policies and required procedures. Where our review and any related investigation establish material non-compliance or misrepresentation or there is a failure to deliver complete loan files as required, we rescind coverage with a return of all premiums paid.

We also perform fee-based contract underwriting services for mortgage lenders. The provision of underwriting services by mortgage insurers eliminates the duplicative lender and mortgage insurer underwriting activities and speeds the approval process. Under the terms of our contract underwriting agreements, we agree to indemnify the lender against losses incurred in the event we make material errors in determining whether loans processed by our contract underwriters meet specified underwriting or purchase criteria, subject to contractual limitations on liability.

In prior years, our U.S. mortgage insurance business entered into a number of reinsurance agreements in which we share portions of our flow mortgage insurance risk written on loans originated or purchased by lenders with captive reinsurers affiliated with these lenders. In return, we cede a predetermined portion of our gross premiums on insurance written to the captive reinsurers. Substantially all of our captive mortgage reinsurance arrangements are structured on an excess of loss basis. In April 2013, we agreed under the terms and conditions of a consent order with the Consumer Finance Protection Bureau (CFPB) not to enter into any new captive reinsurance transactions for a period of 10 years without the prior consent of the CFPB. As of December 31, 2013, our U.S. mortgage insurance risk in-force reinsured to all captive reinsurers was \$216 million, and the total capital held in trust for our benefit by all captive reinsurers was \$286 million. These captive reinsurers are not rated, and their claims-paying obligations to us are secured by an amount of capital held in trust as determined by the underlying treaties. As of December 31, 2013 and 2012, we ceded U.S. mortgage insurance loss reserves of \$44 million and \$80 million, respectively, under these captive reinsurance arrangements. We have exhausted certain captive reinsurance tiers for our 2005 through 2008 book years based on loss development trends. Once the captive reinsurance or trust assets are exhausted, we are responsible for any additional losses incurred. All of our excess of loss captive reinsurance arrangements are in runoff with no new insured books of business being added going forward; however, while this level of benefit is declining, we do continue to benefit from captive reinsurance on our 2005 through 2008 books of business. New insurance written through the bulk channel generally is not subject to these arrangements.

The following table sets forth selected financial information regarding our captive reinsurance arrangements as of or for the periods indicated:

	As of or for the years ended				
	December 31,				
	2013	2012	2011		
Flow risk in-force subject to captive reinsurance arrangements, as a percentage of flow risk in-force	9%	14%	34%		
Primary risk in-force subject to captive reinsurance arrangements, as a percentage of total primary risk					
in-force	9%	14%	33%		
Gross written premiums ceded pursuant to captive reinsurance arrangements, as a percentage of total					
gross written premiums	4%	9%	15%		
Primary new risk written subject to captive reinsurance arrangements, as a percentage of total primary					
new risk written	1%	2%	2%		

21

Bulk insurance

Under primary bulk insurance, we insure a portfolio of loans in a single, bulk transaction. Generally, in our bulk insurance, the individual loans in the portfolio are insured to specified levels of coverage and there may be deductible provisions and aggregate loss limits applicable to all of the insured loans. In addition, loans that we insure in bulk transactions with loan-to-value ratios above 80% typically are also covered by flow mortgage insurance, written either by us or another private mortgage insurer, which helps mitigate our exposure under the bulk transactions. We base the premium on our bulk insurance upon our evaluation of the overall risk of the insured loans included in a transaction and we negotiate the premium directly with the securitizer or other owner of the loans. Premiums for bulk transactions generally are paid monthly by lenders, investors or a securitization vehicle in connection with a securitization transaction or the sale of a loan portfolio.

Pool insurance

Pool insurance generally covers the loss on a defaulted mortgage loan that either exceeds the claim payment under the primary coverage (if primary insurance is required on that loan) or the total loss (if that loan does not require primary insurance), in each case up to a stated aggregate loss limit on the pool. We do not currently write pool insurance.

Underwriting and pricing

Loan applications for all flow loans we insure are reviewed to evaluate each individual borrower s credit strength and history, the characteristics of the loan and the value of the underlying property.

Fair Isaac Company developed the FICO credit scoring model to calculate a score based upon a borrower s credit history. We use the FICO credit score as one indicator of a borrower s credit quality. Typically, a borrower with a higher credit score has a lower likelihood of defaulting on a loan. FICO credit scores range up to 850, with a score of 620 or more generally viewed as a prime loan and a score below 620 generally viewed as a sub-prime loan. A minus loans generally are loans where the borrowers have FICO credit scores between 575 and 660, and where the borrower has a blemished credit history. As of December 31, 2013, on a risk in-force basis and at the time of loan closing, approximately 96% of our primary insurance loans were prime in credit quality with FICO credit scores of at least 620, approximately 3% had FICO credit scores between 575 and 619, and approximately 1% had FICO credit scores of 574 or less. Loan applications for flow mortgage insurance are either directly reviewed by us (or our contract underwriters), or as noted below, by lenders under delegated authority and either course may utilize automated underwriting systems. The majority of our mortgage lender customers underwrite loan applications for mortgage insurance under a delegated underwriting program, in which we permit approved lenders to commit us to insure loans using underwriting guidelines we have previously approved. When underwriting bulk insurance transactions, we evaluate credit scores and loan characteristics of the loans in the portfolio and examine loan files on a sample basis.

We previously offered mortgage insurance for Alt-A loans, which were originated under programs in which there was a reduced level of verification or disclosure of the borrower s income or assets and a higher historical and expected default rate at origination than standard documentation loans; Interest Only loans which allowed the borrower flexibility to pay interest only, or to pay interest and as much principal as desired, during an initial period of time; and payment option adjustable rate mortgages, which typically provided four payment options that a borrower could select for the first five years of a loan. Since 2007, we have made a number of adjustments to our underwriting and pricing guidelines intended to improve the risk and profitability profiles of new business written and the related effect on capital. These measures included exiting certain products and types of coverages, changing prices, product levels and underwriting guidelines, imposing geographical and third-party loan origination guidelines, refining delegated underwriting guidelines, developing specific underwriting guidelines on lower-credit and higher loan-to-value risks and adjusting restrictions on FICO and debt-to-income ratios. Sequentially, in September and October 2013, we announced reduced pricing and expanded underwriting

22

Table of Contents

guidelines that we believe are generally competitive with prevailing industry prices and guideline standards. We continue to monitor current housing conditions and the performance of our books of business to determine if we need to make further changes in our underwriting guidelines and practices.

Loss mitigation

We request loan files to verify compliance with our master policies. Our master policy gives us the right to obtain a copy of the complete loan file for any insured loan. If no file is produced in response to our request, the master policy provides that coverage may be canceled. If a file is delivered but lacks certain documents that are critical to demonstrating compliance with applicable underwriting standards (discussed below) or to our ability to investigate the loan for misrepresentation, we issue a follow-up request and give the servicer an additional period of time (approximately 30 additional days) to produce the missing documents. If these documents are not received after the additional time period, the master policy provides that coverage may be canceled.

Where underwriting is delegated to counterparties under specified criteria, our master policy requires that an insured loan be underwritten in strict accordance with applicable guidelines. Where our file review finds material non-compliance with the guidelines, the master policy provides that coverage may be canceled. The master policy also excludes coverage for fraud and misrepresentation, among other matters. Where our investigation establishes non-compliance or fraud or misrepresentation involving an agent of the lender, we invoke our rights by issuing a letter rescinding coverage on the loan.

Following an action to rescind coverage on insured loan certificates, we permit reconsideration of our decision to rescind such coverage through an appeals process. If an insured counterparty appeals our decision to rescind coverage on given loan certificates and we concur that new or additional information is sufficient for us to reinstate coverage, we take the necessary steps to reinstate uninterrupted insurance coverage and reactivate the loan certificate. If the parties are unable to resolve the dispute within the stated appeal period provided by us and such additional time as the parties may agree to, lenders may choose to pursue arbitration or litigation under the master policies and challenge the results. If arbitrated, ultimate resolution of the dispute would be pursuant to a panel s binding arbitration award. Challenges to rescissions may be made several years after we have rescinded coverage on an insured loan certificate. As part of our loss mitigation efforts, we routinely investigate insured loans and evaluate the related servicing to ensure compliance with applicable requirements under our master policy. As a result, from time to time, we curtail the amount of the claim payable based upon this evaluation.

Estimated savings related to rescissions are the reduction in carried loss reserves, net of premium refunds and reinstatement of prior rescissions. Estimated savings related to loan modifications and other cure-related loss mitigation actions represent the reduction in carried loss reserves. Estimated savings related to claims mitigation activities represent amounts deducted or curtailed from claims due to acts or omissions by the insured or the servicer with respect to the servicing of an insured loan that is not in compliance with obligations under our master policy. For non-cure-related actions, including pre-sales, the estimated savings represent the difference between the full claim obligation and the actual amount paid. If a loan certificate that was previously rescinded is reinstated and the underlying loan certificate remains delinquent, we record an accrual for any liabilities that were relieved in connection with our decision to rescind coverage on the loan certificate. Loans subject to our loss mitigation actions, the results of which have been included in our reported estimated loss mitigation savings, are subject to re-default and may result in a potential claim in future periods.

Distribution

We distribute our mortgage insurance products through our dedicated sales force throughout the United States. This sales force primarily markets to financial institutions and mortgage originators, which impose a requirement for mortgage insurance as part of the borrower's financing. In addition to our field sales force, we also distribute our products through a telephone sales force serving our smaller lenders, as well as through our Action Center which provides live phone and web chat-based support for all customer segments.

23

Competition

In 2013, our principal sources of competition comprised U.S. and state government agencies and other private mortgage insurers. Historically, we have also competed with mortgage lenders and other investors, the GSEs, the Federal Home Loan Banks (FHLBs), structured transactions in the capital markets and with other financial instruments designed to mitigate credit risk.

U.S. and state government agencies. We and other private mortgage insurers compete for flow business directly with U.S. federal and state governmental and quasi-governmental agencies, principally the Federal Housing Administration (FHA) and, to a lesser degree, the Veteran s Administration (VA). In addition to competition from the FHA and the VA, we and other private mortgage insurers face competition from state-supported mortgage insurance funds in several states, including California, Illinois and New York.

Private mortgage insurers. Since the financial crisis, the competitive landscape of the U.S. private mortgage insurance industry has changed and continues to do so. Over that period, certain competitors ceased writing new business while other new entrants began writing business. While we cannot predict the level of impact, continued changes in the competitive landscape of the U.S. private mortgage insurance industry will likely impact our sales levels. The private mortgage insurance industry currently consists of seven active mortgage insurers, including us.

Mortgage lenders and other investors. We and other mortgage insurers have competed with transactions structured by mortgage lenders to avoid mortgage insurance on low-down-payment mortgage loans. These transactions include self-insuring and simultaneous second loans, which separate a mortgage with a loan-to-value ratio of more than 80%, which in the absence of such a structure would require mortgage insurance, into two loans: a first mortgage with a loan-to-value ratio of 80% and a simultaneous second mortgage for the excess portion of the loan.

The GSEs Fannie Mae, Freddie Mac and FHLBs. As the predominant purchasers of conventional mortgage loans in the United States, Fannie Mae and Freddie Mac provide a direct link between mortgage origination and capital markets. As discussed above, most high loan-to-value mortgages purchased by Fannie Mae or Freddie Mac are insured with private mortgage insurance issued by an insurer deemed qualified by the GSEs. Private mortgage insurers may be subject to competition from Fannie Mae and Freddie Mac to the extent the GSEs are compensated for assuming default risk that would otherwise be insured by the private mortgage insurance industry. In February 2011, the Obama Administration issued a white paper setting forth various proposals to gradually eliminate Fannie Mae and Freddie Mac. Since that date, members of Congress, various housing experts and others within the industry have also published similar proposals. We cannot predict whether or when any proposals will be implemented, and if so, in what form, nor can we predict the effect such proposals, if so implemented, would have on our business, results of operations or financial condition.

We also compete with structured transactions in the capital markets and other financial instruments designed to mitigate the risk of mortgage defaults, such as credit default swaps and credit linked notes, with reinsurers of mortgage insurance risk and with lenders who forego mortgage insurance (self-insure) on loans held in their portfolios.

The MI Eligibility Standards include specified insurance coverage levels established by the GSEs. The GSEs have the authority to change the pricing arrangements for purchasing retained-participation mortgages, or mortgages with lender recourse, as compared to insured mortgages, increase or reduce required mortgage insurance coverage percentages, and alter or liberalize underwriting standards and pricing terms on low-down-payment mortgages they purchase. In addition to the GSEs, FHLBs purchase single-family conforming mortgage loans. Although not required to do so, the FHLBs currently use mortgage insurance on substantially all mortgage loans with a loan-to-value ratio above 80%.

24

Corporate and Other Division

International Protection

The following table sets forth financial information regarding our International Protection segment as of or for the periods indicated. Additional selected financial information and operating performance measures regarding our International Protection segment as of or for these periods are included under Part II Item 7 Management s Discussion and Analysis of Financial Condition and Results of Operations International Protection.

	As of or for the years ended December 31,						
nounts in millions)		2013		2012		011	
Total revenues	\$	786	\$	\$ 822		,022	
Net operating income	\$	24	\$	24	\$	91	
Net investment gains (losses), net of taxes and other adjustments		18		3		(1)	
Expenses related to restructuring, net of taxes		(3)					
Goodwill impairment, net of taxes				(86)			
Income (loss) from continuing operations available to Genworth Financial, Inc. s common stockholders	\$	39	\$	(59)	\$	90	
Total segment assets		\$ 2,061 \$ 2,145			\$ 2,375		

Lifestyle protection insurance

We currently provide lifestyle protection insurance that is principally offered by financial services companies at the point of sale of consumer products and we have a presence in more than 20 countries. We expect to selectively expand our lifestyle protection insurance business through entry into certain new markets, further penetration of existing distribution relationships, participation in additional distribution channels and introduction of new products. In Europe, we are a leading provider of lifestyle protection insurance.

Products and services

Our lifestyle protection insurance products include primarily protection from illness, accident, involuntary unemployment, disability and death. The benefits on these policies pay the periodic payments on a consumer loan or other form of committed payment for a limited period of time, typically 12 months, though they can be up to 84 months. In some cases, for certain coverages, we may make lump sum payments. Our policies that cover disability and unemployment include an exclusion period that is usually 30 to 90 days, respectively, and a waiting period (time between claim submission and claim payment) of typically 30 days. Our policies either require an upfront single premium or monthly premiums.

We also provide third-party administrative services and administer non-risk premium with some relationships in Europe. Additionally, we have entered into structured portfolio transactions covering risks in Canada, Europe and Asia.

Underwriting and pricing

Our lifestyle protection insurance products are currently underwritten and priced on a program basis, by type of product and by distributor, rather than on an individual policyholder basis. In setting prices and in some cases the nature of coverage offered, we take into account the underlying obligation, the particular product features and the average customer profile of a given distributor. For our monthly premium policies, most contracts allow for monthly price adjustments after consultation with our distribution partners which help us to

Table of Contents 31

25

reduce our business risk profile when there are adverse changes in the market. Additionally, certain of our distribution contracts provide for profit or loss sharing with our distribution partners, which provide our business and our distribution partners with risk protection and aligned economic interests over the life of the contract. We believe our experience in underwriting allows us to provide competitive pricing to distributors and generate targeted returns and profits for our business.

Distribution

We distribute our lifestyle protection insurance products primarily through financial institutions, including major European banks, that offer our insurance products in connection with underlying loans or other financial products they sell to their customers. Under these arrangements, the distributors typically take responsibility for branding and marketing the products, while we take responsibility for pricing, underwriting and claims payment.

We have strengthened our focus in Europe on key strategic client relationships and will be de-emphasizing our distribution with distributors with marginal profitability and size. This focus will enable us to better serve our strategic clients and promote process productivity and a lower cost structure over time. Additionally, we continue to pursue expanding our current geographical distribution in Latin America and building new distribution in China and have secured large insurance partners in both of these regions. We are currently working with these partners to establish product, distribution and servicing capabilities in order to bring our products and services to the market.

Competition

The lifestyle protection insurance market has several large, international participants, including both captive insurers of large financial institutions and independent providers. We compete through our high service levels, depth of expertise in providing tailored product and service solutions and our ability to service clients at a local level and across multiple countries.

Runoff

The Runoff segment includes the results of non-strategic products which are no longer actively sold. Our non-strategic products primarily include variable annuity, variable life insurance, institutional, corporate-owned life insurance and Medicare supplement insurance products. We expect to manage our runoff products for at least the next several years. Several factors may impact the time period for these products to runoff including the specific policy types, economic conditions and management strategies.

The following table sets forth financial information regarding our Runoff segment as of or for the periods indicated. Additional selected financial information and operating performance measures regarding our Runoff segment as of or for these periods are included under Part II Item 7 Management s Discussion and Analysis of Financial Condition and Results of Operations Runoff.

	As of or for the years ended December 31,							
(Amounts in millions)	2013		2	2012		2011		
Total revenues	\$	302	302 \$ 381		\$	525		
Net operating income	\$	66	\$	46	\$	27		
Net investment gains (losses), net of taxes and other adjustments		(17)		12		(100)		
Gain on sale of business, net of taxes						36		
Income (loss) from continuing operations available to Genworth Financial, Inc. s common								
stockholders	\$	49	\$	58	\$	(37)		
Total segment assets	\$ 1-	4,062	\$ 15,308 \$ 16,0		6,031			

Table of Contents 32

26

Products

Variable annuities and variable life insurance

Our variable annuities provide contractholders the ability to allocate purchase payments and contract value to underlying investment options available in a separate account format. The contractholder bears the risk associated with the performance of investments in the separate account. In addition, some of our variable annuities permit customers to allocate assets to a guaranteed interest account managed within our general account. Certain of our variable annuity products provide contractholders with lifetime guaranteed income benefits. Our variable annuity products generally provide guaranteed minimum death benefits (GMDBs) and may provide guaranteed minimum withdrawal benefits (GMWBs) and certain types of guaranteed annuitization benefits.

Variable annuities generally provide us fees including mortality and expense risk charges and, in some cases, administrative charges. The fees equal a percentage of the contractholder s policy account value or related benefit base value, and as of December 31, 2013, ranged from 0.75% to 4.20% per annum depending on the features and options within a contract.

Our variable annuity contracts with a basic GMDB provide a minimum benefit to be paid upon the annuitant s death, usually equal to the larger of account value and the return of net deposits. Some contractholders also have riders that provide enhanced death benefits. Assuming every annuitant died on December 31, 2013, as of that date, contracts with death benefit features not covered by reinsurance had an account value of \$7,017 million and a related death benefit exposure, or net amount at risk, of \$120 million.

Some of our variable annuity products provide the contractholder with a guaranteed minimum income stream that they cannot outlive, along with an opportunity to participate in market appreciation.

In January 2011, we discontinued new sales of retail and group variable annuities; however, we continue to service our existing block of business which could include additional deposits on existing contracts.

Institutional

Our institutional products consist of funding agreements, FABNs and GICs, which are deposit-type products that pay a guaranteed return to the contractholder on specified dates. We explore periodic issuance of our institutional products for asset-liability management purposes.

Corporate-owned life insurance

We do not solicit sales of our corporate-owned life insurance product; however, we continue to manage our existing block of business.

Medicare supplement insurance

Medicare supplement insurance provides supplemental insurance coverage to seniors who participate in the Medicare program. This product covers deductibles and coinsurance amounts that are not covered by traditional Medicare, which seniors without supplemental coverage would have to pay out-of-pocket. Effective October 1, 2011, we completed the sale of our Medicare supplement insurance business. The transaction included the sale of Continental Life Insurance Company of Brentwood, Tennessee and its subsidiary, American Continental Insurance Company, and the reinsurance of the Medicare supplement insurance in-force business written by other Genworth life insurance subsidiaries. See note 8 in our consolidated financial statements under Part II Item 8 Financial Statements and Supplementary Data for additional information related to the sale.

Corporate and Other Activities

Our Corporate and Other activities include debt financing expenses that are incurred at the Genworth Holdings level, unallocated corporate income and expenses, eliminations of inter-segment transactions and the results of other businesses, such as our reverse mortgage business, that are managed outside our operating segments, including discontinued operations.

Table of Contents

Effective April 1, 2013 (immediately prior to the holding company reorganization), Genworth Holdings completed the sale of its reverse mortgage business for total proceeds of \$22 million. The gain on the sale was not significant.

On August 30, 2013, we sold our wealth management business to AqGen Liberty Acquisition, Inc., a subsidiary of AqGen Liberty Holdings LLC, a partnership of Aquiline Capital Partners and Genstar Capital, for approximately \$412 million. This business was accounted for as discontinued operations and its financial position, results of operations and cash flows were separately reported for all periods presented. We received net proceeds of approximately \$360 million from the sale. Also included in discontinued operations was our tax and advisor unit, GFIS, which was part of our wealth management business until its sale on April 2, 2012. See note 25 in our consolidated financial statements under Part II Item 8 Financial Statements and Supplementary Data for additional information related to discontinued operations.

International Operations

Information regarding our international operations is presented in note 20 to the consolidated financial statements under Part II Item 8 Financial Statements and Supplementary Data of this Annual Report on Form 10-K.

Marketing

As an insurance provider, we position, promote and differentiate our products and services through product value and innovation, risk management expertise, specialized support and technology for our distributors and marketing programs tailored to particular consumer groups.

We offer a targeted set of products that are designed to meet key needs of consumers throughout the various stages of their lives, with a focus on consumers with household incomes of between \$50,000 and \$250,000. We are selective in the products we offer and seek to maintain appropriate return and risk thresholds on our product offerings. We also have developed technological approaches that enhance performance by automating key processes and reducing response times, expenses and process variations. We believe these approaches also make it easier for our customers and distributors to do business with us.

We have focused our marketing approach on promoting our products, services and brand to key constituencies, including sales intermediaries, consumers, employees and investors. We seek to build recognition of our offerings and brand, and maintain deep relationships with leading distributors by providing specialized and differentiated distribution support, including product training, sales services and technology solutions that support the distributors—sales efforts. We also leverage technology to extend our brand and marketing communications, using interactive tools, search engine marketing expertise and efficient web services to enhance our customers—experience.

Our publications on financial security issues help build our brand and inform our key constituencies, such as distributors, consumers, policymakers and regulators, on relevant topics, including the cost of long-term care, the life insurance coverage gap, consumer financial security as well as mortgage and mortgage insurance trends. In addition, we sponsor various advisory councils with independent sales intermediaries and dedicated sales specialists to gather their feedback on industry trends, new product ideas, approaches to improve service and ways to enhance our relationships.

Risk Management

Risk management is a critical part of our business. We have an enterprise risk management (ERM) framework that includes risk management processes relating to economic capital analysis, product development and management, economic pricing management, asset-liability management, investment activities, portfolio diversification, underwriting and risk and loss mitigation, financial databases and information systems, business acquisitions and dispositions, and operational capabilities. The risk management framework includes the

28

Table of Contents

assessment of risks, a proactive decision process to determine which risks are acceptable to be retained, risk and reward considerations, limit setting on major risks, emerging risk identification and the ongoing monitoring and management of those risks. We have emphasized our adherence to risk management disciplines and leveraged these efforts into a competitive advantage in distribution and management of our products.

Our evaluation of in-force product performance, new product initiatives and risk mitigation alternatives includes monitoring regulatory and rating agency capital models as well as internal economic capital models to determine the appropriate level of risk-adjusted capital. We utilize our internal economic capital model to assess the risk of loss to our capital resources based upon the portfolio of risks we underwrite and retain and upon our asset and operational risk profiles. Our commitment to risk management involves the ongoing review and expansion of internal capabilities with improved infrastructure and modeling.

Product development and management

Our risk management process begins with the development and introduction of new products and services. We have established a product development process that specifies a series of required analyses, reviews and approvals for any new product. For each proposed product, this process includes a review of the market opportunity and competitive landscape, major pricing assumptions and methodologies, return expectations and potential distributions, reinsurance and other risk mitigating strategies, underwriting criteria, legal, compliance and business risks and potential mitigating actions. Before we introduce a new product, we establish a monitoring program with specific performance targets and leading indicators, which we monitor frequently to identify any deviations from expected performance so that we can take corrective action when necessary. Significant product introductions, measured either by volume, level or type of risk, require approval by our senior management team at either the business or enterprise level.

We use a similar process to introduce changes to existing products and to offer existing products in new markets and through new distribution channels. Product performance reviews include an analysis of the major drivers of profitability, underwriting performance and variations from expected results including an in-depth experience analysis of the product s major risk factors. Other areas of focus include the regulatory and competitive environments and other emerging factors that may affect product performance.

In addition, we initiate special reviews when a product s performance fails to meet the indicators we established during that product s introductory review process for subsequent reviews of in-force blocks of business. If a product does not meet our performance criteria, we consider adjustments in pricing, design and marketing or ultimately discontinuing sales of that product. We review our underwriting, pricing, distribution and risk selection strategies on a regular basis in an effort to ensure that our products remain competitive and consistent with our marketing and profitability objectives. For example, in our U.S. and international mortgage insurance and lifestyle protection insurance businesses, we review the profitability of lender accounts to assess whether our business with these lenders is achieving anticipated performance levels and to identify trends requiring remedial action, including changes to underwriting guidelines, product mix or other customer performance.

Asset-liability management

We maintain segmented investment portfolios for the majority of our product lines. This enables us to perform an ongoing analysis of the interest rate, credit and liquidity risks associated with each major product line, in addition to the interest rate and credit risks for our overall enterprise versus approved limits. We analyze the behavior of our liability cash flows across a wide variety of scenarios, reflecting policy features and expected policyholder behavior. We also analyze the cash flows of our asset portfolios across the same scenarios. We believe this analysis shows the sensitivity of both our assets and liabilities to changes in economic environments and enables us to manage our assets and liabilities more effectively. In addition, we deploy hedging programs to

29

Table of Contents

mitigate certain economic risks associated with our assets, liabilities and capital. For example, we partially hedge the equity, interest rate and market volatility risks in our variable annuity products, as well as interest rate risks in our long-term care insurance products.

Portfolio diversification and investments

We use new business and in-force product limits to manage our risk concentrations and to manage product, business level, geographic and other risk exposures. We manage unique product exposures in our business segments. For example, in managing our mortgage insurance risk exposure, we monitor geographic concentrations in our portfolio and the condition of housing markets in each major area in the countries in which we operate. We also monitor fundamental price indicators and factors that affect home prices and their affordability at the national and regional levels.

In addition, our assets are managed within limitations to control credit risk and to avoid excessive concentration in our investment portfolio using defined investment and concentration guidelines that help ensure disciplined underwriting and oversight standards. We seek diversification in our investment portfolio by investing in multiple asset classes, tailored to match the cash flow characteristics of our liabilities, and actively monitoring exposures, changes in credit characteristics and shifts in markets.

We utilize surveillance and quantitative credit risk analytics to identify concentrations and drive diversification of portfolio risks. Issuer credit limits for the investment portfolios of each of our businesses (based on business capital, portfolio size and relative issuer cumulative default risk) govern and control credit concentrations in our portfolio. Derivatives counterparty risk and credit derivatives are integrated into issuer limits as well. We also limit and actively monitor country and sovereign exposures in our global portfolio and evaluate and adjust our risk profiles, where needed, in response to geopolitical and economic developments in the relevant areas.

Underwriting and risk and loss mitigation

Underwriting guidelines for all products are routinely reviewed and adjusted as needed to ensure policyholders are provided with the appropriate premium and benefit structure. We seek external reviews from the reinsurance and consulting communities and are able to utilize their experience to calibrate our risk taking to expected outcomes.

Our risk and loss mitigation activities include ensuring that new policies are issued based on accurate information that we receive and that policy benefit payments are paid in accordance with the policy contract terms.

Financial databases and information systems

Our financial databases and information systems technology are important tools in our risk management. For example, we believe we have the largest database for long-term care insurance claims with nearly 40 years of experience in offering those products. We also have substantial experience in offering individual life insurance products with a large database of claims experience, particularly in preferred risk classes, which has significant predictive value. We have extensive data on the performance of mortgage originations in the United States and other major markets we operate in which we use to assess the drivers and distributions of delinquency and claims experience.

We use advanced and, in some cases, proprietary technology to manage variations in our underwriting process. For example, in our mortgage insurance businesses, we use borrower credit bureau information, proprietary mortgage scoring models and/or our extensive database of mortgage insurance experience along with external data including rating agency data to evaluate new products and portfolio performance. In the United States and Canada, our proprietary mortgage scoring models use the borrower s credit score and additional data concerning the borrower, the loan and the property, including loan-to-value ratio, loan type, loan amount, property type, occupancy status and borrower employment to predict the likelihood of having to pay a claim. In addition, our models take into

Table of Contents

consideration macroeconomic variables such as unemployment, interest rate and home price changes. We believe assessing housing market and mortgage loan attributes across a range of economic outcomes enhances our ability to manage and price for risk. We perform portfolio analysis on an ongoing basis to determine if modifications are required to our product offerings, underwriting guidelines or premium rates.

Business acquisitions and dispositions

When we consider an acquisition or a disposition of a block or book of business or entity, we use various business, financial and risk management disciplines to evaluate the merits of the proposals and assess its strategic fit with our current business model. We have a review process that includes a series of required analyses, reviews and approvals similar to those employed for new product introductions.

Operational capabilities

We have several risk management programs in place to ensure the continued operation of our businesses in the event of potential disruptive natural or man-made events. Business continuity plans are regularly reviewed and tested. All data is backed up on a nightly basis to alternative locations that are geographically separated.

A number of investigative teams are maintained in our various locations to address any potential fraudulent activities both from internal and external sources

Operations and Technology

Service and support

In our U.S. Life Insurance segment, we interact directly with our independent sales intermediaries and dedicated sales specialists through secure websites that have enabled them to transact business with us electronically. Our process and technology solutions deliver fast, consistent and efficient transactions. Simplifying the pre-sale, application and post-sale experience allows us to provide industry-leading cycle times and customer satisfaction.

In our International Mortgage Insurance and U.S. Mortgage Insurance segments, we introduced technology enabled services to help our customers (lenders and servicers) as well as our consumers (borrowers and homeowners). Technology advancements have allowed us to reduce application approval turn-times, error rates and enhance our customers—ease of doing business with us. Through our secure internet-enabled information systems and data warehouses, servicers can transact business with us in a timely manner. In the United States, proprietary decision models have helped generate loss mitigation strategies for distressed borrowers. Our models use information from various third-party sources, such as consumer credit agencies, to indicate borrower willingness and capacity to fulfill debt obligations. Identification of specific borrower groups that are likely to work their loans out allows us to create custom outreach strategies to achieve a favorable loss mitigation outcome.

In our International Protection segment, we have existing operations in Europe and Mexico and are establishing new operations in Asia and South America. We have built a scalable operations model with the ability to customize service based on client and end user needs. We are continuously developing new processes and technologies (for example, an online integrated claims management experience) to reduce costs and enhance end user experience by reducing customer effort and cycle time.

Operating centers

We have established scalable, low-cost operating centers in Virginia, North Carolina and Ireland. In addition, through an arrangement with an outsourcing provider, we have a substantial team of professionals in India who provide a variety of services to us, including data entry and transaction processing, and functional support including finance, investment research, actuarial, risk, technology and marketing resources to our insurance operations.

31

Reserves

We calculate and maintain reserves for estimated future payments of claims to our policyholders and contractholders in accordance with U.S. generally accepted accounting principles (U.S. GAAP) and industry accounting practices. We build these reserves as the estimated value of those obligations increases, and we release these reserves as the estimated value of those future obligations is extinguished. The reserves we establish reflect estimates and actuarial assumptions with regard to our future experience. These estimates and actuarial assumptions involve the exercise of significant judgment that is subjected to a variety of internal and external independent reviews. Our future financial results depend significantly upon the extent to which our actual future experience is consistent with the assumptions we have used in determining our reserves as well as the assumptions originally used in pricing our products. Many factors, and changes in these factors, can affect future experience including, but not limited to: interest rates; market returns and volatility; economic and social conditions such as inflation, unemployment, home price appreciation or depreciation, and healthcare experience; policyholder persistency; insured life expectancy or longevity; insured morbidity; and doctrines of legal liability and damage awards in litigation. Therefore, we cannot determine with precision the ultimate amounts we will pay for actual claims or the timing of those payments. Moreover, we may not be able to mitigate the impact of unexpected adverse experience by increasing premiums and/or other charges to policyholders.

Reinsurance

We follow the industry practice of reinsuring portions of our insurance risks with reinsurance companies. We use reinsurance both to diversify our risks and to manage loss exposures. Reinsurance is also used to improve capital efficiency of certain products, as well as available capital and surplus at the legal entity or enterprise levels. The use of reinsurance permits us to write policies in amounts larger than the risk we are willing to retain, and also to write a larger volume of new business.

We cede insurance primarily on a treaty basis, under which risks are ceded to a reinsurer on specific blocks of business where the underlying risks meet certain predetermined criteria. To a lesser extent, we cede insurance risks on a facultative basis, under which the reinsurer s prior approval is required on each risk reinsured. Use of reinsurance does not discharge us, as the insurer, from liability on the insurance ceded. We, as the insurer, are required to pay the full amount of our insurance obligations even in circumstances where we are entitled or able to receive payments from our reinsurer. For additional information related to reinsurance, see note 9 in our consolidated financial statements under Part II Item 8 Financial Statements and Supplementary Data.

The following table sets forth our exposure to our principal reinsurers as of December 31, 2013:

	Reinsurance	
(Amounts in millions)	recoverable	
UFLIC (1)	\$	14,622
RGA Reinsurance Company		619
Munich American Reassurance Company		604
Riversource Life Insurance Company (2)		578
General Re Life Corporation		274

We have several significant reinsurance transactions with Union Fidelity Life Insurance Company (UFLIC), an affiliate of our former parent, General Electric Company (GE), which results in a significant concentration of reinsurance risk. UFLIC s obligations to us are secured by trust accounts. See note 9 in our consolidated financial statements under Part II Item 8 Financial Statements and Supplementary Data.

Our reinsurance arrangement with Riversource Life Insurance Company covers a runoff block of single premium life insurance policies.

32

We also participate in reinsurance programs in which we share portions of our U.S. mortgage insurance risk written on loans originated or purchased by lenders with captive reinsurance companies affiliated with these lenders. In return, we cede to the captive reinsurers a predetermined portion of our gross premiums on flow insurance written. New insurance written through the bulk channel generally is not subject to these arrangements. See Business U.S. Mortgage Insurance for additional information regarding reinsurance captives. As of December 31, 2013, we recorded U.S. mortgage insurance ceded loss reserves within reinsurance recoverable of \$44 million where cumulative losses have exceeded the attachment points in several captive reinsurance arrangements.

Financial Strength Ratings

Ratings with respect to financial strength are an important factor in establishing the competitive position of insurance companies. Ratings are important to maintaining public confidence in us and our ability to market our products. Rating organizations review the financial performance and condition of most insurers and provide opinions regarding financial strength, operating performance and ability to meet obligations to policyholders.

As of February 27, 2014, our principal life insurance subsidiaries were rated in terms of financial strength by Standard & Poor s Financial Services, LLC (S&P), Moody s Investors Services Inc. (Moody s) and A.M. Best Company, Inc. (A.M. Best) as follows:

Company	S&P rating	Moody s rating	A.M. Best rating
Genworth Life Insurance Company	A- (Strong)	A3 (Good)	A (Excellent)
Genworth Life and Annuity Insurance Company	A- (Strong)	A3 (Good)	A (Excellent)
Genworth Life Insurance Company of New York	A- (Strong)	A3 (Good)	A (Excellent)

As of February 27, 2014, our principal mortgage insurance subsidiaries were rated in terms of financial strength by S&P, Moody s and Dominion Bond Rating Service (DBRS) as follows:

Company	S&P rating	Moody s rating	DBRS rating
Genworth Mortgage Insurance Corporation	BB- (Marginal)	Ba1 (Questionable)	Not rated
Genworth Residential Mortgage Insurance Corporation of NC	BB- (Marginal)	Ba1 (Questionable)	Not rated
Genworth Financial Mortgage Insurance Pty. Limited (Australia)	AA- (Very Strong)	A3 (Good)	Not rated
Genworth Financial Mortgage Insurance Limited (Europe)	BBB- (Good)	Not rated	Not rated
Genworth Financial Mortgage Insurance Company Canada	AA- (Very Strong)	Not rated	AA (Superior)
Genworth Seguros de Credito a la Vivienda S.A. de C.V. (1)	Not rated	Aa3.mx	Not rated

Also rated Baa3 by Moody s on a Global Scale Insurance financial strength basis.

As of February 27, 2014, our principal lifestyle protection insurance subsidiaries were rated in terms of financial strength by S&P as follows:

Company	S&P rating
Financial Assurance Company Limited	A- (Strong)
Financial Insurance Company Limited	A- (Strong)

The S&P, Moody s, A.M. Best and DBRS ratings included are not designed to be, and do not serve as, measures of protection or valuation offered to investors. These financial strength ratings should not be relied on

Table of Contents

with respect to making an investment in our securities. At our request, S&P and Moody s no longer provide short-term ratings for Genworth Life Insurance Company and Genworth Life and Annuity Insurance Company. In addition, at our request, S&P no longer provides a rating on Genworth Seguros de Credito a la Vivienda S.A. de C.V.

S&P states that insurers rated AA (Very Strong), A (Strong), BBB (Good) or BB (Marginal) have very strong, strong, good or marginal financial security characteristics, respectively. The AA, A, BBB and BB ranges are the second-, third-, fourth- and fifth-highest of nir financial strength rating ranges assigned by S&P, which range from AAA to R. A plus (+) or minus (-) shows relative standing within a major rating category. These suffixes are not added to ratings in the AAA category or to ratings below the CCC category. Accordingly, the AA-, A-, BBB- and BB- ratings are the fourth-, seventh-, tenth- and thirteenth-highest of S&P s 21 ratings categories.

Moody s states that insurance companies rated A (Good) offer good financial security and that insurance companies rated Ba (Questionable) offer questionable financial security. The A (Good) and Ba (Questionable) ranges are the third- and fifth-highest, respectively, of nine financial strength rating ranges assigned by Moody s, which range from Aaa to C. Numeric modifiers are used to refer to the ranking within the group, with 1 being the highest and 3 being the lowest. These modifiers are not added to ratings in the Aaa category or to ratings below the Caa category. Accordingly, the A3 and Ba1 ratings are the seventh- and eleventh-highest, respectively, of Moody s 21 ratings categories. Issuers or issues rated Aa.mx demonstrate very strong creditworthiness relative to other issuers in Mexico.

A.M. Best states that the A (Excellent) rating is assigned to those companies that have, in its opinion, an excellent ability to meet their ongoing insurance obligations. The A (Excellent) rating is the third-highest of 15 ratings assigned by A.M. Best, which range from A++ to F.

DBRS states that long-term obligations rated AA are of superior credit quality. The capacity for the payment of financial obligations is considered high and unlikely to be significantly vulnerable to future events. Credit quality differs from AAA only to a small degree.

On May 7, 2013, S&P published new financial strength rating criteria for Global Life Insurers and the financial strength ratings of our core U.S. life insurance subsidiaries and holding company ratings were affirmed under this new criteria on June 24, 2013. S&P s new criteria provides additional transparency in the ratings process by explicitly scoring numerous factors such as insurance industry and country risk, competitive position, capital and earnings, financial flexibility, enterprise risk management, management and governance and liquidity. Following the affirmation of the U.S. life insurance financial strength ratings, Genworth s other businesses including our Australian, Canadian and European mortgage insurance subsidiaries as well as our lifestyle protection insurance subsidiaries, the ratings of which are based on the core U.S. life insurance subsidiaries ratings, were also affirmed.

S&P maintained its negative rating outlook on our Australian mortgage insurance subsidiary as it views the planned partial IPO of Australia as necessary to support its current ratings. S&P anticipates that the partial Australian IPO will be completed by June 2014. If the partial Australian IPO is not successfully executed, S&P indicated that it would review and likely lower the ratings on our Australian mortgage insurance subsidiary by one notch, assuming all other rating factors remain unchanged.

S&P, Moody s, A.M. Best and DBRS review their ratings periodically and we cannot assure you that we will maintain our current ratings in the future. Other agencies may also rate our company or our insurance subsidiaries on a solicited or an unsolicited basis. We do not provide information to agencies issuing unsolicited ratings and we cannot ensure that any agencies that rate our company or our insurance subsidiaries on an unsolicited basis will continue to do so.

34

Investments

Organization

Our investment department includes asset management, portfolio management, derivatives, risk management, operations, accounting and other functions. Under the direction of the investment committee and our Chief Investment Officer, it is responsible for managing the assets in our various portfolios, including establishing investment and derivatives policies and strategies, reviewing asset-liability management, performing asset allocation for our domestic subsidiaries and coordinating investment activities with our international subsidiaries.

We use both internal and external asset managers to take advantage of expertise in particular asset classes or to leverage country-specific investing capabilities. We internally manage certain asset classes for our domestic insurance operations, including public corporate and municipal securities, structured securities, government securities, commercial mortgage loans, privately placed debt securities and derivatives. We utilize external asset managers primarily for our international portfolios and captive reinsurers, as well as select asset classes. Management of investments for our international operations is overseen by the investment committees reporting to the boards of directors of the applicable non-U.S. legal entities in consultation with our Chief Investment Officer. The majority of the assets in our lifestyle protection insurance business and European, Canadian and Australian mortgage insurance businesses are managed by unaffiliated investment managers located in their respective countries. As of December 31, 2013 and 2012, approximately 20% and 21%, respectively, of our invested assets were held by our international businesses and were invested primarily in non-U.S.-denominated securities.

As of December 31, 2013, we had total cash, cash equivalents and invested assets of \$72.8 billion. We manage our assets to meet diversification, credit quality, yield and liquidity requirements of our policy and contract liabilities by investing primarily in fixed maturity securities, including government, municipal and corporate bonds and mortgage-backed and other asset-backed securities. We also hold mortgage loans on commercial real estate and other invested assets, which include derivatives, derivative counterparty collateral, trading securities, limited partnerships and short-term investments. Investments for our particular insurance company subsidiaries are required to comply with our risk management requirements, as well as applicable laws and insurance regulations.

The following table sets forth our cash, cash equivalents and invested assets as of December 31:

	201	3	2012		
(Amounts in millions)	Carrying value	% of total	Carrying value	% of total	
Fixed maturity securities, available-for-sale:					
Public	\$ 44,375	61%	\$ 47,763	61%	
Private	14,254	20	14,398	18	
Commercial mortgage loans	5,899	8	5,872	8	
Other invested assets	1,686	2	3,493	4	
Policy loans	1,434	2	1,601	2	
Restricted other invested assets related to securitization entities (1)	391	1	393	1	
Equity securities, available-for-sale	341		518	1	
Restricted commercial mortgage loans related to securitization					
entities (1)	233		341		
Cash and cash equivalents	4,214	6	3,632	5	
Total cash, cash equivalents and invested assets	\$ 72,827	100%	\$ 78,011	100%	

⁽¹⁾ See note 18 to our consolidated financial statements under Part II Item 8 Financial Statements and Supplementary Data for additional information related to consolidated securitization entities.

Table of Contents

For a discussion of our investments, see Part II Item 7 Management s Discussion and Analysis of Financial Condition and Results of Operations Consolidated Balance Sheets.

Our primary investment objective is to meet our obligations to policyholders and contractholders while increasing value to our stockholders by investing in a diversified, high quality portfolio, comprised of income producing securities and other assets. Our investment strategy focuses on:

managing interest rate risk, as appropriate, through monitoring asset durations relative to policyholder and contractholder obligations;

selecting assets based on fundamental, research-driven strategies;

emphasizing fixed-income, low-volatility assets while pursuing active strategies to enhance yield;

maintaining sufficient liquidity to meet unexpected financial obligations;

regularly evaluating our asset class mix and pursuing additional investment classes; and

continuously monitoring asset quality and market conditions that could affect our assets. We are exposed to two primary sources of investment risk:

credit risk relating to the uncertainty associated with the continued ability of a given issuer to make timely payments of principal and interest and

interest rate risk relating to the market price and cash flow variability associated with changes in market interest rates. We manage credit risk by analyzing issuers, transaction structures and any associated collateral. We continually evaluate the probability of credit default and estimated loss in the event of such a default, which provides us with early notification of worsening credits. We also manage credit risk through industry and issuer diversification and asset allocation practices. For commercial mortgage loans, we manage credit risk through property type, geographic region and product type diversification and asset allocation.

We manage interest rate risk by monitoring the relationship between the duration of our assets and the duration of our liabilities, seeking to manage interest rate risk in both rising and falling interest rate environments, and by utilizing various derivative strategies. For further information on our management of interest rate risk, see Part II Item 7A Quantitative and Qualitative Disclosures About Market Risk.

Fixed maturity securities

Fixed maturity securities, which were primarily classified as available-for-sale, including tax-exempt bonds, consisted principally of publicly traded and privately placed debt securities, and represented 81% and 79%, respectively, of total cash, cash equivalents and invested assets as of December 31, 2013 and 2012.

We invest in privately placed fixed maturity securities to increase diversification and obtain higher yields than can ordinarily be obtained with comparable public market securities. Generally, private placements provide us with protective covenants, call protection features and, where applicable, a higher level of collateral. However, our private placements are generally not as freely transferable as public securities because of restrictions imposed by federal and state securities laws, the terms of the securities and the characteristics of the private market.

The following table presents our public, private and total fixed maturity securities by the Nationally Recognized Statistical Rating Organizations (NRSRO) designations and/or equivalent ratings, as well as the percentage, based upon fair value, that each designation comprises. Certain fixed maturity securities that are not rated by an NRSRO are shown based upon internally prepared credit evaluations.

(A		****	December 31,			
(Amounts in millions)	Amortized	2013 Fair	% of	Amortized	2012 Fair	% of
NRSRO designation	cost	value	total	cost	value	total
Public fixed maturity securities						
AAA	\$ 14,724	\$ 15,148	34%	\$ 15,343	\$ 17,372	36%
AA	4,531	4,627	11	4,335	4,746	10
A	11,621	12,488	28	11,386	13,238	28
BBB	10,164	10,720	24	9,368	10,567	22
BB	1,114	1,148	3	1,205	1,296	3
В	121	132		152	147	
CCC and lower	115	112		549	397	1
Total public fixed maturity securities	\$ 42,390	\$ 44,375	100%	\$ 42,338	\$ 47,763	100%
Private fixed maturity securities						
AAA	\$ 1,464	\$ 1,483	11%	\$ 1,371	\$ 1,427	10%
AA	1,536	1,570	11	1,421	1,521	11
A	4,217	4,331	30	4,038	4,338	30
BBB	5,832	5,984	42	5,569	5,838	41
BB	711	736	5	920	929	6
В	61	56		217	194	1
CCC and lower	98	94	1	198	151	1
Total private fixed maturity securities	\$ 13,919	\$ 14,254	100%	\$ 13,734	\$ 14,398	100%
Total fixed maturity securities						
AAA	\$ 16,188	\$ 16,631	28%	\$ 16,714	\$ 18,799	30%
AA	6,067	6,197	11	5,756	6,267	10
A	15,838	16,819	29	15,424	17,576	29
BBB	15,996	16,704	29	14,937	16,405	26
ВВ	1,825	1,884	3	2,125	2,225	4
В	182	188		369	341	
CCC and lower	213	206		747	548	1
Total fixed maturity securities	\$ 56,309	\$ 58,629	100%	\$ 56,072	\$ 62,161	100%

Based upon fair value, public fixed maturity securities represented 76% and 77%, respectively, of total fixed maturity securities as of December 31, 2013 and 2012. Private fixed maturity securities represented 24% and 23%, respectively, of total fixed maturity securities as of December 31, 2013 and 2012.

We diversify our fixed maturity securities by security sector. The following table sets forth the fair value of our fixed maturity securities by sector, as well as the percentage of the total fixed maturity securities holdings that each security sector comprised as of December 31:

	2013		2012	
	Fair	% of	Fair	% of
(Amounts in millions)	value	total	value	total
U.S. government, agencies and government-sponsored enterprises	\$ 4,810	8%	\$ 5,491	9%
Tax-exempt	295		294	1
Government non-U.S.	2,146	4	2,422	4
U.S. corporate	25,035	43	26,105	42
Corporate non-U.S.	15,071	26	15,792	25
Residential mortgage-backed	5,225	9	6,081	10
Commercial mortgage-backed	2,898	5	3,333	5
Other asset-backed	3,149	5	2,643	4
Total fixed maturity securities	\$ 58,629	100%	\$ 62,161	100%

The following table sets forth the major industry types that comprise our corporate bond holdings, based primarily on industry codes established in the Barclays Capital Aggregate Index, as well as the percentage of the total corporate bond holdings that each industry comprised as of December 31:

	2013		2012	
(Amounts in millions)	Fair value	% of total	Fair value	% of total
Utilities and energy	\$ 9,510	24%	\$ 9,838	23%
Finance and insurance	7,719	19	8,274	20
Consumer non-cyclical	4,863	12	5,198	12
Technology and communications	3,183	8	3,152	7
Industrial	2,862	7	2,829	7
Capital goods	2,533	6	2,772	7
Consumer cyclical	2,353	6	2,382	6
Transportation	1,600	4	1,643	4
Other	5,483	14	5,809	14
Total	\$ 40,106	100%	\$ 41,897	100%

We diversify our corporate bond holdings by industry and issuer. As of December 31, 2013, our combined corporate bond holdings in the 10 issuers to which we had the greatest exposure were \$2.1 billion, which was approximately 3% of our total cash, cash equivalents and invested assets. The exposure to the largest single issuer of corporate bonds held as of December 31, 2013 was \$238 million, which was less than 1% of our total cash, cash equivalents and invested assets.

We do not have material unhedged exposure to foreign currency risk in our invested assets of our U.S. operations. In our international insurance operations, both our assets and liabilities are generally denominated in local currencies.

Further analysis related to our investments portfolio as of December 31, 2013 and 2012 is included under Part II Item 7 Management s Discussion and Analysis of Financial Condition and Results of Operations Investment and Derivative Instruments.

Table of Contents 45

38

Commercial mortgage loans and other invested assets

Our mortgage loans are collateralized by commercial properties, including multi-family residential buildings. Commercial mortgage loans are primarily stated at principal amounts outstanding, net of deferred expenses and allowance for loan loss. We diversify our commercial mortgage loans by both property type and geographic region. See note 4 to our consolidated financial statements under Part II Item 8 Financial Statements and Supplementary Data for additional information on distribution across property type and geographic region for commercial mortgage loans, as well as information on our interest in equity securities and other invested assets.

Selected financial information regarding our other invested assets and derivative instruments as of December 31, 2013 and 2012 is included under Part II Item 7 Management s Discussion and Analysis of Financial Condition and Results of Operations Investment and Derivative Instruments.

Regulation

Our businesses are subject to extensive regulation and supervision.

General

Our insurance operations are subject to a wide variety of laws and regulations. State insurance laws and regulations (Insurance Laws) regulate most aspects of our U.S. insurance businesses, and our U.S. insurers are regulated by the insurance departments of the states in which they are domiciled and licensed. Our non-U.S. insurance operations are principally regulated by insurance regulatory authorities in the jurisdictions in which they are domiciled. Our insurance products, and thus our businesses, also are affected by U.S. federal, state and local tax laws, and the tax laws of non-U.S. jurisdictions. Our securities operations, including our insurance products that are regulated as securities, such as variable annuities and variable life insurance, also are subject to U.S. federal and state and non-U.S. securities laws and regulations. The U.S. Securities and Exchange Commission (SEC), the Financial Industry Regulatory Authority (FINRA), state securities authorities and similar non-U.S. authorities regulate and supervise these products.

The primary purpose of the Insurance Laws affecting our insurance and securities businesses and their equivalents in the other countries in which we operate, and the securities laws affecting our variable annuity products, variable life insurance products, registered FABNs and our broker/dealer, is to protect our policyholders, contractholders and clients, not our stockholders. These Insurance Laws are regularly re-examined and any changes to these laws or new laws may be more restrictive or otherwise adversely affect our operations.

In addition, insurance and securities regulatory authorities (including state law enforcement agencies and attorneys general or their non-U.S. equivalents) periodically make inquiries regarding compliance with insurance, securities and other laws and regulations, and we cooperate with such inquiries and take corrective action when warranted.

Our distributors and institutional customers also operate in regulated environments. Changes in the regulations that affect their operations may affect our business relationships with them and their decision to distribute or purchase our subsidiaries products.

In addition, the Insurance Laws of our U.S. insurers domiciliary jurisdictions and the equivalent laws in the United Kingdom, Australia, Canada and certain other jurisdictions in which we operate require that a person obtain the approval of the applicable insurance regulator prior to acquiring control, and in some cases prior to divesting its control, of an insurer. These laws may discourage potential acquisition proposals and may delay, deter or prevent an investment in or a change of control involving us, or one or more of our regulated subsidiaries, including transactions that our management and some or all of our stockholders might consider desirable.

U.S. Insurance Regulation

Our U.S. insurers are licensed and regulated in all jurisdictions in which they conduct insurance business. The extent of this regulation varies, but Insurance Laws generally govern the financial condition of insurers, including standards of solvency, types and concentrations of permissible investments, establishment and maintenance of reserves, credit for reinsurance and requirements of capital adequacy, and the business conduct of insurers, including marketing and sales practices and claims handling. In addition, Insurance Laws usually require the licensing of insurers and agents, and the approval of policy forms, related materials and the rates for certain lines of insurance.

The Insurance Laws applicable to us or our U.S. insurers are described below. Our U.S. mortgage insurers are also subject to additional insurance laws and regulations applicable specifically to mortgage insurers discussed below under Mortgage Insurance.

Insurance holding company regulation

All U.S. jurisdictions in which our U.S. insurers conduct business have enacted legislation requiring each U.S. insurer (except captive insurers) in a holding company system to register with the insurance regulatory authority of its domiciliary jurisdiction and furnish that regulatory authority various information concerning the operations of, and the interrelationships and transactions among, companies within its holding company system that may materially affect the operations, management or financial condition of the insurers within the system. These Insurance Laws regulate transactions between insurers and their affiliates, sometimes mandating prior notice to the regulator and/or regulatory approval. Generally, these Insurance Laws require that all transactions between an insurer and an affiliate be fair and reasonable, and that the insurer s statutory surplus following such transaction be reasonable in relation to its outstanding liabilities and adequate to its financial needs. As a holding company with no significant business operations of our own, we depend on dividends or other distributions from our subsidiaries as the principal source of cash to meet our obligations, including the payment of operating expenses, amounts we owe to GE under the Tax Matters Agreement and to our subsidiaries for tax sharing agreements and interest on, and repayment of principal of, any debt obligations, among other things. Our U.S. insurers payment of dividends or other distributions is regulated by the Insurance Laws of their respective domiciliary states, and insurers may not pay an extraordinary dividend or distribution, or pay a dividend except out of earned surplus, without prior regulatory approval. In general, an extraordinary dividend or distribution is defined as a dividend or distribution that, together with other dividends and distributions made within the preceding 12 months, exceeds the greater (or, in some jurisdictions, the lesser) of:

10% of the insurer s statutory surplus as of the immediately prior year end or

the statutory net gain from the insurer s operations (if a life insurer) or the statutory net income (if not a life insurer) during the prior calendar year.

In addition, insurance regulators may prohibit the payment of ordinary dividends or other payments by our insurers (such as a payment under a tax sharing agreement or for employment or other services) if they determine that such payment could be adverse to our policyholders or contractholders.

The Insurance Laws of our U.S. insurers domiciliary jurisdictions require that a person obtain the approval of the insurance commissioner of an insurer s domiciliary jurisdiction prior to acquiring control of such insurer. Control of an insurer is generally presumed to exist if any person, directly or indirectly, owns, controls, holds with the power to vote, or holds proxies representing, 10% or more of the voting securities of the insurer or its ultimate parent entity. In considering an application to acquire control of an insurer, the insurance commissioner generally considers factors such as the experience, competence and financial strength of the applicant, the integrity of the applicant s board of directors and executive officers, the acquirer s plans for the management and operation of the insurer, and any anti-competitive results that may arise from the acquisition. Some states require a person seeking to acquire control of an insurer licensed but not domiciled in that state to make a filing prior to completing an acquisition if the acquirer and its affiliates and the target insurer and its affiliates have specified

Table of Contents

market shares in the same lines of insurance in that state. These provisions may not require acquisition approval but can lead to imposition of conditions on an acquisition that could delay or prevent its consummation.

In June 2012, the National Association of Insurance Commissioners (the NAIC) adopted significant changes to the insurance holding company act and regulations (the NAIC Amendments). The NAIC Amendments are designed to respond to perceived gaps in the regulation of insurance holding company systems in the United States. One of the major changes is a requirement that an insurance holding company system s ultimate controlling person submit annually to its lead state insurance regulator an enterprise risk report that identifies activities, circumstances or events involving one or more affiliates of an insurer that, if not remedied properly, are likely to have a material adverse effect upon the financial condition or liquidity of the insurer or its insurance holding company system as a whole. Other changes include requiring a controlling person to submit prior notice to its domiciliary insurance regulator of a divestiture of control, having detailed minimum requirements for cost sharing and management agreements between an insurer and its affiliates and expanding of the agreements between an insurer and its affiliates to be filed with its domiciliary insurance regulator. The NAIC Amendments must be adopted by the individual state legislatures and insurance regulators in order to be effective. We expect most of the states will adopt them in whole or substantial part by January 2016.

Additionally, in 2012, the NAIC adopted the Risk Management and Own Risk and Solvency Assessment Model Act (the ORSA Model Act). The ORSA Model Act will require an insurance holding company system s Chief Risk Officer to submit annually to its lead state insurance regulator an Own Risk and Solvency Assessment Summary Report (ORSA). The ORSA is a confidential internal assessment appropriate to the nature, scale and complexity of an insurer, conducted by that insurer of the material and relevant risks identified by the insurer associated with an insurer s current business plan and the sufficiency of capital resources to support those risks. An insurer that is subject to the ORSA requirements will be expected to:

regularly, no less than annually, conduct an ORSA to assess the adequacy of its risk management framework, and current and estimated projected future solvency position;

internally document the process and results of the assessment; and

provide a confidential high-level ORSA Summary Report annually to the lead state commissioner if the insurer is a member of an insurance group and, upon request, by the domiciliary state regulator.

The ORSA Model Act must be adopted by the individual state legislature and insurance regulators in order to be effective. In the states where the ORSA Model Act has been or will be adopted, the ORSA Model Act s requirements generally become effective on January 1, 2015.

We cannot predict the impact, if any, that the NAIC Amendments and compliance with the ORSA Model Act will have on our business, financial condition or results of operations.

Periodic reporting

Our U.S. insurers must file reports, including detailed annual financial statements, with insurance regulatory authorities in each jurisdiction in which they do business, and their operations and accounts are subject to periodic examination by such authorities.

Policy forms

Our U.S. insurers policy forms are subject to regulation in every U.S. jurisdiction in which they transact insurance business. In most U.S. jurisdictions, policy forms must be filed prior to their use, and in some U.S. jurisdictions, forms must be approved by insurance regulatory authorities prior to use.

41

Table of Contents

In our U.S. mortgage insurance business, partly in response to mandatory master policy changes issued by the GSEs, with the oversight of the Federal Housing Finance Agency (the FHFA), we have revised our master policy and related endorsements and they have been approved by the GSEs and filed as necessary in jurisdictions where we do business. Based on statements by the GSEs, we expect the revised master policy will become effective no earlier than July 1, 2014, subject to the review and approval of insurance regulatory authorities as and to the extent required. We do not expect the final terms and conditions of the revised master policy will have a material impact on the financial condition or results of operations of our U.S. mortgage insurance business.

Market conduct regulation

The Insurance Laws of U.S. jurisdictions govern the marketplace activities of insurers, affecting the form and content of disclosure to consumers, product illustrations, advertising, product replacement, sales and underwriting practices, and complaint and claims handling, and these provisions are generally enforced through periodic market conduct examinations.

Statutory examinations

Insurance departments in U.S. jurisdictions conduct periodic detailed examinations of the books, records, accounts and business practices of domestic insurers. These examinations generally are conducted in cooperation with insurance departments of two or three other states or jurisdictions representing each of the NAIC zones, under guidelines promulgated by the NAIC.

Guaranty associations and similar arrangements

Most jurisdictions in which our U.S. insurers are licensed require those insurers to participate in guaranty associations which pay contractual benefits owed under the policies of impaired or insolvent insurers. These associations levy assessments, up to prescribed limits, on each member insurer in a jurisdiction on the basis of the proportionate share of the premiums written by such insurer in the lines of business in which the impaired, insolvent or failed insurer is engaged. Some jurisdictions permit member insurers to recover assessments paid through full or partial premium tax offsets. Aggregate assessments levied against our U.S. insurers were not material to our consolidated financial statements.

Policy and contract reserve sufficiency analysis

The Insurance Laws of their domiciliary jurisdictions require our U.S. life insurers to conduct annual analyses of the sufficiency of their life and health insurance and annuity reserves. Other jurisdictions where insurers are licensed may have certain reserve requirements that differ from those of their domiciliary jurisdictions. In each case, a qualified actuary must submit an opinion stating that the aggregate statutory reserves, when considered in light of the assets held with respect to such reserves, make good and sufficient provision for the insurer s associated contractual obligations and related expenses. If such an opinion cannot be provided, the insurer must establish additional reserves by transferring funds from surplus. Our U.S. life insurers submit these opinions annually to their insurance regulatory authorities. Different reserve requirements exist for our U.S. mortgage insurance subsidiaries. See Reserves Mortgage Insurance.

Surplus and capital requirements

Insurance regulators have the discretionary authority, in connection with maintaining the licensing of our U.S. insurers, to limit or restrict insurers from issuing new policies, or policies having a dollar value over certain thresholds, if, in the regulators judgment, the insurer is not maintaining a sufficient amount of surplus or is in a hazardous financial condition. We seek to maintain new business and capital management strategies to support meeting related regulatory requirements.

42

Risk-based capital

The NAIC has established risk-based capital (RBC) standards for U.S. life insurers, as well as a risk-based capital model act (RBC Model Act). All 50 states and the District of Columbia have adopted the RBC Model Act or a substantially similar law or regulation. The RBC Model Act requires that life insurers annually submit a report to state regulators regarding their RBC based upon four categories of risk: asset risk, insurance risk, interest rate and market risk, and business risk. The capital requirement for each is generally determined by applying factors which vary based upon the degree of risk to various asset, premium and reserve items. The formula is an early warning tool to identify possible weakly capitalized companies for purposes of initiating further regulatory action.

If an insurer s RBC fell below specified levels, it would be subject to different degrees of regulatory action depending upon the level, ranging from requiring the insurer to propose actions to correct the capital deficiency to placing the insurer under regulatory control. As of December 31, 2013, the RBC of each of our U.S. life insurance subsidiaries exceeded the level of RBC that would require any of them to take or become subject to any corrective action. The consolidated RBC ratio of our U.S. domiciled life insurance subsidiaries was approximately 485% and 430% of the company action level as of December 31, 2013 and 2012, respectively.

Statutory accounting principles

U.S. insurance regulators developed statutory accounting principles (SAP) as a basis of accounting used to monitor and regulate the solvency of insurers. Since insurance regulators are primarily concerned with ensuring an insurer sability to pay its current and future obligations to policyholders, statutory accounting conservatively values the assets and liabilities of insurers, generally in accordance with standards specified by the insurer sadomiciliary jurisdiction. Uniform statutory accounting practices are established by the NAIC and are generally adopted by regulators in the various U.S. jurisdictions.

Due to differences in methodology between SAP and U.S. GAAP, the values for assets, liabilities and equity reflected in financial statements prepared in accordance with U.S. GAAP are materially different from those reflected in financial statements prepared under SAP.

Regulation of investments

Each of our U.S. insurers is subject to Insurance Laws that require diversification of its investment portfolio and which limit the proportion of investments in different asset categories. Assets invested contrary to such regulatory limitations must be treated as non-admitted assets for purposes of measuring surplus, and, in some instances, regulations require divestiture of such non-complying investments. We believe the investments made by our U.S. insurers comply with these Insurance Laws.

Federal regulation of insurance products

Most of our variable annuity products, some of our fixed guaranteed products, and all of our variable life insurance products, as well as our FABNs issued as part of our registered notes program are securities within the meaning of federal and state securities laws, are registered under the Securities Act of 1933 and are subject to regulation by the SEC. See Other Laws and Regulations Securities regulation. These products may also be indirectly regulated by FINRA as a result of FINRA s regulation of broker/dealers and may be regulated by state securities authorities. Federal and state securities regulation similar to that discussed below under Other Laws and Regulations Securities regulation affects investment advice and sales and related activities with respect to these products. U.S. mortgage products and insurers are also subject to federal regulation discussed below under Mortgage Insurance. In addition, although the federal government does not comprehensively regulate the business of insurance, federal legislation and administrative policies in several areas, including taxation, financial services regulation, and pension and welfare benefits regulation, can also significantly affect the insurance industry.

Dodd-Frank Act and other federal initiatives

Although the federal government generally does not directly regulate the insurance business, federal initiatives often, and increasingly, have an impact on the business in a variety of ways, including limitations on antitrust immunity, tax incentives for lifetime annuity payouts, simplification bills affecting tax-advantaged or tax-exempt savings and retirement vehicles, and proposals to modify the estate tax. In addition, various forms of direct federal regulation of insurance have been proposed in recent years.

In July 2010, the Dodd-Frank Wall Street Reform and Consumer Protection Act (the Dodd-Frank Act) was enacted and signed into law. The Dodd-Frank Act made extensive changes to the laws regulating financial services firms and requires various federal agencies to adopt a broad range of new implementing rules and regulations, many of which have begun to take effect. Federal agencies have been given significant discretion in drafting the rules and regulations that will implement the Dodd-Frank Act. In addition, this legislation mandated multiple studies and reports for Congress, which could in some cases result in additional legislative or regulatory action.

Among other provisions, the Dodd-Frank Act provides for a new framework of regulation of over-the-counter (OTC) derivatives markets which requires us to clear certain types of derivative transactions through clearing organizations. In mid-2013, we became subject to the clearing requirement which requires us to post highly liquid securities as initial margin and have cash available to meet daily variation margin demands for most of our new interest rate derivative transactions. The need for initial and variation margin requires us to hold additional liquid, lower-yielding securities as well as cash in our investment portfolio. In addition, over time, we will experience additional collateral requirements for derivative transactions that are not required to be cleared. Beginning in mid-February 2014, certain derivative transactions are required to be traded on swap execution facilities, regulated platforms for swap trading. Our derivatives activity is subject to greater transparency due to heightened reporting requirements. As a result of all of these changes, we may have to alter the way we use derivatives in the future. The Dodd-Frank Act also authorizes the SEC to adopt regulations that could impose heightened standards of care on sellers of variable or other registered products, which could adversely affect sales of and reduce margins on these products.

In the case of our U.S. mortgage insurance business, the Dodd-Frank Act requires lenders to retain some of the risk associated with mortgage loans that they sell or securitize, unless the mortgage loans are qualified residential mortgages or unless the securitization or security is partially or fully exempted by regulations to be promulgated. The Dodd-Frank Act provides that the definition of qualified residential mortgages will be determined by regulators, with consideration to be given, among other things, to the presence of mortgage insurance. The legislation also prohibits a creditor from making a residential mortgage loan unless the creditor makes a reasonable and good faith determination that, at the time the loan is consummated, the consumer has a reasonable ability to repay the loan. In addition, the Dodd-Frank Act created the CFPB, which regulates certain aspects of the offering and provision of consumer financial products or services but not the business of insurance. In January 2014, CFPB rules implementing the ability-to-repay and qualified mortgage standards contained in the Dodd-Frank Act went into effect. The rules set requirements for how mortgage lenders can demonstrate that they have effectively considered the consumer s ability to repay a mortgage loan. In addition, the rules clarify when a mortgage may be classified as a qualified mortgage and when a lender is eligible for a safe harbor as a presumption that the lender has complied with the ability-to-repay requirements. We expect the rules to have a positive impact on the credit quality of mortgage loans which may benefit our delinquency rates but the rule may have the negative impact of reducing the number of loans originated and therefore available for the mortgage insurance market. The CFPB may issue additional rules or regulations that affect our U.S. mortgage insurance business and may assert jurisdiction over regulatory or enforcement matters in lieu of or in addition to the existing jurisdiction of other federal or state agencies.

The Dodd-Frank Act also establishes a Financial Stability Oversight Council (FSOC), which is authorized to subject non-bank financial companies, which may include insurance companies, deemed systemically significant to stricter prudential standards and other requirements and to subject such companies to a special orderly liquidation process outside the federal Bankruptcy Code, administered by the Federal Deposit Insurance

44

Corporation. In April 2012, FSOC adopted final rules for evaluating whether a non-bank financial company should be designated as systemically significant. We have not currently been designated as systemically significant by FSOC but this determination could change in the future. Insurance company subsidiaries of systemically significant companies would remain subject to liquidation and rehabilitation proceedings under state law, although the FSOC is authorized to direct that such a proceeding be commenced against the insurer under state law. Systemically significant companies are also required to prepare resolution plans, so-called living wills, that set out how they could most efficiently be liquidated if they endangered the U.S. financial system or the broader economy. Insurance companies that are found to be systemically significant are permitted, in some circumstances, to submit abbreviated versions of such plans. Existing and proposed rules regarding heightened prudential standards for systemically significant companies would impose new capital, liquidity, counterparty credit exposure and governance standards, and they would also subject such companies to restrictions on their activities and management if they appear to be at risk of liquidation. There are no exceptions for insurance companies in these regulations. FSOC s potential recommendation of measures to address systemic financial risk could affect our insurance operations as could a future determination that we or our counterparties are systemically significant.

The Dodd-Frank Act establishes a Federal Insurance Office (FIO) within the Department of the Treasury. While not having a general supervisory or regulatory authority over the business of insurance, the director of this office will perform various functions with respect to insurance, including serving as a non-voting member of the FSOC and making recommendations to the FSOC regarding insurers to be designated for more stringent regulation. In December 2013, FIO issued a report on alternatives to modernize and improve the system of insurance regulation in the United States, including by increasing national uniformity through either a federal charter or effective action by the states, in particular recommending federal standards and oversight regulations for mortgage insurers. If adopted, we cannot predict what effect, if any, such standards and regulations may have on our U.S. mortgage insurance business.

The Dodd-Frank Act imposes new restrictions on the sponsorship of and investment in private equity funds and hedge funds by companies that are affiliated with an insured depository institution. While we are not affiliated with such an institution or with anyone who is, these restrictions may affect the value and salability of any interest we may have in such funds.

A Residential Mortgage-Backed Securities Working Group was formed in 2012 under President Obama s Financial Fraud Enforcement Task Force to investigate misconduct contributing to the financial crisis through the pooling and sale of residential mortgage-backed securities. The principal focus of this Working Group has been directed at enforcement actions against issuers and servicers of mortgage-backed securities. As the activities of this Working Group are ongoing, we cannot predict what impact, if any, this Working Group may have on the mortgage insurance industry in general and our business in particular.

We cannot predict the requirements of all of the regulations adopted under the Dodd-Frank Act, the effect such legislation or regulations will have on financial markets generally, or on our businesses specifically, the additional costs associated with compliance with such regulations or legislation, or any changes to our operations that may be necessary to comply with the Dodd-Frank Act and the regulations thereunder, any of which could have a material adverse effect on our business, results of operations, cash flows or financial condition. We also cannot predict whether other federal initiatives will be adopted or what impact, if any, such initiatives, if adopted as laws, may have on our business, financial condition or results of operations.

Changes in tax laws

Changes in tax laws that took effect in 2013 could make some of our products more or less attractive to consumers. For example, the American Taxpayer Relief Act of 2012 made permanent the federal estate tax exclusion amount of \$5 million, as adjusted for inflation, but increased the maximum tax rate to 40% from 35%. The legislation also made permanent the prior law provision which permits a surviving spouse to succeed to any

45

unused federal estate tax exclusion amount of the deceased spouse. This permits the beneficiary of a survivorship life policy to receive a larger death benefit free of estate tax on the second spouse s death than would have been allowed under prior law, potentially making such policies more attractive to affluent customers. However, since our policyholders are generally not high net worth individuals who would be subject to the estate tax, we believe that these developments will have little effect on current sales of our life insurance products. The legislation also increases the maximum tax rate on ordinary income, capital gains and dividends for unmarried individuals (other than heads of households and surviving spouses) with taxable income over \$400,000 and married joint filers and surviving spouses with taxable income over \$450,000 (also indexed for inflation), which provides incentive for affected investors to buy our fixed deferred annuity products. The tax provision allowing a limited itemized deduction for qualified mortgage insurance expired on December 31, 2013. We do not expect that the expiration of this provision will have a material impact on our U.S. mortgage insurance business.

U.K. Insurance Regulation

General

Insurance and reinsurance businesses in the United Kingdom are authorized by the Prudential Regulatory Authority (PRA), and regulated by the PRA and the Financial Conduct Authority (FCA). The PRA is responsible for prudential regulation of banks and insurers, building societies, credit unions and major investment firms, while the FCA is responsible for the conduct of business regulation and the wholesale and retail markets and the authorization of other financial services businesses. The PRA has authorized certain of our U.K. subsidiaries to effect and carry out contracts of insurance in the United Kingdom. Insurers authorized by the PRA in the United Kingdom are generally able to operate throughout the European Union, subject to satisfying certain PRA and FCA requirements and, in some cases, additional local regulatory provisions. Certain of our U.K. subsidiaries operate in other European Union member states through establishment of branch offices.

Supervision

The PRA has adopted a risk-based approach to the supervision of insurers whereby it periodically performs a formal risk assessment of insurance companies or groups conducting business in the United Kingdom. After each risk assessment, the PRA will inform the insurer of its views on the insurer s risk profile, including details of remedial action the PRA requires and the likely consequences of not taking such actions. The FCA also supervises the management of insurance companies through the approved persons regime, which requires insurance companies to obtain FCA approval for any person who performs certain specified controlled functions for or in relation to a regulated entity.

In addition, the FCA supervises the sale of general insurance, including certain lifestyle protection and mortgage insurance products. Under FCA rules, persons involved in the sale of general insurance (including insurers and distributors) are prohibited from offering or accepting any inducement in connection with the sale of general insurance that is likely to conflict materially with their duties to insureds. Although the rules do not generally require disclosure of broker compensation, the insurer or distributor must disclose broker compensation at the insured s request.

The PRA and FCA were created in April 2013, replacing the Financial Services Authority which previously regulated both prudential and conduct matters.

Solvency requirements

Under PRA rules, insurers must maintain a minimum amount of capital resources for solvency purposes at all times, the calculation of which depends on the type of risk insured, amount of premiums received, and the type, amount and claims history of the insurer. Failure to maintain the required minimum amount of capital

46

resources is one of the grounds on which the PRA may exercise its wide powers of intervention. In addition, an insurer that is part of a group is required to perform and submit to the PRA a capital resources calculation return in respect of the following:

The solvency capital resources available to the U.K. insurer s European group defined by reference to the U.K. insurer s ultimate parent company domiciled in the European Economic Area.

The solvency capital resources available to the U.K. insurer s worldwide group defined by reference to the U.K. insurer s ultimate parent company domiciled outside the European Economic Area. This requirement is only a reporting requirement.

There will be fundamental changes to the existing solvency capital regime for all insurers and reinsurers operating in Europe as a result of the introduction of the Solvency II directive. Currently, it is expected to become effective on January 1, 2016. At this stage, it is not possible to predict the impact these changes will have on our operations.

Restrictions on dividend payments

The U.K. Companies Act 2006 prohibits U.K. companies from making a distribution such as a dividend to their stockholders unless they have profits available for distribution, the determination of which is based on the company s audited accumulated realized profits (so far as not previously utilized by distribution) less its accumulated realized losses (so far as not previously written off).

Intervention and enforcement

The PRA and FCA have extensive powers to intervene in the affairs of an insurer or authorized person and has the power, among other things, to enforce and take disciplinary measures in respect of breaches of its rules. Such powers include the power to vary or withdraw any authorizations.

Bermuda Insurance Regulation

The Bermuda Monetary Authority (the BMA) regulates all financial institutions operating in or from Bermuda, including our Bermudian captive insurance companies. Specific regulation varies in Bermuda depending on whether the insurance company has been granted a long-term business license or a general business license and by the class under which each company falls within such licenses. Regardless of license or class, all companies are required to maintain minimum capital and surplus levels and minimum solvency standards and are subject to auditing and reporting requirements.

Under Bermuda s Insurance Act 1978, in addition to the ability to pay dividends from retained earnings subject to certain procedures and compliance with applicable financial margins, Bermuda insurance companies may distribute up to 15% of their total paid-in or contributed capital without the prior approval of the BMA. Insurance companies may apply to the BMA to make distributions in excess of such level.

In recent years, the BMA has adopted new solvency regulations and certain other regulations to enhance its governance and disclosure requirements for insurance companies. The BMA has indicated that such requirements have been proposed in order for Bermuda to achieve consistency with changes being developed by other leading insurance regulators worldwide, and in so doing achieve equivalence with the Solvency II directive. Each of our Bermudian captive insurance companies meet or exceed the new minimum solvency requirements that have been adopted in Bermuda. During 2013, the BMA finalized and adopted various regulations enhancing its governance and disclosure requirements, which requirements did not have a material effect on our Bermudian captive insurance companies business, financial condition or results of operations. However, the BMA continues to propose revisions to its solvency, governance and reporting regulations and we cannot be certain of the impact these revisions may have on our Bermudian captive insurance companies or the impact, if any, on our business, financial condition or results of operations. The BMA s efforts to adopt these revisions are generally proceeding independently of the implementation timeline of the Solvency II directive in Europe.

Mortgage Insurance Regulation

State regulation

General

Mortgage insurers generally are limited by Insurance Laws to directly writing only mortgage insurance business to the exclusion of other types of insurance. Mortgage insurers are not subject to the NAIC s RBC requirements but certain states and other regulators impose another form of capital requirement on mortgage insurers requiring maintenance of a risk-to-capital ratio not to exceed 25:1. GEMICO, our primary U.S. mortgage insurance subsidiary, had a risk-to-capital ratio of 19.3:1 as of December 31, 2013, compared with a risk-to-capital ratio of 36.9:1 as of December 31, 2012. If one of our U.S. mortgage insurance subsidiaries that may be writing business in a particular state fails to maintain that state s required minimum capital level, we would generally be required to stop writing new business immediately in the state until the insurer re-establishes the required regulatory level of capital or receives a waiver of such requirement from the state s insurance regulator or, alternatively, until we establish an alternative source of underwriting capacity such as an affiliated insurer which meets state regulatory capital-related requirements and has been approved as an eligible mortgage guaranty insurer by the GSEs.

Beginning in 2010 through April 2013, GEMICO exceeded regulatory risk-to-capital levels and operated pursuant to regulatory forbearance (typically in the form of a waiver or the regulatory equivalent thereof) or we instead operated through affiliated insurers that met applicable state regulatory requirements and where we had obtained GSE approval of the affiliates as eligible insurers (subject to specified conditions). As of April 30, 2013, GEMICO returned to compliance with the maximum state regulatory risk-to-capital ratio of 25:1, and accordingly, does not currently face the associated limitations on its ability to write new business. As of December 31, 2013, GEMICO remains in compliance with applicable state regulatory capital-related requirements, and as of January 20, 2014, all new business is being written out of GEMICO. Of those waivers and approvals previously relied upon by GEMICO, four state waivers do not expire until July 31, 2014; however, two state waivers expired by their terms on December 31, 2013, and each GSE s approval in connection with the use of an alternative affiliated insurer (and the limitations imposed on the business contained therein) also expired by their respective terms on December 31, 2013. While it is our expectation that our U.S. mortgage insurance subsidiaries will continue to meet their regulatory capital requirements, should GEMICO in the future exceed required risk-to-capital levels, we would pursue required regulatory and GSE forbearance and approvals or pursue approval for the utilization of alternative insurance vehicles. However, there can be no assurance if, and on what terms, such forbearance and approvals may be obtained.

During 2012, the NAIC established a Mortgage Guaranty Insurance Working Group (the MGIWG) to determine and make recommendations to the NAIC s Financial Condition Committee as to what, if any, changes to make to the solvency and other regulations relating to mortgage guaranty insurers. In December 2013, the MGIWG published a draft of proposed amendments of the NAIC s Mortgage Guaranty Insurers Model Act (the MGI Model) and solicited comments on the proposed amendments. The proposed amendments of the MGI Model relate to, among other things: (i) capital and reserve standards, including increased minimum capital and surplus requirements, mortgage guaranty-specific risk-based capital standards, dividend restrictions and contingency and premium deficiency reserves; (ii) limitations on the geographic concentration of mortgage guaranty risk, including state-based limitations; (iii) restrictions on mortgage insurers investments in notes secured by mortgages; (iv) prudent underwriting standards and formal underwriting guidelines to be approved by the insurer s board; (v) the establishment of formal, internal Mortgage Guaranty Quality Control Programs with respect to in-force business; (vi) prohibitions on reinsurance with bank captive reinsurers; and (vii) incorporation of an NAIC Mortgage Guaranty Insurance Standards Manual. At this time we cannot predict the outcome of this process, the effect changes, if any, will have on the mortgage guaranty insurance market generally, or on our businesses specifically, the additional costs associated with compliance with any such changes, or any changes to our operations that may be necessary to comply, any of which could have a material adverse effect on our business, results of operations, cash flows or financial condition. We also

48

Table of Contents

cannot predict whether other regulatory initiatives will be adopted or what impact, if any, such initiatives, if adopted as laws, may have on our business, financial condition or results of operations.

Reserves

Insurance Laws require our U.S. mortgage insurers to establish a special statutory contingency reserve in their statutory financial statements to provide for losses in the event of significant economic declines. Annual additions to the statutory contingency reserve must equal 50% of net earned premiums as defined by Insurance Laws. These contingency reserves generally are held until the earlier of (i) the time that loss ratios exceed 35% or (ii) 10 years, although regulators have granted discretionary releases from time to time. This reserve reduces the policyholder surplus of our U.S. mortgage insurers, and therefore, their ability to pay dividends to us. Since the loss ratio of our U.S. mortgage insurers exceeded 35% in 2013, the regulator granted us approval to release a portion of the statutory contingency reserve in accordance with prescribed Insurance Laws. As a result, the statutory contingency reserve for our U.S. mortgage insurers was approximately \$59 million as of December 31, 2013.

Federal regulation

In addition to federal laws directly applicable to mortgage insurers, the laws and regulations applicable to mortgage originators and lenders, purchasers of mortgage loans such as Freddie Mac and Fannie Mae, and governmental insurers such as the FHA and VA indirectly affect mortgage insurers. For example, changes in federal housing legislation and other laws and regulations that affect the demand for private mortgage insurance may have a material effect on private mortgage insurers. Legislation or regulation that increases the number of people eligible for FHA or VA mortgages could have a materially adverse effect on our ability to compete with the FHA or VA.

The Homeowners Protection Act provides for the automatic termination, or cancellation upon a borrower s request, of private mortgage insurance upon satisfaction of certain conditions. The Homeowners Protection Act applies to owner-occupied residential mortgage loans regardless of lien priority and to borrower-paid mortgage insurance closed after July 29, 1999. FHA loans are not covered by the Homeowners Protection Act. Under the Homeowners Protection Act, automatic termination of mortgage insurance would generally occur once the loan-to-value ratio reaches 78%. A borrower generally may request cancellation of mortgage insurance once the actual payments reduce the loan balance to 80% of the home s original value. For borrower-initiated cancellation of mortgage insurance, the borrower must have a good payment history as defined by the Homeowners Protection Act.

The Real Estate Settlement and Procedures Act of 1974 (RESPA) applies to most residential mortgages insured by private mortgage insurers. Mortgage insurance has been considered in some cases to be a settlement service for purposes of loans subject to RESPA. Subject to limited exceptions, RESPA precludes us from providing services to mortgage lenders free of charge, charging fees for services that are lower than their reasonable or fair market value, and paying fees for services that others provide that are higher than their reasonable or fair market value. In addition, RESPA prohibits persons from giving or accepting any portion or percentage of a charge for a real estate settlement service, other than for services actually performed. Although many states prohibit mortgage insurers from giving rebates, RESPA has been interpreted to cover many non-fee services as well. Mortgage insurers and their customers are subject to the possible sanctions of this law, which may be enforced by the CFPB, state insurance departments, state attorneys general and other enforcement authorities.

The Equal Credit Opportunity Act (ECOA) and the Fair Credit Reporting Act (FCRA) also affect the business of mortgage insurance in various ways. ECOA, for example, prohibits discrimination against certain protected classes in credit transactions. FCRA governs the access and use of consumer credit information in credit transactions and requires notices to consumers in certain circumstances.

49

Table of Contents

Most originators of mortgage loans are required to collect and report data relating to a mortgage loan applicant s race, nationality, gender, marital status and census tract to the U.S. Department of Housing and Urban Development Administration (HUD) or the Federal Reserve under the Home Mortgage Disclosure Act of 1975 (HMDA). The purpose of HMDA is to detect possible impermissible discrimination in home lending and, through disclosure, to discourage such discrimination. Mortgage insurers are not required to report HMDA data although, under the laws of several states, mortgage insurers currently are prohibited from discriminating on the basis of certain classifications. Mortgage insurers, through Mortgage Insurance Companies of America, voluntarily submit to the Federal Financial Institutions Examinations Council data on loans submitted for insurance like that required for most mortgage lenders under HMDA.

International regulation

Canada

The Office of the Superintendent of Financial Institutions (OSFI) provides oversight to all federally incorporated financial institutions, including our Canadian mortgage insurance companies, which are indirect wholly-owned subsidiaries of Genworth Canada. In June 2012, OSFI was given oversight responsibility for CMHC, our main competitor. OSFI does not have enforcement powers over market conduct issues in the insurance industry, which are a provincial responsibility. The Bank Act, Insurance Companies Act and Trust and Loan Companies Act prohibit Canadian banks, trust companies and insurers from extending mortgage loans where the loan value exceeds 80% of the property s value, unless mortgage insurance is obtained in connection with the loan. As a result, all mortgages issued by these financial institutions with a loan-to-value ratio exceeding 80% must be insured by a qualified insurer or CMHC. Legislation became effective in Canada in 2010 that, among other things, amended these statutes to prohibit such financial institutions from charging borrowers amounts for mortgage insurance that exceed the lender s actual costs and impose disclosure obligations in respect of mortgage insurance.

PRMHIA came into force on January 1, 2013 and terminates our pre-existing guarantee agreement with the government. Under PRMHIA, the Canadian government guarantees the benefits payable under mortgage insurance policies, less 10% of the original principal amount of an insured loan, in the event that we fail to make claim payments with respect to that loan because of insolvency. We pay the Canadian government a risk fee for this guarantee. Because banks are not required to maintain regulatory capital on an asset backed by a sovereign guarantee, our 90% sovereign guarantee permits lenders purchasing our mortgage insurance to reduce their regulatory capital charges for credit risks on mortgages by 90%. As a result of the elimination of the guarantee fund, we are required to hold higher regulatory capital under PRMHIA and the Insurance Companies Act of Canada. However, the increase in required capital was predominantly offset by the increase in available capital that results from the guarantee fund assets reverting back to us.

The Insurance Companies Act of Canada provides that dividends may only be declared by the board of directors of the Canadian insurer and paid if there are reasonable grounds to believe that the payment of the dividend would not cause the insurer to be in violation of its minimum capital and liquidity requirements. Also, we are required to notify OSFI at least 15 days prior to the dividend payment date.

As a public company that is traded on the Toronto Stock Exchange (the TSX), Genworth Canada is subject to securities laws and regulation in each province in Canada, as well as the reporting requirements of the TSX.

Australia

APRA regulates all ADIs in Australia and life, general and mortgage insurance companies. APRA s license conditions require Australian mortgage insurers to be monoline insurers, which are insurers offering just one type of insurance product. APRA s regulations apply to individual licensed insurers and to the relevant Australian-based holding company and group.

50

Table of Contents

APRA also sets minimum capital levels and monitors corporate governance requirements, including our risk management strategy. In this regard, APRA reviews our management, controls, processes, reporting and methods by which all risks are managed, including an annual financial condition report and an annual report on insurance liabilities by an appointed actuary. APRA also requires us to submit our risk management strategy and reinsurance management strategy, which outlines our use of reinsurance in Australia, annually and more frequently if there are material changes.

In setting minimum capital levels for mortgage insurers, APRA requires them to ensure they have sufficient capital to withstand a hypothetical three-year stress loss scenario defined by APRA. These regulations include increased mortgage insurers—capital requirements for insured loans that are considered to be non-standard. APRA also imposes quarterly reporting obligations on mortgage insurers with respect to risk profiles, reinsurance arrangements and financial position.

During 2010, APRA issued detailed proposals to revise the capital requirements for all insurers it regulates. Following receipt of feedback from the industry, including quantitative analyses from market participants, APRA published updated proposals in March and December 2011. In October 2012, APRA issued revised prudential and reporting standards which became effective on January 1, 2013. The new standards have not led to a material change in the minimum regulatory capital requirements for our business.

In addition, APRA determines the capital requirements for ADIs and has reduced capital requirements for certain ADIs that insure residential mortgages with an acceptable mortgage insurer for all non-standard mortgages and for standard mortgages with loan-to-value ratios above 80%. APRA is regulations currently set out a number of circumstances in which a loan may be considered to be non-standard from an ADI is perspective. The capital levels for Australian internal ratings-based ADIs are determined by their APRA-approved internal ratings-based models, which may or may not allocate capital credit for LMI. We believe that APRA and the internal ratings-based ADIs have not yet finalized internal models for residential mortgage risk, so we do not believe that the internal ratings-based ADIs currently benefit from a reduction in their capital requirements for mortgages covered by mortgage insurance. APRA rules also provide that LMI on a non-performing loan (90 days plus arrears) protects most ADIs from having to increase the regulatory capital on the loan to a risk-weighting of 100%. These regulations include a definition of an acceptable mortgage insurer and eliminate the reduced capital requirements for ADIs in the event that the mortgage insurer has contractual recourse to the ADI or a member of the ADI is consolidated group.

In December 2010, the Australian government announced a series of banking reforms designed to promote greater competition in the Australian banking industry. One key aspect of the proposals involved boosting consumer flexibility to transfer deposits and mortgages. In particular, the Australian government announced that it would consider instructing the Australian treasury department to accelerate the development of potential frameworks to transfer LMI policies between lenders and introduce a central registry for mortgages. Currently, LMI policies are not transportable between lenders and are issued to a particular lender in respect of a particular loan. The Australian government announced on August 21, 2011 that it did not intend to make LMI portable but rather to seek the introduction of a LMI Key Fact Sheet which lenders will be required to give to borrowers. The LMI Key Fact sheet will be designed to help home buyers understand the costs and benefits of mortgage insurance when taking out a home loan. The final LMI Key Fact Sheet implementing regulations have not been promulgated by the government. We are unaware of when, or if, the final regulations will be promulgated. In our Australian mortgage insurance business, we offer rebate options to lenders whereby up to 40% of the premium is refunded if the loan is discharged in the first year, decreasing to 20% in the second year of the mortgage, although many lenders elect to take a non-refundable option in order to receive a lower overall premium structure.

APRA has the power to impose restrictions on our ability to declare and pay dividends based on a number of factors, including the impact on our minimum regulatory capital ratio.

51

United Kingdom and Europe

The United Kingdom is a member of the European Union and applies the harmonized system of regulation set out in the European Union regulations and directives. Our authorization to provide mortgage insurance in the United Kingdom enables us to offer our products in all the European Union member states, subject to certain regulatory requirements of the PRA and FCA and, in some cases, local regulatory requirements. We can provide mortgage insurance only in the classes for which we have authorization under applicable regulations and must maintain required risk and capital reserves. We are also subject to the oversight of other regulatory agencies in other countries throughout Europe where we do business. For more information about U.K. insurance regulation that affects our mortgage subsidiaries that operate in the United Kingdom, see U.K. Insurance Regulation.

Other Non-U.S. Insurance Regulation

We operate in a number of countries around the world in addition to the United States, Canada, Australia, the United Kingdom and Bermuda. Generally, our subsidiaries (and in some cases our branches) conducting business in these countries must obtain licenses from local regulatory authorities and satisfy local regulatory requirements, including those relating to rates, forms, capital, reserves and financial reporting.

Other Laws and Regulations

Securities regulation

Certain of our U.S. subsidiaries and certain policies, contracts and services offered by them, are subject to regulation under federal and state securities laws and regulations of the SEC, state securities regulators and FINRA. Most of our insurance company separate accounts are registered under the Investment Company Act of 1940. Most of our variable annuity contracts and all of our variable life insurance policies, as well as our FABNs issued by one of our U.S. subsidiaries as part of our registered notes program are registered under the Securities Act of 1933. One of our U.S. subsidiaries is registered and regulated as a broker/dealer under the Securities Exchange Act of 1934 and is a member of, and subject to regulation by FINRA, as well as by various state and local regulators. The registered representatives of our broker/dealer are also regulated by the SEC and FINRA and are subject to applicable state and local laws.

These laws and regulations are primarily intended to protect investors in the securities markets and generally grant supervisory agencies broad administrative powers, including the power to limit or restrict the conduct of business for failure to comply with such laws and regulations. In such event, the possible sanctions that may be imposed include suspension of individual employees, limitations on the activities in which the broker/dealer may engage, suspension or revocation of the investment adviser or broker/dealer registration, censure or fines. We may also be subject to similar laws and regulations in the states and other countries in which we offer the products described above or conduct other securities-related activities.

Certain of our U.S. subsidiaries also sponsor and manage investment vehicles that rely on certain exemptions from registration under the Investment Company Act of 1940 and the Securities Act of 1933. Nevertheless, certain provisions of the Investment Company Act of 1940 and the Securities Act of 1933 apply to these investment vehicles and the securities issued by such vehicles in certain circumstances. The Investment Company Act of 1940, the Securities Exchange Act of 1934 and the Securities Act of 1933, including the rules and regulations promulgated thereunder, are subject to change, which may affect our U.S. subsidiaries that sponsor and manage such investment vehicles.

The SEC, FINRA, state attorneys general, other federal offices and the New York Stock Exchange may conduct periodic examinations, in addition to special or targeted examinations of us and/or specific products. These examinations or inquiries may include, but are not necessarily limited to, product disclosures and sales issues, financial and accounting disclosure and operational issues. Often examinations are sweep exams whereby the regulator reviews current issues facing the financial or insurance industry as a whole.

52

Environmental considerations

As an owner and operator of real property, we are subject to extensive U.S. federal and state and non-U.S. environmental laws and regulations. Potential environmental liabilities and costs in connection with any required remediation of such properties is also an inherent risk in property ownership and operation. In addition, we hold equity interests in companies, and have made loans secured by properties, that could potentially be subject to environmental liabilities. We routinely have environmental assessments performed with respect to real estate being acquired for investment and real property to be acquired through foreclosure. We cannot provide assurance that unexpected environmental liabilities will not arise. However, based upon information currently available to us, we believe that any costs associated with compliance with environmental laws and regulations or any remediation of such properties will not have a material adverse effect on our business, financial condition or results of operations.

ERISA considerations

We provide certain products and services to employee benefit plans that are subject to the Employee Retirement Income Security Act of 1974 (ERISA) or the Internal Revenue Code. As such, our activities are subject to the restrictions imposed by ERISA and the Internal Revenue Code, including the requirement under ERISA that fiduciaries must perform their duties solely in the interests of ERISA plan participants and beneficiaries, and fiduciaries may not cause or permit a covered plan to engage in certain prohibited transactions with persons who have certain relationships with respect to such plans. The applicable provisions of ERISA and the Internal Revenue Code are subject to enforcement by the U.S. Department of Labor, the Internal Revenue Service (IRS) and the Pension Benefit Guaranty Corporation.

USA PATRIOT Act

The USA PATRIOT Act of 2001 (the Patriot Act), enacted in response to the terrorist attacks on September 11, 2001, contains anti-money laundering and financial transparency laws and mandates the implementation of various new regulations applicable to broker/dealers and other financial services companies including insurance companies. The Patriot Act seeks to promote cooperation among financial institutions, regulators and law enforcement entities in identifying parties who may be involved in terrorism or money laundering. Anti-money laundering laws outside of the United States contain similar provisions. The increased obligations of financial institutions to identify their customers, watch for and report suspicious transactions, respond to requests for information by regulatory authorities and law enforcement agencies, and share information with other financial institutions, require the implementation and maintenance of internal practices, procedures and controls. We believe that we have implemented, and that we maintain, appropriate internal practices, procedures and controls to enable us to comply with the provisions of the Patriot Act. Certain additional requirements became applicable under the Patriot Act in May 2006 through a U.S. Treasury regulation which required that certain insurers have anti-money laundering compliance plans in place. We believe our internal practices, procedures and controls comply with these requirements.

Privacy of consumer information

U.S. federal and state laws and regulations require financial institutions, including insurance companies, to protect the security and confidentiality of consumer financial information and to notify consumers about the companies policies and practices relating to their collection and disclosure of consumer information and their policies relating to protecting the security and confidentiality of that information. Similarly, federal and state laws and regulations also govern the disclosure and security of consumer health information. In particular, regulations promulgated by the U.S. Department of Health and Human Services and the Federal Trade Commission regulate the disclosure and use of protected health information by health insurers and others, the physical and procedural safeguards employed to protect the security of that information, including certain notice requirements in the event of security breaches, and the electronic transmission of such information. Congress and state legislatures are expected to consider additional legislation relating to privacy and other aspects of consumer information.

53

In Europe, the collection and use of personal information is subject to strict regulation. The European Union s Data Protection Directive establishes a series of privacy requirements that European Union member states are obliged to enact into their national legislation. Certain European Union countries have additional national law requirements regarding the use of private data. Other European countries that are not European Union member states have similar privacy requirements in their national laws. These requirements generally apply to all businesses, including insurance companies. In general, companies may process personal information only if consent has been obtained from the individuals concerned or if certain other conditions are met. These other requirements include the provision of notice to customers and other persons concerning how their personal information is used and disclosed, limitations on the transfer of personal information to countries outside the European Union, registration with the national privacy authorities, where applicable, and the use of appropriate information security measures against the access or use of personal information by unauthorized persons. Similar laws and regulations protecting the security and confidentiality of consumer and financial information are also in effect in Canada, Australia and other countries in which we operate.

Employees

As of December 31, 2013, we had approximately 5,000 full-time and part-time employees. We believe our employee relations are satisfactory.

Directors and Executive Officers

See Part III, Item 10 of this Annual Report on Form 10-K for information about our directors and executive officers.

Available Information

Our Annual Report on Form 10-K, Quarterly Reports on Form 10-Q, Current Reports on Form 8-K and amendments to those reports filed or furnished pursuant to Section 13(a) or 15(d) of the Exchange Act are available, without charge, on our website, www.genworth.com, as soon as reasonably practicable after we file such reports with the SEC. The public may read and copy any materials we file with the SEC at the SEC s Public Reference Room at 100 F Street, NE, Washington, DC 20549. The public may obtain information on the operation of the Public Reference Room by calling the SEC at 1-800-SEC-0330. Copies of our SEC filings are also available, without charge, from Genworth Investor Relations, 6620 West Broad Street, Richmond, VA 23230.

Our website also includes the charters of our Audit Committee, Nominating and Corporate Governance Committee, Legal and Public Affairs Committee, and Management Development and Compensation Committee, any key practices of these committees, our Governance Principles, and our company s code of ethics. Copies of these materials also are available, without charge, from Genworth Investor Relations, at the above address. Within the time period required by the SEC and the New York Stock Exchange, we will post on our website any amendment to our code of ethics and any waiver applicable to any of our directors, executive officers or senior financial officers.

On June 6, 2013, our President and Chief Executive Officer certified to the New York Stock Exchange that he was not aware of any violation by us of the New York Stock Exchange s corporate governance listing standards.

Transfer Agent and Registrar

Our Transfer Agent and Registrar is Computershare Shareowner Services LLC, P.O. Box 30170, College Station, TX 77842-3170. Telephone: 866-229-8413; 201-680-6578 (outside the United States and Canada may call collect); and 800-231-5469 (for hearing impaired).

54

Item 1A. Risk Factors

You should carefully consider the following risks. These risks could materially affect our business, results of operations or financial condition, cause the trading price of our common stock to decline materially or cause our actual results to differ materially from those expected or those expressed in any forward-looking statements made by us or on our behalf. These risks are not exclusive, and additional risks to which we are subject include, but are not limited to, the factors mentioned under Cautionary note regarding forward-looking statements and the risks of our businesses described elsewhere in this Annual Report on Form 10-K for the year ended December 31, 2013.

Risks Relating to Our Businesses

Downturns and volatility in global economies and equity and credit markets could materially adversely affect our business and results of operations.

Our results of operations are materially affected by the state of the global economies in which we operate and conditions in the capital markets we access. Factors such as high unemployment, low consumer spending, low business investment, high government spending, the volatility and strength of the global capital markets, and inflation all affect the business and economic environment and, ultimately, the amount and profitability of our business. The recessionary state and the volatility of many economies have fueled uncertainty and downturns in global mortgage markets and have contributed to increased volatility in our business and results of operations. This uncertainty and volatility has impacted, and may impact in the future, the demand for certain financial and insurance products. As a result, we may experience an elevated incidence of claims and lapses or surrenders of policies, and some of our policyholders may choose to defer paying insurance premiums or stop paying insurance premiums altogether.

Rising unemployment or underemployment rates can negatively impact a borrower s ability to pay his or her mortgage, thereby increasing the likelihood that we could incur additional losses in our mortgage insurance businesses. We set loss reserves for our mortgage insurance businesses based in part on expected claims and delinquency cure rate patterns. These expectations reflect our assumptions regarding unemployment and underemployment levels. If such levels are higher than those within our loss reserving assumptions, the claims frequency for our mortgage insurance businesses could be higher than we had projected. We also set prices for our lifestyle protection insurance products, including our employment-related products, based upon expected claims and payment patterns. These expectations also reflect our assumptions regarding unemployment levels. If unemployment levels are higher than our pricing assumptions, the claims frequency could be higher for our lifestyle protection insurance business than we had projected. The long-term profitability of many of these products depends upon how our actual experience compares with our pricing assumptions, with the exception of many of our monthly premium accounts, where we have the ability to re-price our in-force policies in the event of higher than anticipated unemployment-related losses.

If domestic and international equity and credit markets experience heightened volatility and turmoil, issuers that have exposure to the mortgage and credit markets would be particularly affected. These events would have an adverse effect on us, in part because we have exposure to such issuers in our investment portfolio and also because such events can influence customer behavior. In addition, given continuing economic challenges, issuers of the fixed-income securities and commercial mortgage loans that we own may default on principal and interest payments, which could cause significant declines in the value of our investment portfolio. Securities that are less liquid could also become more difficult to value and could be hard to dispose of in this economic environment.

The economic downturn has had an adverse effect on our ability to efficiently access capital markets for capital management purposes, including our ability to issue fixed and floating rate non-recourse funding obligations for purposes of supporting our term and universal life insurance products. If credit markets remain tight, this could have a continuing adverse impact on our profitability, liquidity and access to funding opportunities.

55

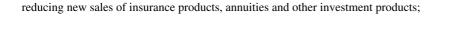
Downturns and volatility in equity markets may also cause some existing customers to withdraw cash values or reduce investments in our separate account products, which include variable annuities. In addition, if the performance of the underlying mutual funds in our separate account products experience downturns and volatility for an extended period of time, the payment of any living benefit guarantee available in certain variable annuity products may have an adverse effect on us, because more payments will be required to come from general account assets than from contractholder separate account investments. Continued equity market volatility could result in additional losses in our variable annuity products and associated hedging program, which will further challenge our ability to recover deferred acquisition costs (DAC) on these products and could lead to additional write-offs of DAC, as well as increased hedging costs.

Downturns in equity markets could also lead to an increase in liabilities associated with secondary guarantee features, such as guaranteed minimum benefits on separate account products and fixed indexed annuities, where we have equity market risk exposure.

A downgrade or a potential downgrade in our financial strength or credit ratings could result in a loss of business and adversely affect our financial condition and results of operations.

Financial strength ratings, which various rating agencies publish as measures of an insurance company s ability to meet contractholder and policyholder obligations, are important to maintaining public confidence in our products, the ability to market our products and our competitive position. Credit ratings, which rating agencies publish as measures of an entity s ability to repay its indebtedness, are important to our ability to raise capital through the issuance of debt and other forms of credit and to the cost of such financing.

Over the last several years, the ratings of our holding company and several of our insurance companies have been downgraded and/or put on review for potential downgrade on various occasions. A ratings downgrade or review could occur (and have occurred) for a variety of reasons, including reasons specifically related to our company, generally related to our industry or the broader financial services industry or as a result of changes by the rating agencies in their methodologies or rating criteria. A negative outlook on our ratings or a downgrade in any of our financial strength or credit ratings, the announcement of a potential downgrade or review, or customer concerns about the possibility of a downgrade or review, could have a material adverse effect on our business, financial condition and results of operations. These direct or indirect effects could include, but are not limited to:



requiring us to modify some of our existing products or services to remain competitive, or introduce new products or services;

adversely affecting our relationships with key distributors, independent sales intermediaries and our dedicated sales specialists, including the loss of exclusivity under certain agreements with our independent sales intermediaries;

materially increasing the number or amount of policy surrenders and withdrawals by contractholders and policyholders;

requiring us to post additional collateral or terminate contracts under the terms of agreements with derivative counterparties, or to provide support in the form of collateral, capital contributions or letters of credit under the terms of certain of our reinsurance, securitization and other agreements;

adversely affecting our ability to maintain reinsurance assumed or obtain new reinsurance or obtain it on reasonable pricing terms;

adversely affecting our ability to raise capital; and

increasing our cost of borrowing.

In addition, the GSEs require maintenance of a financial strength rating by at least two out of three listed rating agencies (S&P, Fitch Ratings (Fitch) and Moody s) of at least AA- / Aa3 (as applicable) under the GSE MI Eligibility Standards; otherwise, these requirements state that additional limitations or requirements may be imposed in the case of Fannie Mae or will be imposed in the case of Freddie Mac for eligibility to insure loans purchased by the GSEs. Currently, we do not meet the ratings requirements of the GSE MI Eligibility Standards, and have remained in discussions with the GSEs. In February 2008, the GSEs temporarily suspended their ratings requirements for top tier mortgage insurers, subject to submission of an acceptable remediation plan. We have submitted remediation plans to both GSEs and to date have not been advised that either intends to impose additional requirements upon us. For the year ended December 31, 2013, the GSEs purchased the majority of the flow loans we insured in the United States. An inability to insure mortgage loans sold to the GSEs, or their transfer of our existing policies to an alternative mortgage insurer, would have a materially adverse effect on our financial condition and results of operations.

Interest rate fluctuations and levels could adversely affect our business and profitability.

Our insurance and investment products are sensitive to interest rate fluctuations and expose us to the risk that falling interest rates or credit spreads will reduce our margin or the difference between the returns we earn on the investments that support our obligations under these products and the amounts that we must pay to policyholders and contractholders. We may reduce the interest rates we credit on most of these products only at limited, pre-established intervals, and some contracts have guaranteed minimum interest crediting rates. As a result, historically low interest rates over the last few years have adversely impacted, and may continue to adversely impact, our business and profitability.

During periods of increasing market interest rates, we may offer higher crediting rates on interest-sensitive products, such as universal life insurance and fixed annuities, and we may increase crediting rates on in-force products to keep these products competitive. In addition, rapidly rising interest rates may cause increased policy surrenders, withdrawals from life insurance policies and annuity contracts and requests for policy loans, as policyholders and contractholders shift assets into higher yielding investments. Therefore, increases in crediting rates, as well as surrenders and withdrawals, could have an adverse effect on our financial condition and results of operations, including the requirement to liquidate fixed-income investments in an unrealized loss position to satisfy surrenders or withdrawals.

Our life insurance, long-term care insurance and fixed annuity products, as well as our guaranteed benefits on variable annuities, also expose us to the risk of interest rate fluctuations. The pricing and expected future profitability of these products are based in part on expected investment returns. Over time, life and long-term care insurance products generally produce positive cash flows as customers pay periodic premiums, which we invest as they are received. Low interest rates increase reinvestment risk and reduce our ability to achieve our targeted investment margins and have, and may further, adversely affect the profitability of our life insurance, long-term care insurance and fixed annuity products, as well as increase hedging costs on our in-force block of variable annuity products. A low interest rate environment negatively impacts the sufficiency of our margins on both our DAC and present value of future profits (PVFP). If interest rates remain low for a prolonged period, this could result in an impairment of these assets, and may reduce funds available to pay claims, including life and long-term care insurance claims, requiring an increase in our reserve liabilities, which could be significant. In addition, certain statutory capital requirements are based on models that consider interest rates. Prolonged periods of low interest rates may increase the statutory reserves we are required to hold as well as the amount of assets and capital we must maintain to support statutory reserves.

In both the U.S. and international mortgage markets, rising interest rates generally reduce the volume of new mortgage originations. A decline in the volume of new mortgage originations would have an adverse effect on our new insurance written. Rising interest rates also can increase the monthly mortgage payments for insured homeowners with adjustable rate mortgages (ARMs) that could have the effect of increasing default rates on ARM loans, thereby increasing our exposure on our mortgage insurance policies. This is particularly relevant in our international mortgage insurance business where ARMs are the predominant mortgage product.

57

Table of Contents

Declining interest rates historically have increased the rate at which borrowers refinance their existing mortgages, thereby resulting in cancellations of the mortgage insurance covering the refinanced loans. Declining interest rates historically have also contributed to home price appreciation, which may provide borrowers in the United States with the option of cancelling their mortgage insurance coverage earlier than we anticipated when pricing that coverage. These cancellations could have an adverse effect on our results of our U.S. mortgage insurance business. Home prices underwent a period of pricing decline beginning in 2007 and continuing until recently, rendering certain borrowers of existing higher rate ARMs ineligible for refinancing. This led to higher delinquencies and foreclosures as borrowers were not able to refinance and avoid the reset higher monthly payments due under the terms of the underlying ARMs. These developments have had an adverse impact on our U.S. mortgage insurance business.

Interest rate fluctuations could also have an adverse effect on the results of our investment portfolio. During periods of declining market interest rates like over the past few years, the interest we receive on variable interest rate investments decreases. In addition, during those periods, we have had to, and in the future may have to, reinvest the cash we receive as interest or return of principal on our investments in lower-yielding high-grade instruments or in lower-credit instruments to maintain comparable returns. Issuers of fixed-income securities have also, and in the future may also decide to prepay their obligations in order to borrow at lower market rates, which exacerbates the risk that we have to invest the cash proceeds of these securities in lower-yielding or lower-credit instruments. During periods of increasing interest rates, market values of lower-yielding assets will decline. In addition, our interest rate hedges could decline which would require us to post additional collateral with our derivative counterparties.

See Part II Item 7A Quantitative and Qualitative Disclosures About Market Risk for additional information about interest rate risk.

Adverse capital and credit market conditions may significantly affect our access to capital and may affect our ability to meet liquidity or refinancing requirements in the future.

In the event market or other conditions have an adverse impact on our capital and liquidity needs, we could have to seek additional funding. We may also need to seek additional funding to refinance existing indebtedness or to build buffers and manage overall capital and risk profiles at the holding company. Funding sources could potentially include the generation of proceeds from the sale of assets (including assets in our investment portfolio, blocks of business or all or a portion of a business) or the incurrence of debt securities at the Genworth Financial or Genworth Holdings levels convertible or exchangeable into equity, with any decision to issue debt convertible or exchangeable into equity considering the degree to which such issuance would dilute current stockholders—value. All such funding sources could have adverse impacts on our financial condition, including book value, and results of operations.

The availability of additional funding will depend on a variety of factors such as market conditions, regulatory considerations, the general availability of credit, the overall availability of credit to the financial services industry, the level of activity and availability of reinsurers or acquirers of assets, our credit ratings and credit capacity and the performance of and outlook for our business. Market conditions may make it difficult to obtain funding or complete asset sales to generate additional liquidity, especially on short notice. Our access to funding may be further impaired if our credit or financial strength ratings are negatively impacted.

On September 26, 2013, we entered into a new credit agreement that provides a \$300 million multicurrency revolving credit facility, with a \$100 million sublimit for letters of credit, available on a revolving basis until September 26, 2016. Currently there is no amount outstanding under the credit facility. Our ability to borrow is subject to compliance with various financial and other covenants and conditions. We cannot be sure we will be compliant with these covenants or satisfy other conditions in the event we seek to borrow in the future.

58

Our valuation of fixed maturity, equity and trading securities include methodologies, estimations and assumptions that are subject to differing interpretations and could result in changes to investment valuations that may materially adversely affect our results of operations or financial condition.

Fixed maturity, equity and trading securities are reported at fair value on our consolidated balance sheets. They represent the majority of our total cash, cash equivalents and invested assets. Our portfolio of fixed maturity securities consists primarily of investment grade securities. Valuations include inputs and assumptions that are less observable or require greater estimation, as well as valuation methods that are more complex or require greater estimation, thereby resulting in values that are less certain and may vary significantly from the value at which the investments may be ultimately sold. The methodologies, estimates and assumptions we use in valuing our investment securities evolve over time and are subject to different interpretation (including based on developments in relevant accounting literature), all of which can lead to changes in the value of our investment securities. Rapidly changing and unanticipated credit and equity market conditions could materially impact the valuation of investment securities as reported within our consolidated financial statements, and the period-to-period changes in value could vary significantly. Decreases in value may have a material adverse effect on our results of operations or financial condition.

Defaults or other events impacting the value of our fixed maturity securities portfolio may reduce our income.

We are subject to the risk that the issuers or guarantors of fixed maturity securities we own may default on principal or interest payments they owe us. As of December 31, 2013, fixed maturity securities of \$58.6 billion in our investment portfolio represented 81% of our total cash, cash equivalents and invested assets. Events reducing the value of our investment portfolio other than on a temporary basis could have a material adverse effect on our business, results of operations and financial condition. Levels of write-downs or impairments are impacted by our assessment of the financial condition of the issuer, whether or not the issuer is expected to pay its principal and interest obligations or circumstances that would require us to sell securities which have declined in value.

Our investment portfolio contains investments in securities in multiple nations, including companies domiciled in the European Union. Recently, the European Union member states have experienced increases in their debt levels as a percentage of gross domestic product as well as increased inflation and unemployment during the global economic downturn. Financial troubles of certain nations can trigger financial implications in other nations. In particular, a number of large European banks hold significant amounts of sovereign financial institution debt of other European nations and could experience difficulties as a result of defaults or declines in the value of such debt. If we determine to reposition or realign portions of the portfolio where we determine to sell certain securities in an unrealized loss position, we will incur an other-than-temporary impairment charge.

Defaults on our commercial mortgage loans or the mortgage loans underlying our investments in commercial mortgage-backed securities and volatility in performance may adversely affect our profitability.

Our commercial mortgage loans and investments in commercial mortgage-backed securities face default risk. Commercial mortgage loans are stated on our consolidated balance sheets at unpaid principal balance, adjusted for any unamortized premium or discount, deferred fees or expenses, and are net of impairments and valuation allowances. We establish valuation allowances for estimated impairments as of the balance sheet date based on information, such as the market value of the underlying real estate securing the loan, any third-party guarantees on the loan balance or any cross collateral agreements and their impact on expected recovery rates. Commercial mortgage-backed securities are stated on our consolidated balance sheets at fair value.

Further, any concentration of geographic or sector exposure in our commercial mortgage loans or the mortgage loans underlying our investments in commercial mortgage-backed securities may have adverse effects on our investment portfolio and consequently on our consolidated results of operations or financial condition. While we seek to mitigate this risk by having a broadly diversified portfolio, events or developments that have a

59

negative effect on any particular geographic region or sector may have a greater adverse effect on the investment portfolios to the extent that the portfolios are exposed.

Reinsurance may not be available, affordable or adequate to protect us against losses.

As part of our overall risk and capital management strategy, we have historically purchased reinsurance from external reinsurers as well as provided internal reinsurance support for certain risks underwritten by our various business segments. These reinsurance arrangements enable our businesses to improve their statutory capital position. Some of these reinsurance arrangements are indefinite, but others require periodic renewals. The availability and cost of reinsurance protection are impacted by our operating and financial performance as well as conditions beyond our control. For example, volatility in the equity markets and the related impact on asset values required to fund liabilities may reduce the availability of certain types of reinsurance and make it more costly when it is available, as reinsurers are less willing to take on credit risk in a volatile market. Accordingly, we may be forced to incur additional expenses for reinsurance or may not be able to obtain new reinsurance or renew existing reinsurance arrangements on acceptable terms, or at all, which could adversely affect our ability to write future business or obtain statutory capital credit for new reinsurance or could require us to make capital contributions to maintain regulatory capital requirements.

If counterparties to our reinsurance arrangements or to derivative instruments we use to hedge our business risks default or fail to perform, we may be exposed to risks we sought to mitigate, which could adversely affect our financial condition and results of operations.

We routinely execute reinsurance and derivative transactions with reinsurers, brokers and dealers, commercial banks, investment banks and other institutional clients to mitigate our risks in various circumstances and to hedge various business risks. Many of these transactions expose us to credit risk in the event of default of our counterparty or client. Reinsurance does not relieve us of our direct liability to our policyholders, even when the reinsurer is liable to us. Accordingly, we bear credit risk with respect to our reinsurers. We cannot give assurance that our reinsurers will pay the reinsurance recoverable owed to us now or in the future or that they will pay these recoverables on a timely basis. A reinsurer s insolvency, inability or unwillingness to make payments under the terms of its reinsurance agreement with us could have an adverse effect on our financial condition and results of operations. We also enter into a variety of derivative instruments, including options and interest rate and currency swaps with a number of counterparties. If our counterparties fail or refuse to honor their obligations under the derivative instruments, our hedges of the related risk will be ineffective. This failure could have an adverse effect on our financial condition and results of operations.

We ceded to UFLIC our in-force structured settlements block of business issued prior to 2004, certain variable annuity business issued prior to 2004 and the long-term care insurance assumed from MetLife Insurance Company of Connecticut. UFLIC has established trust accounts for our benefit to secure its obligations under the reinsurance arrangements, and General Electric Capital Corporation, an indirect subsidiary of GE, has agreed to maintain UFLIC s RBC above a specified minimum level. If UFLIC becomes insolvent notwithstanding this agreement, and the amounts in the trust accounts are insufficient to pay UFLIC s obligations to us, it could have an adverse effect on our financial condition and results of operations.

An adverse change in our risk-based capital and other regulatory requirements could result in a decline in our ratings and/or increased scrutiny by regulators and have an adverse impact on our financial condition, results of operations and prospects.

Our domestic life insurance subsidiaries are subject to the NAIC s RBC standards and other minimum statutory capital and surplus requirements imposed under the laws of their respective states of domicile. The failure of our insurance subsidiaries to meet applicable RBC requirements or minimum statutory capital and surplus requirements could subject our insurance subsidiaries to further examination or corrective action imposed by state insurance regulators, including limitations on their ability to write additional business, the addition of state supervision, seizure or liquidation.

60

Table of Contents

Our domestic mortgage insurers are not subject to the NAIC s RBC requirements but are required by certain states and other regulators to maintain a certain risk-to-capital ratio. The failure of our domestic mortgage insurance subsidiaries to meet their regulatory requirements, including the proposed changes to the GSE MI Eligibility Standards, could limit our ability to write new business. For further discussion of the importance of risk-to-capital requirements to our U.S. mortgage insurance subsidiaries, see — Our U.S. mortgage insurance subsidiaries are subject to minimum statutory capital requirements and hazardous financial condition standards which, if not met or waived to the extent needed, would result in restrictions or prohibitions on our doing business and may have an adverse impact on our results of operations. There can be no assurance that we will be able to continue to satisfy these requirements.

Additionally, our international insurance subsidiaries also have minimum regulatory requirements which vary by country. As described under U.K. Insurance Regulation Solvency requirements, there will be fundamental changes to the existing solvency capital regime for all insurers and reinsurers operating in Europe as a result of the introduction of the Solvency II directive, which will become effective on January 1, 2016. At this stage, it is not possible to predict the impact these changes will have on our operations.

An adverse change in our RBC, risk-to-capital ratio or other minimum regulatory requirements also could cause rating agencies to downgrade the financial strength ratings of our insurance subsidiaries and the credit ratings of Genworth Holdings, which would have an adverse impact on our ability to write and retain business. Certain actions by regulators or rating agencies with respect to these requirements could have a material adverse effect on our financial condition and results of operations.

If our reserves for future policy claims are inadequate, we may be required to increase our reserve liabilities, which could adversely affect our results of operations and financial condition.

We calculate and maintain reserves for estimated future payments of claims to our policyholders and contractholders in accordance with U.S. GAAP and industry accounting practices. We release these reserves as those future obligations are extinguished. The reserves we establish reflect estimates and actuarial assumptions with regard to our future experience. These estimates and actuarial assumptions involve the exercise of significant judgment. Our future financial results depend significantly upon the extent to which our actual future experience is consistent with the assumptions we have used in pricing our products and determining our reserves. Many factors, and changes in these factors, can affect future experience, including, but not limited to: interest rates; market returns and volatility; economic and social conditions, such as inflation, unemployment, home price appreciation or depreciation, and health care experience; policyholder persistency; insured life expectancy or longevity; insured morbidity; and doctrines of legal liability and damage awards in litigation. Therefore, we cannot determine with precision the ultimate amounts we will pay for actual claims or the timing of those payments. Moreover, we may not be able to mitigate the impact of unexpected adverse experience by increasing premiums add/or other charges to policyholders.

We regularly review our reserves and associated assumptions as part of our ongoing assessment of our business performance and risks. If we conclude that our reserves are insufficient to cover actual or expected policy and contract benefits and claim payments (as we have on various occasions in the past) as a result of changes in experience, assumptions or otherwise, we would be required to increase our reserves and incur charges for the period in which we make the determination. The amounts of such increases may be significant (as they have been on occasions in the past) and this would adversely affect our results of operations and financial condition and may put additional strain on our available liquidity.

As holding companies, we and Genworth Holdings depend on the ability of our respective subsidiaries to transfer funds to each of us to pay dividends and to meet our obligations.

We and Genworth Holdings each act as a holding company for our respective subsidiaries and do not have any significant operations of our own. Dividends from our respective subsidiaries, permitted payments to us under tax sharing and expense reimbursement arrangements with our subsidiaries and proceeds from borrowings

61

Table of Contents

are our principal sources of cash to meet our obligations. These obligations include operating expenses and interest and principal on current and any future borrowings and amounts owed to GE under the Tax Matters Agreement. If the cash we receive from our respective subsidiaries pursuant to dividends and tax sharing and expense reimbursement arrangements is insufficient to fund any of these obligations, or if a subsidiary is unable to pay dividends to either of us, we or Genworth Holdings may be required to raise cash through the incurrence of debt (including convertible or exchangeable debt), the sale of assets or the issuance of additional equity.

The payment of dividends and other distributions by each of our insurance subsidiaries is regulated by insurance laws and regulations. In general, dividends in excess of prescribed limits are deemed extraordinary and require insurance regulatory approval. In addition, insurance regulators may prohibit the payment of ordinary dividends or other payments by the insurance subsidiaries (such as a payment under a tax sharing agreement or for employee or other services) if they determine that such payment could be adverse to policyholders or contractholders.

Additionally, as a public company that is traded on the TSX, Genworth Canada is subject to securities laws and regulations in each province in Canada, as well as the rules of the TSX. These applicable laws, regulations and rules include but are not limited to, obligations and procedures in respect of the equal and fair treatment of all shareholders of Genworth Canada. Although the board of directors of Genworth Canada is composed of a majority of Genworth nominees, under Canadian law each director has an obligation to act honestly and in good faith with a view to the best interests of Genworth Canada. Accordingly, actions taken by Genworth Canada and its board of directors (including the payment of dividends to us) are subject to, and may be limited by, the laws, regulations and rules applicable to such entities. Similarly, Australian regulations and rules will apply if we complete the planned Australian IPO.

Competitors could negatively affect our ability to maintain or increase our market share and profitability.

Our businesses are subject to intense competition. We believe the principal competitive factors in the sale of our products are product features, product investment returns, price, commission structure, marketing and distribution arrangements, brand, reputation, financial strength ratings and service. In many of our product lines, we face competition from competitors that have greater market share or breadth of distribution, offer a broader range of products, services or features, assume a greater level of risk, have lower profitability expectations or have higher financial strength ratings than we do. Many competitors offer similar products and use similar distribution channels. The appointment of a receiver to rehabilitate or liquidate or take other adverse regulatory actions against a significant competitor could also negatively impact our businesses if such actions were to impact consumer confidence in industry products and services.

Our focus on key distribution relationships may expose us to reduced sales in the future.

We distribute our products through a wide variety of distribution methods, including through relationships with key distribution partners. These distribution partners are an integral part of our business model. We are at risk that key distribution partners may merge, change their distribution model affecting how our products are sold, or terminate their distribution contracts with us. In addition, timing of key distributor adoption of our new product offerings may impact sales of those products. Distributors may elect to reduce or terminate their distribution relationships with us if there are adverse developments in our business, adverse rating agency actions, concerns about market-related risks, commission levels or the breadth of our product offerings. Any termination or material change in relationship with a key distribution partner could have a material adverse effect on our future sales for one or more product lines.

Our insurance businesses are heavily regulated and changes in regulation may reduce our profitability and limit our growth.

Our insurance operations are subject to a wide variety of laws and regulations. State insurance laws regulate most aspects of our U.S. insurance businesses, and our insurance subsidiaries are regulated by the insurance departments of the states in which they are domiciled and licensed. Our international operations are principally

62

regulated by insurance regulatory authorities in the jurisdictions in which they are domiciled. Failure to comply with applicable regulations or to obtain or maintain appropriate authorizations or exemptions under any applicable laws could result in restrictions on our ability to do business or engage in activities regulated in one or more jurisdictions in which we operate and could subject us to fines and other sanctions which could have a material adverse effect on our business. In addition, the nature and extent of regulation of our activities in applicable jurisdictions could materially change causing a material adverse effect on our business.

Insurance regulatory authorities in the United States and internationally have broad administrative powers including, but not limited to:

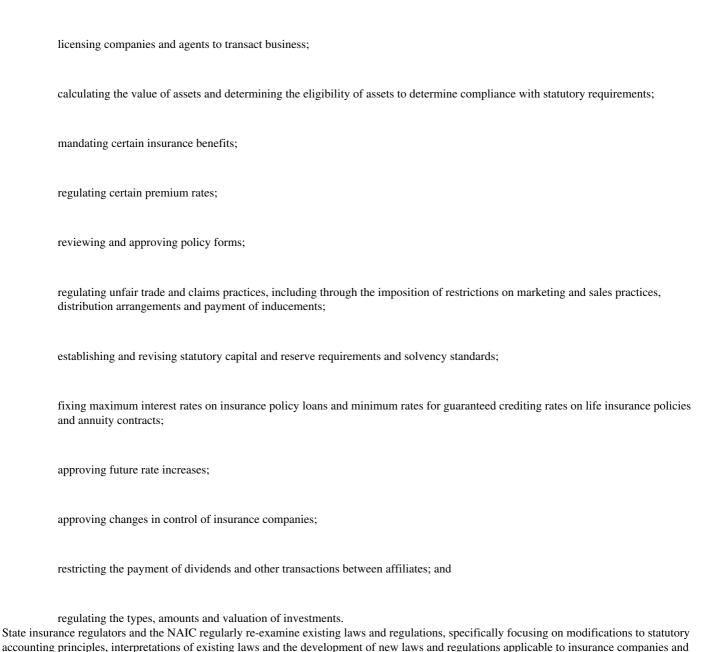


Table of Contents 71

their products. Any proposed or future legislation or NAIC initiatives, if adopted, may be more restrictive on our ability to conduct business than current regulatory requirements or may result in higher costs or increased statutory capital and reserve requirements. Further, because laws and regulations can be complex and sometimes inexact, there is also a risk that any particular regulator s or enforcement authority s interpretation of a

legal, accounting or reserving issue may change over time to our detriment, or expose us to different or additional regulatory risks. The application of these regulations and guidelines by insurers involves interpretations and judgments that may differ from those of state insurance

departments. We cannot provide assurance that such differences of opinion will not result in regulatory, tax or other challenges to the actions we have taken to date. The result of those potential challenges could require us to increase levels of statutory capital and reserves or incur higher operating costs and/or have implications on certain tax positions.

The methodology for establishing the statutory reserves on our life insurance business is subject to the requirements of Model Regulation entitled Valuation of Life Insurance Policies, commonly known as Regulation XXX, and the Valuation of Life Insurance Policies Regulation (more commonly known as Regulation AXXX), as clarified by Actuarial Guideline 38 (more commonly known as AG 38). The NAIC adopted revised statutory reserving requirements for new and in-force secondary guarantee universal life business subject to AG 38 provisions, effective December 31, 2012. These requirements reflected an agreement reached and developed by a NAIC Joint Working Group which included regulators from several states, including New York. The financial impact related to the revised statutory reserving requirements on our in-force reserves

63

subject to the new guidance was not significant as of December 31, 2012. On September 11, 2013, the New York Department of Financial Services (the NYDFS) announced that it no longer supported the agreement reached by the NAIC Joint Working Group and that it would require New York licensed companies to use an alternative interpretation of AG 38 for universal life insurance products with secondary guarantees. We have been in discussions with the NYDFS about its alternative interpretation and recorded \$80 million of additional statutory reserves as of December 31, 2013. We continue to work with the NYDFS to determine potential future impacts, if any. The NYDFS has not finalized a permanent update to the regulation. Depending on the final regulation, our New York domiciled insurance subsidiary s statutory reserves could increase significantly over time.

Some states are also considering adopting long-term care insurance rate stability legislation that further limits increases in long-term care insurance premium rates beyond the rate stability legislation previously adopted in certain states. If states pass rate stability legislation, we may be forced to leave the market in those states and this could limit our ability to mitigate adverse claims experience on our in-force business and adversely impact profitability. In addition, the Federal Housing Finance Agency, the regulatory body of the FHLBs, began exploring changes to federal regulations in December 2010, augmented by an additional proposed advisory bulletin in 2012 on FHLB lending to insurers. These changes, if enacted, could impact our ability to effectively utilize FHLB products and services. FHLB membership provides a low-cost alternative funding source for our businesses. Changes in these laws and regulations, or in interpretations thereof in the United States, can be made for the benefit of the consumer, or for other reasons, at the expense of the insurer and thus could have an adverse effect on our financial condition and results of operations.

Regulators in the United States and internationally have developed criteria under which they are subjecting non-bank financial companies, including insurance companies, that are deemed systemically important to higher regulatory capital requirements and stricter prudential standards. Although neither we nor any of our subsidiaries have currently been designated systemically important, we cannot predict whether we or any of our subsidiaries will be deemed systemically important in the future or how such a designation would impact our business, results of operations, cash flows or financial condition.

Legal and regulatory investigations and actions are common in the insurance business and may result in financial losses and harm our reputation.

We face the risk of litigation and regulatory investigations and actions in the ordinary course of operating our businesses, including class action lawsuits. Our pending legal and regulatory actions include proceedings specific to us and others generally applicable to business practices in the industries in which we operate. In our insurance operations, we are, have been, or may become subject to class actions and individual suits alleging, among other things, issues relating to sales or underwriting practices, increases to in-force long-term care insurance premiums, payment of contingent or other sales commissions, claims payments and procedures, cancellation or rescission of coverage, product design, product disclosure, administration, additional premium charges for premiums paid on a periodic basis, denial or delay of benefits, charging excessive or impermissible fees on products, recommending unsuitable products to customers, our pricing structures and business practices in our mortgage insurance businesses, such as captive reinsurance arrangements with lenders and contract underwriting services, violations of RESPA or related state anti-inducement laws and breaching fiduciary or other duties to customers. Plaintiffs in class action and other lawsuits against us may seek very large or indeterminate amounts, which may remain unknown for substantial periods of time. In our investment-related operations, we are subject to litigation involving commercial disputes with counterparties. We are also subject to litigation arising out of our general business activities such as our contractual and employment relationships. In addition, we are also subject to various regulatory inquiries, such as information requests, subpoenas, books and record examinations and market conduct and financial examinations, from state, federal and international regulators and other authorities. A substantial legal liability or a significant regulatory action (including uncertainty about the outcome of pending legal and regulatory investigations and actions) against us could have an adverse effect on our financial condition and results of operations. Moreover, even if we ultimately prevail in the litigation, regulatory action or investigation, we could suffer significant reputational harm and incur

64

Table of Contents

significant legal expenses, which could have an adverse effect on our business, financial condition or results of operations. At this time, it is not feasible to predict, nor determine, the ultimate outcomes of any pending investigations and legal proceedings, nor to provide reasonable ranges of possible losses.

For further discussion of certain current investigations and proceedings in which we are involved, see Item 3 Legal Proceedings. We cannot assure you that these investigations and proceedings will not have a material adverse effect on our business, financial condition or results of operations. It is also possible that we could become subject to further investigations and have lawsuits filed or enforcement actions initiated against us. In addition, increased regulatory scrutiny and any resulting investigations or proceedings could result in new legal precedents and industry-wide regulations or practices that could adversely affect our business, financial condition and results of operations.

Our computer systems may fail or their security may be compromised, which could damage our business and adversely affect our financial condition and results of operations.

Our business is highly dependent upon the effective operation of our computer systems. We also have arrangements in place with our partners and other third-party service providers through which we share and receive information. We rely on these systems throughout our business for a variety of functions, including processing claims and applications, providing information to customers and distributors, performing actuarial analyses and maintaining financial records. Despite the implementation of security and back-up measures, our computer systems and those of our partners and third-party service providers may be vulnerable to physical or electronic intrusions, computer viruses or other attacks, programming errors and similar disruptive problems. The failure of these systems for any reason could cause significant interruptions to our operations, which could result in a material adverse effect on our business, financial condition or results of operations.

We retain confidential information in our computer systems, and we rely on commercial technologies to maintain the security of those systems. Anyone who is able to circumvent our security measures and penetrate our computer systems could access, view, misappropriate, alter or delete any information in the systems, including personally identifiable customer information and proprietary business information. Our employees, distribution partners and other vendors may use portable computers or mobile devices which may contain similar information to that in our computer systems, and these devices have been and can be lost, stolen or damaged, which can result in the issues including but not limited to those described in the previous sentence. In addition, an increasing number of states and foreign countries require that customers be notified if a security breach results in the inappropriate disclosure of personally identifiable customer information. Although we have experienced occasional, actual or attempted breaches of our cybersecurity, none of these breaches has had a material effect on our business, operations or reputation. Any compromise of the security of our computer systems that results in inappropriate disclosure of personally identifiable customer information could damage our reputation in the marketplace, deter people from purchasing our products, subject us to significant civil and criminal liability and require us to incur significant technical, legal and other expenses.

The occurrence of natural or man-made disasters or a pandemic could adversely affect our financial condition and results of operations.

We are exposed to various risks arising out of natural disasters, including earthquakes, hurricanes, floods and tornadoes, and man-made disasters, including acts of terrorism and military actions and pandemics. For example, a natural or man-made disaster or a pandemic could disrupt our computer systems and our ability to conduct or process business, as well as lead to unexpected changes in persistency rates as policyholders and contractholders who are affected by the disaster may be unable to meet their contractual obligations, such as payment of premiums on our insurance policies, deposits into our investment products, and mortgage payments on loans insured by our mortgage insurance policies. They could also significantly increase our mortality and morbidity experience above the assumptions we used in pricing our insurance and investment products. The continued threat of terrorism and ongoing military actions may cause significant volatility in global financial markets, and a natural or man-made disaster or a pandemic could trigger an economic downturn in the areas

65

Table of Contents

directly or indirectly affected by the disaster. These consequences could, among other things, result in a decline in business and increased claims from those areas, as well as an adverse effect on home prices in those areas, which could result in increased loss experience in our mortgage insurance businesses. Disasters or a pandemic also could disrupt public and private infrastructure, including communications and financial services, which could disrupt our normal business operations.

A natural or man-made disaster or a pandemic could also disrupt the operations of our counterparties or result in increased prices for the products and services they provide to us. For example, a natural or man-made disaster or a pandemic could lead to increased reinsurance prices or reduced availability of reinsurance and potentially cause us to retain more risk than we otherwise would retain if we were able to obtain reinsurance at lower prices. In addition, a disaster or a pandemic could adversely affect the value of the assets in our investment portfolio if it affects companies ability to pay principal or interest on their securities or the value of the underlying collateral of structured securities or the value of the underlying collateral of structured securities.

The Dodd-Frank Wall Street Reform and Consumer Protection Act subjects us to additional federal regulation, and we cannot predict the effect of such regulation on our business, results of operations, cash flows or financial condition.

In July 2010, the Dodd-Frank Act was enacted and signed into law. The Dodd-Frank Act made extensive changes to the laws regulating financial services firms and requires various federal agencies to adopt a broad range of new implementing rules and regulations, many of which have begun to take effect. Federal agencies have been given significant discretion in drafting the rules and regulations that will implement the Dodd-Frank Act. Although many of those regulations have now been adopted, many of the details and much of the impact of the Dodd-Frank Act may not be known for some time. In addition, this legislation mandated multiple studies and reports for Congress, which could result in additional legislative or regulatory action.

Among other provisions, the Dodd-Frank Act provides for a new framework of regulation of OTC derivatives markets that requires us to clear certain types of transactions through clearing organizations. In mid-2013, we became subject to the clearing requirement that requires us to post highly liquid securities as initial margin and have cash available to meet daily variation margin demands for most of our new interest rate derivative transactions. The need for initial and variation margin requires us to hold additional liquid, lower-yielding securities as well as cash in our investment portfolio. In addition, over time, we will experience additional collateral requirements for derivative transactions that are not required to be cleared. Beginning in mid-February 2014, certain derivative transactions are required to be traded on swap execution facilities, regulated platforms for swap trading. Our derivatives activity is subject to greater transparency due to heightened reporting requirements. As a result of all of these changes, we may have to alter the way we use derivatives in the future, which could have a material adverse effect on our results. The Dodd-Frank Act also authorizes the SEC to adopt regulations that could impose heightened standards of care on sellers of our variable or other registered products, which could adversely affect our sales of and reduce our margins on these products.

In the case of our U.S. mortgage insurance business, the Dodd-Frank Act requires lenders to retain some of the risk associated with mortgage loans that they sell or securitize, unless the mortgage loans are qualified residential mortgages or unless the securitization or security is partially or fully exempted by regulations to be promulgated. The Dodd-Frank Act provides that the definition of qualified residential mortgages will be determined by regulators, with consideration to be given, among other things, to the presence of mortgage insurance. The legislation also prohibits a creditor from making a residential mortgage loan unless the creditor makes a reasonable and good faith determination that, at the time the loan is consummated, the consumer has a reasonable ability to repay the loan. In addition, the Dodd-Frank Act created the CFPB, which regulates certain aspects of the offering and provision of consumer financial products or services but not the business of insurance. In January 2014, CFPB rules implementing the ability-to-repay and qualified mortgage standards contained in the Dodd-Frank Act went into effect. The rules set requirements for how mortgage lenders can demonstrate that they have effectively considered the consumer s ability to repay a mortgage loan. In addition, the rules clarify when a mortgage may be classified as a qualified mortgage and when a lender is eligible for a safe harbor as a

66

Table of Contents

presumption that the lender has complied with the ability-to-repay requirements. We expect the rules to have a positive impact on the credit quality of mortgage loans which may benefit our delinquency rates but the rule may have the negative impact of reducing the number of loans originated and therefore available for the mortgage insurance market. The CFPB may issue additional rules or regulations that affect our U.S. mortgage insurance business and may assert jurisdiction over regulatory or enforcement matters in lieu of or in addition to the existing jurisdiction of other federal or state agencies.

The applicability of many of these regulations to us will depend to a large extent on whether the FSOC determines that we are systemically significant, in which case we would become subject to supervision by the Federal Reserve Board. In April 2012, FSOC adopted final rules for evaluating whether a non-bank financial company should be designated as systemically significant. To date, the FSOC has not identified us as systemically significant. Since we are not affiliated with an insured depository institution, such supervision would probably have its greatest effect on requirements relating to capital, liquidity, stress testing, limits on counterparty credit exposure, compliance and governance, early remediation in the event of financial weakness and other prudential matters. Systemically significant companies are also required to prepare resolution plans, so-called living wills, that set out how they could most efficiently be liquidated if they endangered the U.S. financial system or the broader economy. Insurance companies that are found to be systemically significant are permitted, in some circumstances, to submit abbreviated versions of such plans.

The Dodd-Frank Act establishes an FIO within the Department of the Treasury to perform various functions with respect to insurance, including serving as a non-voting member of the FSOC and making recommendations to the FSOC regarding insurers that may be designated for more stringent oversight by the FSOC. Genworth has not been designated to receive oversight by the FSOC, but there can be no assurances that it will not happen in the future.

The Dodd-Frank Act imposes new restrictions on the sponsorship of and investment in private equity funds and hedge funds by companies that are affiliated with an insured depository institution. While we are not affiliated with such an institution or with anyone who is, these restrictions may adversely affect the value of any interests we may have in such funds.

We cannot predict the requirements that will be imposed under all the regulations adopted under the Dodd-Frank Act, the effect regulations will have on financial markets generally, or on our businesses specifically (directly or indirectly), the additional costs associated with compliance with such regulations, or any changes to our operations that may be necessary to comply with the Dodd-Frank Act and the regulations thereunder, any of which could have a material adverse effect on our business, results of operations, cash flows or financial condition.

Our risk management program may not be effective or adequate in controlling or mitigating the risks we face.

We have developed a risk management program that includes risk identification, quantification, governance, policies and procedures and seeks to appropriately identify, monitor, measure, mitigate, control and report the types of risks to which we are subject. We regularly review our risk management program and work to update it on an ongoing basis to be consistent with evolving global best market practices. However, our risk management program may not be fully effective in controlling or mitigating all of the risks we face in our business.

Many of our methods of managing certain financial risks (e.g. credit, market, insurance and underwriting risks) are based on observed historical market behaviors and/or historical, statistically-based models. Historical measures may not accurately predict future exposures, which could be significantly greater than historical measures have indicated. We have also established internal risk limits based upon these historical, statistically-based models and we monitor compliance with these limits. Our internal risk limits may be insufficient and our monitoring may not detect all violations (inadvertent or otherwise) of these limits. Other risk management methods are based on our evaluation of information regarding markets, customers and customer behavior, macroeconomic and environmental conditions, catastrophic occurrences and potential changing paradigms that are publicly available or otherwise

67

Table of Contents

accessible to us. This collective information may not always be accurate, complete, up to date or properly considered, interpreted or evaluated in our analyses. Management of operational, legal, franchise and global regulatory risks requires, among other things, methods to appropriately identify all such key risks, systems to record incidences and policies and procedures designed to detect, record and address all such risks and occurrences. If our risk management framework does not effectively identify and control our risks, we could suffer unexpected losses or be adversely affected and that could have a material adverse effect on our business, results of operations and financial condition.

We employ various strategies, including hedging and reinsurance, to mitigate financial risks inherent in our business and operations. These risks include current or future changes in the fair value of our assets and liabilities, current or future changes in cash flows, the effect of interest rates, changes in equity markets, and credit spread movements, the occurrence of credit and counter party defaults, currency fluctuations, changes in global housing prices, and changes in mortality, morbidity and lapses. We seek to control these risks by, among other things, entering in reinsurance contracts and derivative instruments. Such contracts and instruments may not always be available to us and subject us to counter party credit risk. Developing effective strategies for dealing with these risks is a complex process, and no strategy can fully insulate us from such risks. The execution of these strategies also introduces operational risks and considerations. See Reinsurance may not be available, affordable or adequate to protect us against losses and If counterparties to our reinsurance arrangements or to derivative instruments we use to hedge our business risks default or fail to perform, we may be exposed to risks we sought to mitigate, which could adversely affect our financial condition and results of operations for more information about risks inherent in our reinsurance and hedging strategies.

Our performance is highly dependent on our ability to manage risks that arise from day-to-day business activities, including underwriting, claims processing, policy administration and servicing, execution of our investment and hedging strategy, financial and tax reporting and other activities, many of which are very complex. We seek to monitor and control our exposure to risks arising out of or related to these activities through a variety of internal controls, management review processes and other mechanisms. However, the occurrence of unforeseen events, or the occurrence of events of a greater magnitude than expected, including those arising from inadequate or ineffective controls, a failure in processes, procedures or systems implemented by us or a failure on the part of employees upon which we rely in this regard, may have a material adverse effect on our financial condition or results of operations.

Past or future misconduct by our employees or employees of our vendors or suppliers could result in violations of laws by us, regulatory sanctions against us and/or serious reputational, legal or financial harm to our business, and the precautions we employ to prevent and detect this activity may not be effective in all cases. Although we employ controls and procedures designed to monitor the business decisions and activities of these individuals to prevent us from engaging in inappropriate activities, excessive risk taking, fraud or security breaches, these individuals may take such risks regardless of such controls and procedures and such controls and procedures may fail to detect all such decisions and activities. Our compensation policies and procedures are reviewed by us as part of our overall risk management program, but it is possible that such compensation policies and practices could inadvertently incentivize excessive or inappropriate risk taking. If these individuals take excessive or inappropriate risks, those risks could harm our reputation and have a material adverse effect on our business, results of operations and financial condition.

Changes in accounting and reporting standards issued by the Financial Accounting Standards Board or other standard-setting bodies and insurance regulators could adversely affect our financial condition and results of operations.

Our financial statements are subject to the application of U.S. GAAP, which is periodically revised and/or expanded. Accordingly, from time to time, we are required to adopt new or revised accounting standards issued by recognized authoritative bodies, including the Financial Accounting Standards Board. It is possible that future accounting and reporting standards we are required to adopt could change the current accounting treatment that we apply to our financial statements and that such changes could have a material adverse effect on our financial condition and results of operations. In addition, the required adoption of future accounting and reporting

68

standards may result in significant costs to implement. For example, current proposals may change the accounting for insurance contracts and financial instruments and could result in increased volatility of net income as well as other comprehensive income. In addition, these proposals could require us to make significant changes to systems and use additional resources, resulting in significant incremental costs to implement the proposals.

We may be required to recognize impairments in the value of our goodwill, which would increase our expenses and reduce our profitability.

Goodwill represents the excess of the amount we paid to acquire our subsidiaries and other businesses over the fair value of their net assets at the date of the acquisition. Under U.S. GAAP, we test the carrying value of goodwill for impairment at least annually at the reporting unit level, which is either an operating segment or a business one level below the operating segment. Goodwill is impaired if the amount of goodwill that would be established under a hypothetical purchase of the reporting unit is less than the carrying value of goodwill at the date of the impairment test. For example, goodwill may become impaired if the fair value of a reporting unit as a whole were to decrease to an amount that was less than its carrying value or if the value of its new business is lower than the amount of recorded goodwill. This may occur for various reasons, including changes in expected income or cash flows of a reporting unit or generation of income by a reporting unit at a lower rate of return than similar businesses or for decreases in projected new business sales. If any portion of our goodwill becomes impaired, we would be required to recognize the amount of the impairment as a non-cash expense in the current period. See Part II Item 7 Management s Discussion and Analysis of Financial Condition and Results of Operations Critical Accounting Estimates and note 8 in our consolidated financial statements under Part II Item 8 Financial Statements and Supplementary Data for additional information related to goodwill.

We have significant deferred tax assets, and any impairments of or valuation allowances against these deferred tax assets in the future could adversely affect our results of operations and financial condition.

The realizability of deferred tax assets may be limited for various reasons, including but not limited to changes in tax rules or regulations and if projected future taxable income becomes insufficient to recognize the full benefit of our net operating loss (NOL) carryforwards prior to their expiration. Additionally, our ability to fully use these tax assets will also be adversely affected if we have an ownership change within the meaning of Section 382 of the U.S. Internal Revenue Code of 1986, as amended. An ownership change is generally defined as a greater than 50% increase in equity ownership by 5% shareholders (as that term is defined for purposes of Section 382) in any three-year period. Future changes in our stock ownership, depending on the magnitude, including the purchase or sale of our common stock by 5% shareholders, and issuances or redemptions of common stock by us, could result in an ownership change that would trigger the imposition of limitations under Section 382. Accordingly, there can be no assurance that in the future we will not experience limitations with respect to recognizing the benefits of our NOL carryforwards and other tax attributes for which limitations could have a material adverse effect on our results of operations, cash flows or financial condition.

We may face losses if there are significant deviations from our assumptions in our insurance policies and annuity contracts.

The prices and expected future profitability of our insurance and some annuity products are based upon expected claims and payment patterns, using assumptions for, among other things, projected interest rates and investment returns, morbidity rates (i.e., likelihood of sickness), mortality rates (i.e., likelihood of death of our policyholders and contractholders) and persistency (i.e., the probability that a policy or contract will remain in-force from one period to the next). The long-term profitability of these products depends upon how our actual experience compares with our pricing assumptions. For example, if morbidity rates are higher than our pricing assumptions, we could be required to establish additional reserves and make greater payments under our long-term care insurance policies than we had projected, and such amounts could be significant. Likewise, if mortality rates are lower than our pricing assumptions, we could be required to establish additional reserves and make greater payments under both our long-term care insurance policies and annuity contracts, and such amounts

69

Table of Contents

could be significant. Conversely, if mortality rates are higher than our pricing assumptions, we could be required to make greater payments under our life insurance policies and annuity contracts with GMDBs than we had projected.

The risk that our claims experience may differ significantly from our pricing assumptions is particularly significant for our long-term care insurance products. Long-term care insurance policies provide for long-duration coverage and, therefore, our actual claims experience will emerge over many years after pricing and valuation assumptions have been established. For example, changes in economic, market and interest rate risk, socio-demographics, behavioral trends and medical advances may have an adverse impact on our future loss trends. Moreover, long-term care insurance does not have the extensive claims experience history of life insurance, and as a result, our ability to forecast future claim rates for long-term care insurance is more limited than for life insurance.

The effect of persistency on profitability varies for different products. For most of our life insurance and deferred annuity products, actual persistency that is lower than our persistency assumptions could have an adverse impact on profitability, primarily because we would be required to accelerate the amortization of expenses we deferred in connection with the acquisition of the policy or contract. For our deferred annuities with GMWBs and guaranteed annuitization benefits, actual persistency that is higher than our persistency assumptions could have an adverse impact on profitability because we could be required to make withdrawal or annuitization payments for a longer period of time than the account value would support. For our universal life insurance policies, increased persistency that is the result of the sale of policies by the insured to third parties that continue to make premium payments on policies that would otherwise have lapsed, also known as life settlements, could have an adverse impact on profitability because of the higher claims rate associated with settled policies.

For our long-term care insurance and some other health insurance policies, actual persistency in later policy durations that is higher than our persistency assumptions could have a negative impact on profitability. If these policies remain in-force longer than we assumed, then we could be required to make greater benefit payments than we had anticipated when we priced these products. This risk is particularly significant in our long-term care insurance business because we do not have the experience history that we have in many of our other businesses. As a result, our ability to predict persistency and resulting benefit experience for long-term care insurance is more limited than for many other products. Some of our long-term care insurance policies have experienced higher persistency than we had assumed, which has resulted in an adverse effect on the profitability of those products.

Because our assumptions are inherently uncertain, reserves for future policy benefits and claims may prove to be inadequate if actual experience is different from those assumptions. Although some of our products permit us to increase premiums during the life of the policy or contract, we cannot guarantee that these increases would be sufficient to maintain profitability or that such increases would be approved by regulators or approved in a timely manner. Moreover, many of our products either do not permit us to increase premiums or limit those increases during the life of the policy or contract. Significant deviations in experience from pricing expectations could have an adverse effect on the profitability of our products.

We may be required to accelerate the amortization of deferred acquisition costs and the present value of future profits, which would increase our expenses and reduce profitability.

DAC represents costs related to the successful acquisition of our insurance policies and investment contracts, which are deferred and amortized over the estimated life of the related insurance policies and investment contracts. These costs primarily consist of commissions in excess of ultimate renewal commissions and underwriting and contract and policy issuance expenses incurred on policies and contracts successfully acquired. Under U.S. GAAP, DAC is subsequently amortized to income, over the lives of the underlying contracts, in relation to the anticipated recognition of premiums or gross profits. In addition, when we acquire a block of insurance policies or investment contracts, we assign a portion of the purchase price to the right to receive future net cash flows from the acquired block of insurance and investment contracts and policies. This

70

Table of Contents

intangible asset, called PVFP, represents the actuarially estimated present value of future cash flows from the acquired policies. We amortize the value of this intangible asset in a manner similar to the amortization of DAC.

Our amortization of DAC and PVFP generally depends upon, among other items, anticipated profits from investments, surrender and other policy and contract charges, mortality, morbidity and maintenance expense margins. Unfavorable experience with regard to expected expenses, investment returns, mortality, morbidity, withdrawals or lapses may cause us to increase the amortization of DAC or PVFP, or both, or to record a charge to increase benefit reserves, and such increases could be material.

We regularly review DAC and PVFP to determine if they are recoverable from future income. If these costs are not recoverable, they are charged as expenses in the financial period in which we make this determination. For example, if we determine that we are unable to recover DAC from profits over the life of a block of insurance policies or annuity contracts, or if withdrawals or surrender charges associated with early withdrawals do not fully offset the unamortized acquisition costs related to those policies or annuities, we would be required to recognize the additional DAC amortization as an expense in the current period. Equity market volatility could result in losses in our variable annuity products and associated hedging program which could challenge our ability to recover DAC on these products and could lead to further write-offs of DAC.

We may not be able to increase premiums on our in-force and future long-term care insurance policies by enough or quickly enough and the rate actions currently being implemented and any future rate increases may adversely affect our reputation in the market and our business.

Two significant components of our strategic plan are to increase prices on our in-force block of long-term care insurance policies and to seek more frequent price increases on such policies in the future, if dictated by our experience. Although the terms of all of our long-term care insurance policies permit us to increase premiums during the premium-paying period, these increases generally require regulatory approval, which often takes a long period of time to obtain in all relevant jurisdictions and may not be obtained in some. Moreover, rate actions by us or our competitors could adversely affect our reputation in the markets we operate and limit our ability to continue to market and sell new long-term care insurance products as well as seek rate actions in the future and retain existing policyholders, agents and independent channel sales levels. In addition, we cannot predict how our policyholders, agents, competitors and regulators may react to any rate actions, nor can we predict if regulators will approve rate action requests.

If demand fails to increase for our life insurance, long-term care insurance and fixed annuity products, we may not be able to execute on our strategy for our business and our financial condition and results of operations could be adversely affected.

Our revenue and profitability depend on the overall demand for our products and services, and our projected earnings are based in part on our assumption that sales of our life insurance, long-term care insurance and fixed annuity products will increase over time. We have devoted significant resources to developing these products and our strategy relies in part on increasing sales while maintaining the profitability of new business.

A large percentage of our revenue is derived from sales of life insurance, long-term care insurance and fixed annuity products. In recent years, industry sales of these products have varied; in some years, sales have declined while in other years sales have grown moderately. Several factors can affect demand for these products, including changes in market and economic conditions, risk tolerance of providers and customers and legislative or regulatory changes. In the past, decisions by providers to cease offering these products, to raise premiums on in-force policies and/or to introduce new products with higher prices have negatively impacted sales for these products. These actions resulted in decreased purchases of some of these products and have caused some distributors to reduce their sales focus on some of these products. Our success in these businesses depends on our ability to introduce and market products and services that are financially attractive and address our customers changing demands. If the market for life insurance, long-term care insurance and fixed annuity products remains flat or does not improve or if we are unable to compete effectively in that market with our product offerings, our financial condition and results of operations could be adversely affected.

Medical advances, such as genetic research and diagnostic imaging, and related legislation could adversely affect the financial performance of our life insurance, long-term care insurance and annuity businesses.

Genetic research includes procedures focused on identifying key genes that render an individual predisposed to specific diseases, such as particular types of cancer and other diseases. Other medical advances, such as diagnostic imaging technologies, also may be used to detect the early onset of diseases such as cancer, Alzheimer s and cardiovascular disease. We believe that if individuals learn through medical advances that they are predisposed to particular conditions that may reduce life longevity or require long-term care, they will be more likely to purchase our life and long-term care insurance policies or not to permit existing policies to lapse. In contrast, if individuals learn that they lack the genetic predisposition to develop the conditions that reduce longevity or require long-term care, they will be less likely to purchase our life and long-term care insurance products but more likely to purchase certain annuity products. In addition, such individuals that are existing policyholders will be more likely to permit their policies to lapse.

If we were to gain access to the same genetic or medical information as our prospective policyholders and contractholders, then we would be able to take this information into account in pricing our life and long-term care insurance policies and annuity contracts. However, there have been a number of legislative and regulatory actions and proposals that make, or could make, genetic and other medical information confidential and unavailable to insurance companies. Pursuant to these legislative and regulatory actions and proposals, prospective policyholders and contractholders would only disclose this information if they chose to do so voluntarily. These factors could lead us to reduce sales of products affected by these legislative and regulatory actions and proposals and could result in a deterioration of the risk profile of our portfolio, which could lead to payments to our policyholders and contractholders that are higher than we anticipated.

Medical advances could also lead to new forms of preventive care. Preventive care could extend the life and improve the overall health of individuals. If this were to occur, the duration of payments made by us under certain of our annuity products likely would increase, thereby reducing our profitability on those products.

We may not be able to continue to mitigate the impact of Regulations XXX or AXXX and, therefore, we may incur higher operating costs that could have an adverse effect on our financial condition and results of operations.

We have increased term and universal life insurance statutory reserves in response to Regulations XXX and AXXX and have taken steps to mitigate the impact the regulations have had on our business, including increasing premium rates and implementing capital solutions, as well as changing our product offerings. We cannot provide assurance that we will be able to continue to implement actions to mitigate further impacts of Regulations XXX or AXXX on our term and universal life insurance products. Recent market conditions and regulatory constraints have limited the capacity or increased prices for these reserve funding options. If capacity continues to be limited for a prolonged period of time, our ability to obtain new funding for these structures may be hindered. Additionally, we cannot provide assurance that there will not be regulatory, tax or other challenges to the actions we have taken to date, which could require us to increase statutory reserves or incur higher operating and/or tax costs.

One way that we and other insurance companies have mitigated the impact of these regulations is through captive reinsurance companies and/or special purpose vehicles. During 2012, the NAIC began a review of the insurance industry s use of captive life reinsurance subsidiaries and is considering changes to its model regulations. In addition, in June 2013, the NYDFS issued a report that was highly critical of insurance companies use of affiliated captive reinsurers and, among other things, encouraged state insurance regulators to consider a national moratorium on new reserve financing transactions involving captive insurers pending completion of the NAIC s review. We are currently unable to predict the ultimate outcome of the NAIC s review or state insurance departments actions in this regard. Regulatory changes by the NYDFS or other state insurance departments regarding the use of captives could make it more difficult and/or expensive for us to mitigate the impact of Regulations XXX and AXXX, and this in turn, could affect our product prices and offerings.

72

Table of Contents

If we were to discontinue our use of captive life reinsurance subsidiaries to finance statutory reserves in response to regulatory changes on a prospective basis, the reasonably likely impact would be increased costs related to alternative financing, such as third-party reinsurance, and potential reductions in or discontinuance of new term or universal life insurance sales, all of which would adversely impact our consolidated results of operations and financial condition. In addition, we cannot be certain that affordable alternative financing would be available, if at all.

We have significant operations internationally that could be adversely affected by changes in political or economic stability or government policies where we operate.

We have a presence in more than 25 countries around the world. Global economic and regulatory developments could affect our business in many ways. For example, our operations are subject to local laws and regulations, which in many ways are similar to the state laws and regulations outlined above. Many of our international customers and independent sales intermediaries also operate in regulated environments. Changes in the regulations that affect their operations also may affect our business relationships with them and their ability to purchase or to distribute our products. These changes could have an adverse effect on our financial condition and results of operations. In addition, compliance with applicable laws and regulations is time consuming and personnel-intensive, and changes in these laws and regulations may increase materially our direct and indirect compliance and other expenses of doing business, thus having an adverse effect on our financial condition and results of operations.

Local, regional and global economic conditions, including changes in housing markets, employment levels, government benefit levels, credit markets, trade levels, inflation, recession and currency fluctuations, as discussed above, also could affect our international businesses. Political changes, some of which may be disruptive, can also interfere with our customers and all of our activities in a particular location. Attempts to mitigate these risks can be costly and are not always successful.

Many European countries which use the euro as a common currency have experienced levels of economic stress. Failure of European officials to resolve the current euro area debt situation may result in significant financial market volatility and instability and negatively influence our business within European countries, as well as other countries around the world.

Our international businesses and operations are subject to the tax laws and regulations, and value added tax and other indirect taxes, in the countries in which they are organized and in which they operate. Foreign governments from time to time consider legislation and regulations that could increase the amount of taxes that we pay or impact the sales of our products. An increase to tax rates in the countries in which we operate could have an adverse effect on our financial condition and results of operations.

Fluctuations in foreign currency exchange rates and international securities markets could negatively affect our profitability.

The results of our international operations are denominated in local currencies, and because we derive a significant portion of our income from our international operations, our results of operations could be adversely affected to the extent the dollar value of foreign currencies is reduced due to a strengthening of the U.S. dollar. We generally invest cash generated by our international operations in securities denominated in local currencies. As of December 31, 2013 and 2012, approximately 20% and 21%, respectively, of our invested assets were held by our international operations and were invested primarily in non-U.S.-denominated securities. Although investing in securities denominated in local currencies limits the effect of currency exchange rate fluctuation on local operating results, we remain exposed to the impact of fluctuations in exchange rates as we translate the operating results of our international operations into our consolidated financial statements. We currently do not hedge this exposure, and as a result, period-to-period comparability of our results of operations is affected by fluctuations in exchange rates. Our investments in non-U.S.-denominated securities are subject to fluctuations in

73

non-U.S. securities and currency markets, and those markets can be volatile. Non-U.S. currency fluctuations also affect the value of any dividends paid by our non-U.S. subsidiaries to their parent companies in the United States.

A significant portion of our international mortgage insurance risk in-force consists of loans with high loan-to-value ratios, which generally result in more and larger claims than loans with lower loan-to-value ratios.

Mortgage loans with higher loan-to-value ratios typically have claim incidence rates substantially higher than mortgage loans with lower loan-to-value ratios. In Canada and Australia, the risks of having a portfolio with a significant portion of high loan-to-value mortgages are greater than in the United States and Europe because we generally agree to cover 100% of the losses associated with mortgage defaults in those markets, compared to percentages in the United States and Europe that typically range between 12% and 35% of the loan amount.

Although mortgage insurance premiums for higher loan-to-value ratio loans generally are higher than for loans with lower loan-to-value ratios, the difference in premium rates may not be sufficient to compensate us for the enhanced risks associated with mortgage loans bearing higher loan-to-value ratios.

Our international mortgage insurance business is subject to substantial competition from government-owned and government-sponsored enterprises, and this may put us at a competitive disadvantage on pricing and other terms and conditions.

Like our U.S. mortgage insurance business, our international mortgage insurance business competes with government-owned and government-sponsored enterprises. In Canada, we compete with CMHC, a Crown corporation owned by the Canadian government. In Europe, these enterprises include public mortgage guarantee facilities in a number of countries. Like government-owned and government-sponsored enterprises in the United States, these competitors may establish pricing terms and business practices that may be influenced by motives such as advancing social housing policy or stabilizing the mortgage lending industry, which may not be consistent with maximizing return on capital or other profitability measures. In the event that a government-owned or sponsored entity in one of our markets determines to reduce prices significantly or alter the terms and conditions of its mortgage insurance or other credit enhancement products in furtherance of social or other goals rather than a profit motive, we may be unable to compete in that market effectively, which could have an adverse effect on our financial condition and results of operations. See — We compete with government-owned and government-sponsored enterprises in our U.S. mortgage insurance business, and this may put us at a competitive disadvantage on pricing and other terms and conditions — below.

In Canada, CMHC is a sovereign entity that provides mortgage lenders a lower capital charge and a 100% government guarantee as compared to loans covered by our policy which benefit from a 90% government guarantee. CMHC also operates the Canadian Mortgage Bond Program, which provides lenders the ability to efficiently guaranty and securitize their mortgage loan portfolios. If we are unable to effectively distinguish ourselves competitively with our Canadian mortgage lender customers, under current market conditions or in the future, we may be unable to compete effectively with CMHC as a result of the more favorable capital relief it can provide or the other products and incentives that it offers to lenders.

Recent conditions in the international financial markets could lead other countries to nationalize our competitors or establish competing governmental agencies, which would further limit our competitive position in international markets and, therefore, materially affect our results of operations.

Changes in regulations could affect our international operations significantly and could reduce the demand for mortgage insurance.

In addition to the general regulatory risks that are described above under Our insurance businesses are heavily regulated and changes in regulation may reduce our profitability and limit our growth, we are also affected by various additional regulations relating particularly to our international mortgage insurance operations.

74

Table of Contents

All financial institutions that are federally regulated by OSFI are required to purchase mortgage insurance whenever the amount of a mortgage loan exceeds 80% of the value of the collateral property at the time the loan is made. From time to time, the Canadian government reviews the federal financial services regulatory framework and has in the past examined whether to remove, in whole or in part, the requirement for mortgage insurance on such high loan-to-value mortgages. High loan-to-value mortgage loans constitute a significant part of our portfolio of insured mortgages in Canada, and the removal, in whole or in part, of the regulatory requirement for mortgage insurance for such loans could result in a reduction in the amount of new insurance written by us in Canada in future years. In addition, any increase in the threshold loan-to-value ratio above which mortgage insurance is required could also result in a reduction in the amount of new insurance written by us in Canada in future years. Any of these events could have an adverse effect on our business, results of operations and financial condition.

Over the past several years, the Canadian government implemented a series of revisions to the rules for government guaranteed mortgages aimed at strengthening Canada s housing finance system and ensuring the long-term stability of the Canadian housing market. These revisions were formalized in amendments to the Government Guarantee Agreement and are now reflected in regulations under PRMHIA.

If the Canadian government were to alter its policy in any manner adverse to us, including by managing its aggregate cap of CAD\$300.0 billion on the outstanding principal amount of mortgages insured by private mortgage insurance providers in a manner that is detrimental to private mortgage insurance providers, altering the terms of or terminating its guarantee of the policies of private mortgage insurance providers, including those with Genworth Canada, or varying the treatment of private mortgage insurance in the capital rules, Genworth Canada could lose its ability to compete effectively with CMHC and could effectively be unable to write new business as a private mortgage insurer in Canada. This could have an adverse effect on our ability to offer mortgage insurance products in Canada and could adversely affect our financial condition and results of operations. For further discussion of the Government Guarantee Agreement, refer to International Mortgage Insurance Canada Government Guarantee.

APRA regulates all ADIs in Australia and life, general, and mortgage insurance companies. APRA also determines the minimum regulatory capital requirements for ADIs. APRA s current regulations provide for reduced capital requirements for certain ADIs that insure residential mortgages with an acceptable mortgage insurer for all non-standard mortgages and for standard mortgages with loan-to-value ratios above 80%. APRA s regulations currently set out a number of circumstances in which a loan may be considered to be non-standard from an ADI s perspective. The capital levels for Australian internal ratings-based ADIs are determined by their APRA-approved internal ratings-based models, which may or may not allocate capital credit for LMI. We believe that APRA and the internal ratings-based ADIs have not yet finalized internal models for residential mortgage risk, so we do not believe that the internal ratings-based ADIs currently benefit from a reduction in their capital requirements for mortgages covered by mortgage insurance.

Under rules adopted by APRA effective January 1, 2008, in connection with the revisions to a set of regulatory rules and procedures governing global bank capital standards that were introduced by the Basel Committee of the Bank for International Settlements, ADIs in Australia that are accredited as standardized now receive a reduced capital incentive for using mortgage insurance for high loan-to-value mortgage loans when compared to previous regulations in Australia. ADIs that are considered to be advanced accredited and determine their own capital estimates, are currently working with the mortgage insurers and APRA to determine the appropriate level of incentive mortgage insurance provides for high loan-to-value mortgage loans. The rules also provide that ADIs would be able to acquire mortgage insurance covering less of the exposure to the loan than existing requirements with reduced capital incentives. Accordingly, lenders in Australia may be able to reduce their use of mortgage insurance for high loan-to-value ratio mortgages, or limit their use to the higher risk portions of their portfolios, which may have an adverse effect on our Australian mortgage insurance business.

In December 2010, the Australian government announced a series of banking reforms designed to promote greater competition in the Australian banking industry. One key aspect of the proposals involved boosting

75

Table of Contents

consumer flexibility to transfer deposits and mortgages. In particular, the Australian government announced that it would consider instructing the Australian treasury department to accelerate the development of potential frameworks to transfer LMI policies between lenders and introduce a central registry for mortgages. Currently, LMI policies are not transportable between lenders and are issued to a particular lender in respect of a particular loan. The Australian government announced on August 21, 2011 that it did not intend to make LMI portable but rather to seek the introduction of a LMI Key Fact Sheet which lenders will be required to give to borrowers.

The LMI Key Fact sheet will be designed to help home buyers understand the costs and benefits of mortgage insurance when taking out a home loan. The final LMI Key Fact Sheet implementing regulations have not been promulgated by the Australian government. We are unaware of when, or if, the final regulations will be promulgated. Failure to implement final LMI Key Fact Sheet implementing regulations could lead to the Australian government considering other actions regarding portability. If changes relating to the portability of LMI policies were implemented, for whatever reason, this may impact the profitability, required capital and return on equity of our mortgage insurance business in Australia by potentially increasing the cost of underwriting and servicing LMI policies, increasing the time policies remain in force (resulting in capital being held against policies for a greater duration) and decreasing LMI volumes.

In December 2010, revisions to a set of regulatory rules and procedures governing global bank capital standards were introduced by the Basel Committee of the Bank for International Settlements to strengthen regulatory capital, liquidity and other requirements for banks, known as Basel III. Although we believe these revisions could support further use of mortgage insurance as a risk and capital management tool in international markets, their adoption by individual countries internationally and in the United States has not concluded and we cannot be sure that this will be the case. Since the Basel framework continues to evolve, we cannot predict the mortgage insurance benefits, if any, that ultimately will be provided to lenders, or how any such benefits may affect the opportunities for the growth of mortgage insurance. If countries implement Basel III in a manner that does not reward lenders for using mortgage insurance as a credit risk mitigant on high loan-to-value mortgage loans, or if lenders conclude that mortgage insurance does not provide sufficient capital incentives, then we may have to revise our product offerings to meet the new requirements and our results of operations may be adversely affected.

During 2010, APRA issued detailed proposals to revise the capital requirements for all insurers it regulates. Following receipt of feedback from the industry, including quantitative analyses from market participants, APRA published updated proposals in March and December 2011. In October 2012, APRA issued revised prudential and reporting standards that became effective on January 1, 2013. The new standards have not had a material change to the regulatory capital requirements for our business.

Our claims expenses and loss reserves in our U.S. mortgage insurance business have increased in recent periods and could continue to increase if the rate of defaults on mortgages covered by our mortgage insurance continues to increase, and in some cases we expect that paid claims and loss reserves will increase.

Since 2007, we experienced increases in paid claims and loss reserves as a result of a significant increase in delinquencies and foreclosures in certain of our books of business, particularly those of 2005, 2006, 2007 and 2008. This impact was evident in all products across all regions of the country and was particularly evident in our A minus, Alt-A, ARMs and certain 100% loan-to-value products in Florida, California, Arizona and Nevada. In addition, throughout the United States, we experienced an increase in the average loan balance of mortgage loans, including on delinquent loans, as well as a significant decline in home price appreciation in the majority of U.S. markets.

The foregoing factors have contributed to an increase in our incurred losses and loss reserves. While approximately 95% of our primary risk in-force in the United States as of December 31, 2013 is considered prime, based on FICO credit scores of the underlying mortgage loans, continued low or negative home prices, coupled with weakened economic conditions, may cause further increases in our incurred losses and related loss ratios. Our loss experience may increase as policies continue to age. If the claim frequency on the risk in-force

76

Table of Contents

significantly exceeds the claim frequency that was assumed in setting premium rates, our financial condition, results of operations and cash flows would be adversely affected.

During 2011, 2012 and 2013, we experienced higher levels of paid claims and a decline in the level of loan modifications for borrowers of mortgage loans underlying our delinquency population. If the loan modification trend worsens in 2014 beyond our expectations, we would expect further aging of our delinquent loan inventory, which would pressure our loss reserves. Additionally, if elevated levels of unemployment or underemployment continue or increase in 2014, we would expect further increases in delinquencies and foreclosures to cause upward pressure on our paid claims and loss reserves. With respect to home prices, while housing inventory has demonstrated some improvement in recent months, the inventory of available homes generally remains elevated. The inventory of homes on the market may rise substantially as vacant properties migrate their way through the foreclosure process. As these homes eventually make their way through an already strained and unpredictable foreclosure cycle and potentially increase an elevated level of inventory of homes available for sale, we expect that home prices may be pressured downward in certain geographic areas depending upon the level and timing of this process. These conditions could result in an adverse impact on our financial condition and results of operations.

Our premium rates vary with the perceived risk of a claim on the insured loan, which takes into account factors such as the loan-to-value ratio, our long-term historical loss experience, whether the mortgage provides for fixed payments or variable payments, the term of the mortgage, the borrower s credit history and the level of documentation and verification of the borrower s income and assets. Our ability to properly determine eligibility and accurate pricing for the mortgage insurance we issue is dependent upon our underwriting and other operational routines. These underwriting routines may vary across the jurisdictions in which we do business. Deficiencies in actual practice in this area could have an adverse impact on our results. We establish renewal premium rates for the life of a mortgage insurance policy upon issuance, and we cannot cancel the policy or adjust the premiums after the policy is issued. As a result, we cannot offset the impact of unanticipated claims with premium increases on policies in-force, and we cannot refuse to renew mortgage insurance coverage. The premiums we agree to charge upon writing a mortgage insurance policy may not adequately compensate us for the risks and costs associated with the coverage we provide for the entire life of that policy.

Certain types of mortgages have higher probabilities of claims. These include Alt-A loans, loans with an initial Interest Only payment option and other non-traditional loans that we have insured in prior years, including A minus loans and 100% loan-to-value products. Alt-A loans are originated under programs in which there are a reduced level of verification or disclosure of the borrower s income or assets and a higher historical and expected default rate at origination than standard documentation loans. Standard documentation loans include loans with reduced or different documentation requirements that meet specifications of GSE approved or other lender proprietary underwriting systems and other reduced documentation programs with historical and expected delinquency rates at origination consistent with our standard portfolio. The Interest Only payment option allows the borrower flexibility to pay interest only or pay interest and as much principal as desired, during an initial period of time. A minus loans generally are loans where the borrowers have FICO credit scores between 575 and 660, and where the borrower has a blemished credit history. A material portion of our Alt-A and Interest Only loans was written in 2005 through 2007. At the end of 2007, we began to adopt changes to our underwriting guidelines to substantially eliminate new insurance on these loans. However, the new guidelines only affect business written after those guidelines became effective. Business written before the effectiveness of those guidelines was insured in accordance with the guidelines in effect at time of the commitment, even though that business would not meet the new guidelines. We believe that Alt-A and Interest Only loans written prior to the adoption of the new guidelines may pose a higher risk of claims that would have an adverse impact on our operating results due to features such as deferred amortization of the loan principal on an Interest Only product and Interest Only loans that contain an adjustable interest rate feature and may reset to a rate above the existing rate. If defaults on Alt-A or Interest Only or other non-traditional loans are higher than the assumptions we made in pricing our mortgage insurance on those loans, then we would be required to make greater claims payments than we had projected, which could have an adverse effect on our financial condition and results of operations.

77

Our U.S. mortgage insurance subsidiaries are subject to minimum statutory capital requirements and hazardous financial condition standards which, if not met or waived, would result in restrictions or prohibitions on our doing business and could have an adverse impact on our results of operations.

The elevated levels of paid claims and increases in loss reserves have impacted the statutory capital base of our U.S. mortgage insurance subsidiaries. Sixteen states have insurance laws or regulations which require a mortgage insurer to maintain a minimum amount of statutory capital relative to its level of risk in-force. While formulations of minimum capital vary in certain states, the most common measure applied allows for a maximum permitted risk-to-capital ratio of 25:1. If one of our U.S. mortgage insurance subsidiaries that is writing business in a particular state fails to maintain that state s required minimum capital level, we would generally be required to immediately stop writing new business in the state until the insurer re-establishes the required level of capital or receives a waiver of the requirement from the state s insurance regulator, or until we establish an alternative source of underwriting capacity acceptable to the regulator. GEMICO, our primary U.S. mortgage insurance subsidiary, previously had exceeded the maximum risk-to-capital ratio of 25:1 established under North Carolina law and enforced by the North Carolina Department of Insurance (NCDOI), GEMICO s domestic insurance regulator, but as of December 31, 2013, GEMICO s risk-to-capital ratio was approximately 19.3:1 compared to 36.9:1 as of December 31, 2012. While it is our expectation that our U.S. mortgage insurance business will continue to meet its regulatory capital requirements, should GEMICO in the future exceed required risk-to-capital levels, we would seek required regulatory and GSE forbearance and approvals or seek approval for the utilization of alternative insurance vehicles. However, there can be no assurance if, and on what terms, such forbearance and approvals may be obtained.

GEMICO s inability to meet its regulatory capital requirements in the future would not necessarily mean that GEMICO lacks sufficient resources to pay claims on its claim liabilities. While we believe GEMICO has sufficient claims-paying resources currently to meet its claims obligations on existing insurance in-force, we cannot provide assurance that this would always be the case. Furthermore, our estimates of claims-paying resources and claim obligations are based on various assumptions, which include the timing of the receipt of claims on loans in our delinquency inventory and future claims that we anticipate will ultimately be received, our anticipated loss mitigation activities, premiums, housing prices and unemployment rates. These assumptions are subject to inherent uncertainty and require judgment by management. Current conditions in the domestic economy make the assumptions about when anticipated claims will be received, housing values, and unemployment rates uncertain, such that there is a wide range of reasonably possible outcomes. Also, our U.S. mortgage insurance subsidiaries hold certain affiliate assets including, but not limited to, investments in Genworth Canada and the European mortgage insurance subsidiaries that are included in their reported statutory capital. The statutory reported value of these investments is subject to the operating performance of these affiliates as well as changes in foreign exchange rates and mark-to-market valuation on their investment portfolios. These exposures are not currently hedged and, hence, the statutory capital of our U.S. mortgage insurance subsidiaries and their statutory risk-to-capital ratio may fluctuate because of variances in future reported values.

In addition to the minimum statutory capital requirements, our U.S. mortgage insurance business is subject to standards by which insurance regulators in a particular state evaluate the financial condition of the insurer. Typically, regulators are required to evaluate specified criteria to determine whether or not a company may be found to be in hazardous financial condition, in which event restrictions on the business may be imposed. Among these criteria are formulas used in assessing trends relating to statutory capital. One or more of our U.S. mortgage insurance subsidiaries previously had from time to time failed to satisfy one or more of these standards for individual states. We typically meet or correspond with the appropriate regulator in such circumstances and, to date, no regulator has issued a determination that any of our U.S. mortgage insurance subsidiaries is in hazardous financial condition. Nevertheless, this evaluation of our U.S. mortgage insurers financial condition is ongoing and we presently provide various insurance regulators with substantial financial information for that purpose. We can provide no assurance as to whether or when a regulator may make a determination of hazardous financial condition and for which entity. Such a determination could likely lead to restrictions or prohibitions on our doing business in that state and could have a material adverse impact on results of operations depending on the number of states involved.

78

During 2012, the NAIC established the MGIWG to determine and make recommendations to the NAIC s Financial Condition Committee as to what, if any, changes to make to the solvency and other regulations relating to mortgage guaranty insurers. In December 2013, the MGIWG published a draft of proposed amendments of the MGI Model and solicited comments on the proposed amendments. The proposed amendments of the MGI Model relate to, among other things: (i) capital and reserve standards, including increased minimum capital and surplus requirements, mortgage guaranty-specific risk-based capital standards, dividend restrictions and contingency and premium deficiency reserves; (ii) limitations on the geographic concentration of mortgage guaranty risk, including state-based limitations; (iii) restrictions on mortgage insurers investments in notes secured by mortgages; (iv) prudent underwriting standards and formal underwriting guidelines to be approved by the insurer s board; (v) the establishment of formal, internal Mortgage Guaranty Quality Control Programs with respect to in-force business; (vi) prohibitions on reinsurance with bank captive reinsurers; and (vii) incorporation of an NAIC Mortgage Guaranty Insurance Standards Manual. At this time we cannot predict the outcome of this process, the effect changes, if any, will have on the mortgage guaranty insurance market generally, or on our businesses specifically, the additional costs associated with compliance with any such changes, or any changes to our operations that may be necessary to comply, any of which could have a material adverse effect on our business, results of operations, cash flows or financial condition. We also cannot predict whether other regulatory initiatives will be adopted or what impact, if any, such initiatives, if adopted as laws, may have on our business, financial condition or results of operations.

Fannie Mae, Freddie Mac and a small number of large mortgage lenders exert significant influence over the U.S. mortgage insurance market and changes to the role or structure of Freddie Mac or Fannie Mae could have an adverse impact on our U.S. mortgage insurance business.

Our U.S. mortgage insurance products protect mortgage lenders and investors from default-related losses on residential first mortgage loans made primarily to home buyers with high loan-to-value mortgages, generally, those home buyers who make down payments of less than 20% of their home s purchase price. Fannie Mae and Freddie Mac purchased approximately 61%, 69% and 63% for the years ended December 31, 2013, 2012 and 2011, respectively, of all the mortgage loans originated in the United States, according to statistics published by *Inside Mortgage* Finance. We believe the mortgages purchased by Fannie Mae and Freddie Mac have increased the market size for flow private mortgage insurance during recent years. However, while Fannie Mae s and Freddie Mac s purchase activity increased in recent years, mortgage insurance penetration did not increase proportionately due to a combination of tighter mortgage insurance guidelines and the impact of GSE loan-level pricing on high loan-to-value loans. Changes by the GSEs in underwriting requirements or pricing terms on mortgage purchases could affect the market size for private mortgage insurance. Fannie Mae s and Freddie Mac s charters generally prohibit them from purchasing any mortgage with a face amount that exceeds 80% of the home s value, unless that mortgage is insured by a qualified insurer or the mortgage seller retains at least a 10% participation in the loan or agrees to repurchase the loan in the event of default. As a result, high loan-to-value mortgages purchased by Fannie Mae or Freddie Mac generally are insured with private mortgage insurance. Fannie Mae and Freddie Mac independently establish eligibility standards for U.S. mortgage insurers. The provisions in Fannie Mae s and Freddie Mac s charters create much of the demand for private mortgage insurance in the United States. Fannie Mae and Freddie Mac are also subject to regulatory oversight by HUD and the FHFA. For the year ended December 31, 2013. Fannie Mae and Freddie Mac purchased the majority of the flow mortgage loans that we insured. Fannie Mae s and Freddie Mac s mortgage insurance requirements include specified insurance coverage levels and minimum financial strength ratings. Fannie Mae and Freddie Mac historically required maintenance of a rating by at least two out of three listed rating agencies (S&P, Fitch and Moody s) of at least AA- / Aa3 (as applicable), with no rating below those levels by any of the three listed rating agencies; otherwise, additional limitations or requirements may be imposed for eligibility to insure loans purchased by the GSEs. In February 2008, Fannie Mae and Freddie Mac temporarily suspended automatic imposition of the additional requirements otherwise applicable upon a ratings downgrade below the above-described requirements, subject to certain specified conditions and this suspension remains in effect. Currently, we do not meet these rating requirements and have remained in discussions with the GSEs. Any change in their

79

Table of Contents

charter provisions or other statutes or regulations relating to their purchase or guarantee activity, as well as to the mortgage insurer eligibility standards, could have an adverse effect on our financial condition and results of operations.

Increasing consolidation among mortgage lenders, including the recent mergers in the U.S. banking industry, will continue to result in significant customer concentration for U.S. mortgage insurers. As a result of this significant concentration, Fannie Mae, Freddie Mac and the largest mortgage lenders possess substantial market power, which enables them to influence our business and the mortgage insurance industry in general. Although we actively monitor and develop our relationships with Fannie Mae, Freddie Mac and our largest mortgage lending customers, a deterioration in any of these relationships, or the loss of business from any of our key customers, could have an adverse effect on our financial condition and results of operations.

In addition, if the FHLBs reduce their purchases of mortgage loans, purchase uninsured mortgage loans or use other credit-enhancement products, this could have an adverse effect on our financial condition and results of operations.

In September 2008, the FHFA was appointed conservator of the GSEs. Congress has stated its intent to examine the role of the GSEs in the U.S. housing market, and the Obama administration has also stated that it is considering options regarding the future status of the GSEs. If legislation is enacted that reduces or eliminates the need for the GSEs to obtain credit enhancement on above 80% loan-to-value loans or that otherwise reduces or eliminates the role of the GSEs in single-family housing finance, the demand for private mortgage insurance in the United States could be significantly reduced. In February 2011, the Obama Administration issued a white paper setting forth various proposals to gradually eliminate Fannie Mae and Freddie Mac. Since that date, members of Congress, various housing experts and others within the industry have also published similar proposals. We cannot predict whether or when any proposals will be implemented, and if so in what form, nor can we predict the effect of such a proposal, if so implemented, would have on our business, results of operations or financial condition.

The GSEs are conducting a review of their eligibility standards for private mortgage insurers. If we are unable to meet these standards, we may not be eligible to write new insurance on loans sold to or guaranteed by the GSEs, which would have a material adverse effect on our business.

Private mortgage insurers must satisfy the MI Eligibility Standards. Each GSE s Congressional charter generally prohibits it from purchasing or guaranteeing a mortgage where the loan-to-value ratio exceeds 80% of home value unless the portion of the unpaid principal balance of the mortgage, which is in excess of 80% of the value of the property securing the mortgage, is protected against default by lender recourse, participation or by a qualified insurer. In furtherance of their respective charter requirements, each GSE has adopted MI Eligibility Standards to establish when a mortgage insurer is qualified to issue coverage that will be acceptable to the respective GSE for purchase or guarantee of high loan-to-value mortgages.

The GSEs have the authority to implement new requirements at any time. Each GSE is currently considering changes to their respective MI Eligibility Standards and we expect that these changes will include establishment of risk-to-capital requirements that would replace the use of external credit ratings. For a discussion on the current external credit rating requirements maintained by the GSEs, see A downgrade or a potential downgrade in our financial strength or credit ratings could result in a loss of business and adversely affect our financial condition and results of operations. We have not been informed of the revised capital requirements or their timeframes for effectiveness, but we believe they will be announced in the near term. For a discussion on state regulatory capital requirements, see Our U.S. mortgage insurance subsidiaries are subject to minimum statutory capital requirements and hazardous financial condition standards which, if not met or waived, would result in restrictions or prohibitions on our doing business and could have an adverse impact on our results of operations.

80

In December 2013, Genworth Holdings issued \$400 million of senior notes in anticipation of increased capital requirements expected to be imposed by the GSEs in connection with their revised MI Eligibility Standards. As of December 31, 2013, Genworth Financial contributed \$100 million of the proceeds to GEMICO with an additional \$300 million contributed to a U.S. mortgage holding company. The \$100 million contribution in December 2013 to GEMICO, coupled with other performance-related actions, lowered GEMICO s risk-to-capital ratio to approximately 19.3:1 as of December 31, 2013. We expect the \$300 million contributed into our U.S. mortgage holding company will be further contributed to GEMICO, to the extent needed, for the benefit of its capital position after the changes to the asset and capital requirements in the revised GSE MI Eligibility Standards are finalized. In connection with this additional \$300 million contribution to GEMICO, we will also evaluate the overall performance of our U.S. mortgage insurance business and conditions existing in the U.S. mortgage insurance industry at the time we decide to make the contribution. If the \$300 million had been contributed to GEMICO, its risk-to-capital ratio as of December 31, 2013 would have been lower by approximately four points. In addition to the available funds held at the U.S. mortgage holding company, we have various alternatives available to us to manage GEMICO s future capital position, including organic earnings growth; utilization of a portion of available deferred tax assets; possible reinsurance transactions; use of proceeds from the planned Australian IPO; issuance of convertible or exchangeable securities at the Genworth Financial and/or the Genworth Holdings levels; and other options that may be available.

Although we believe we could implement one or more of these alternatives so that we would continue to be an eligible mortgage insurer after the revised capital requirements are fully effective, there can be no assurance this will be the case. For the year ended December 31, 2013, Fannie Mae and Freddie Mac purchased the majority of the flow mortgage loans that we insure. If we are unable to meet existing or revised MI Eligibility Standards or determine not to or are unable to implement alternatives, we may not be eligible to write new insurance on loans sold to or guaranteed by the GSEs, which would have a material adverse effect on our business.

We cannot be sure of the extent of benefits we will realize from rescissions and curtailments in our U.S. mortgage insurance business in the future.

As part of our loss mitigation efforts, we routinely investigate insured loans and evaluate the related servicing to ensure compliance with applicable guidelines and to detect possible fraud or misrepresentation. As a result, we have, and may in the future, rescind coverage on loans that do not meet our guidelines or curtail the amount of claims payable for non-compliance. In the past, we recognized significant benefits from taking action on these investigations and evaluations under our master policy. While we believe these actions are valid and expect additional actions based on future investigations and evaluations, we can give no assurance on the extent to which we may continue to see such rescissions or curtailments. In addition, insured lenders may object to our actions and we continue to have discussions with certain of those lenders regarding their objections to our actions that in the aggregate are material. If disputed by the insured and a legal proceeding were instituted, the validity of our actions would be determined by arbitration or judicial proceedings unless otherwise settled. Further, our loss reserving methodology includes estimates of the number of loans in our delinquency inventory that will be rescinded or have their claims curtailed. A variance between ultimate action rates and these estimates could significantly affect our financial position and results of operations. In the near term, sales could be reduced or eliminated as a result of a dispute with one or more lenders and such disputes could have an adverse effect on our long-term relationships with those lenders that are impacted.

The extent to which loan modifications and other similar programs may provide benefits to our U.S. mortgage insurance business is uncertain.

The mortgage finance industry (with government support) has adopted various programs to modify loans to make them more affordable to borrowers with the goal of reducing the number of foreclosures. The effect on us of a loan modification depends on re-default rates, which in turn can be affected by factors such as changes in housing values and unemployment. We cannot predict what the actual volume of loan modifications will be or

81

Table of Contents

the ultimate re-default rate, and therefore, we cannot be certain whether these programs will provide material benefits to us. Our estimates of the number of loans qualifying for modification programs are inherently uncertain. Although a moratorium does not affect the accrual of interest and other expenses on a loan, our master insurance policies contain covenants that require cooperation and loss mitigation by insured lenders. Unless a loan is modified during a moratorium to cure the default, at the expiration of the moratorium additional interest and expenses would be due which could result in our losses on loans subject to the moratorium being higher than if there had been no moratorium.

A deterioration in economic conditions or a decline in home prices in the United States may adversely affect our loss experience in mortgage insurance.

Losses in our U.S. mortgage insurance business generally result from events, such as reduction of income, unemployment, underemployment, divorce, illness and inability to manage credit and interest rate levels that reduce a borrower s ability to continue to make mortgage payments. The amount of the loss we suffer, if any, depends in part on whether the home of a borrower who defaults on a mortgage can be sold for an amount that will cover unpaid principal and interest and the expenses of the sale. A deterioration in economic conditions generally increases the likelihood that borrowers will not have sufficient income to pay their mortgages and can also adversely affect housing values, which increases our risk of loss. A decline in home prices, whether or not in conjunction with deteriorating economic conditions, may also increase our risk of loss.

In recent periods, the United States experienced an economic slowdown and saw a pronounced weakness in its housing markets, as well as declines in home prices. This slowdown and the resulting impact on the housing markets are reflected in our elevated level of delinquencies. However, there has been a lag in the rate at which delinquent loans are going to foreclosure due to various local and lender foreclosure moratoria as well as servicer and court-related backlog issues. As these loans eventually go to foreclosure, our delinquency counts will be reduced and our paid claims will increase accordingly. In addition, ongoing delays in foreclosure processes could cause our losses to increase as expenses accrue for longer periods or if the value of foreclosed homes further decline during such delays. If we experience an increase in delinquencies that is higher than expected, our financial condition and results of operations could be adversely affected.

Problems associated with foreclosure process defects in the United States may cause claim payments to be deferred to later periods.

In the United States, some large mortgage lenders and servicers voluntarily suspended foreclosure actions in response to reports that certain mortgage servicers and other parties may have acted improperly in foreclosure proceedings. Where this occurred, we will evaluate our options under the applicable master policies to curtail interest and expense payments that could have been avoided absent a delay in the foreclosure action. While delays in foreclosure completion may temporarily delay the receipt of claims and increase the length of time a loan remains in our delinquent inventory, our estimated claim rates and claim amounts represent our best estimate of what we actually expect to pay on the loans in default as of the reserve date.

We compete with government-owned and government-sponsored enterprises in our U.S. mortgage insurance business, and this may put us at a competitive disadvantage on pricing and other terms and conditions.

Our U.S. mortgage insurance business competes with government-owned and government-sponsored enterprises, including the FHA and, to a lesser degree, the VA, Fannie Mae and Freddie Mac, as well as local and state housing finance agencies. Since 2008, there has been a significant increase in the number of loans insured by the FHA.

Those competitors may establish pricing terms and business practices that may be influenced by motives such as advancing social housing policy or stabilizing the mortgage lending industry, which may not be consistent with maximizing return on capital or other profitability measures. In addition, those governmental enterprises typically do not have the same capital requirements that we and other mortgage insurance companies

82

have and therefore may have financial flexibility in their pricing and capacity that could put us at a competitive disadvantage. In the event that a government-owned or sponsored entity in one of our markets determines to change prices significantly or alter the terms and conditions of its mortgage insurance or other credit enhancement products in furtherance of social or other goals rather than a profit or risk management motive, we may be unable to compete in that market effectively, which could have an adverse effect on our financial condition and results of operations.

Changes in regulations that affect the U.S. mortgage insurance business could affect our operations significantly and could reduce the demand for mortgage insurance.

In addition to the general regulatory risks that are described above under regulation may reduce our profitability and limit our growth and under subjects us to additional federal regulation, and we cannot predict the effect of such regulation on our business, results of operations, cash flows or financial condition, we are also affected by various additional regulations relating particularly to our U.S. mortgage insurance operations.

U.S. federal and state regulations affect the scope of our competitors operations, which has an effect on the size of the mortgage insurance market and the intensity of the competition in our U.S. mortgage insurance business. This competition includes not only other private mortgage insurers, but also U.S. federal and state governmental and quasi-governmental agencies, principally the FHA, and to a lesser degree, the VA, which are governed by federal regulations. Increases in the maximum loan amount that the FHA can insure, and reductions in the mortgage insurance premiums the FHA charges, can reduce the demand for private mortgage insurance. Decreases in the maximum loan amounts the GSEs will purchase or guarantee, increases in GSE fees, or decreases in the maximum loan-to-value ratio for loans the GSEs will purchase can also reduce demand for private mortgage insurance to decrease.

If countries implement revisions to bank capital requirements pursuant to Basel III rules in their proposed form, the rules could discourage the use of mortgage insurance in the United States. If countries implement Basel III rules in a manner that does not reward lenders for using mortgage insurance as a credit risk mitigant on high loan-to-value mortgage loans, or if lenders conclude that mortgage insurance does not provide sufficient capital incentives, then we may have to revise our product offerings to meet the new requirements and our results of operations may be adversely affected. The heightened prudential standards for large bank holding companies and systemically significant financial companies that were proposed by the Federal Reserve Board in December 2011 may also increase the usefulness of mortgage insurance if insurance of that kind is treated as reducing counterparty credit exposure. However, if mortgage insurance is used in that way, it will create a new counterparty credit exposure to the issuer of the insurance, which could limit any usefulness it may otherwise have.

Our U.S. mortgage insurance business, as a credit enhancement provider in the residential mortgage lending industry, is also subject to compliance with various federal and state consumer protection and insurance laws, including RESPA, the ECOA, the FHA, the Homeowners Protection Act, the FCRA, the Fair Debt Collection Practices Act and others. Among other things, these laws prohibit payments for referrals of settlement service business, providing services to lenders for no or reduced fees or payments for services not actually performed, require fairness and non-discrimination in granting or facilitating the granting of credit, require cancellation of insurance and refund of unearned premiums under certain circumstances, govern the circumstances under which companies may obtain and use consumer credit information, and define the manner in which companies may pursue collection activities. Changes in these laws or regulations could adversely affect the operations and profitability of our U.S. mortgage insurance business.

83

A decrease in the volume of high loan-to-value home mortgage originations or an increase in the volume of mortgage insurance cancellations in the United States could result in a decline in our revenue.

We provide mortgage insurance primarily for high loan-to-value mortgages. Factors that could lead to a decrease in the volume of high loan-to-value mortgage originations include, but are not limited to:

a change in the level of home mortgage interest rates and a reduction or loss of mortgage interest deductibility for federal income tax purposes;

a decline in economic conditions generally, or in conditions in regional and local economies;

the level of consumer confidence, which may be adversely affected by economic instability, war or terrorist events;

declines in the price of homes;

adverse population trends, including lower homeownership rates;

high rates of home price appreciation, which for refinancings affect whether refinanced loans have loan-to-value ratios that require mortgage insurance; and

changes in government housing policy encouraging loans to first-time home buyers.

Many of these factors have emerged in the current economic downturn. A decline in the volume of high loan-to-value mortgage originations would reduce the demand for mortgage insurance and, therefore, could have an adverse effect on our financial condition and results of operations.

In addition, a significant percentage of the premiums we earn each year in our U.S. mortgage insurance business are renewal premiums from insurance policies written in previous years. We estimate that approximately 87%, 91% and 95%, respectively, of our U.S. gross premiums earned in each of the years ended December 31, 2013, 2012 and 2011 were renewal premiums. As a result, the length of time insurance remains in-force is an important determinant of our mortgage insurance revenues. Fannie Mae, Freddie Mac and many other mortgage investors in the United States generally permit a homeowner to ask his loan servicer to cancel his mortgage insurance when the principal amount of the mortgage falls below 80% of the home s value. Factors that tend to reduce the length of time our mortgage insurance remains in-force include:

declining interest rates, which may result in the refinancing of the mortgages underlying our insurance policies with new mortgage loans that may not require mortgage insurance or that we do not insure;

significant appreciation in the value of homes, which causes the size of the mortgage to decrease below 80% of the value of the home and enables the borrower to request cancellation of the mortgage insurance; and

changes in mortgage insurance cancellation requirements under applicable federal law or mortgage insurance cancellation practices by mortgage lenders and investors.

Our U.S. policy persistency rates increased from 46% for the year ended December 31, 2003 to elevated levels of 85%, 81% and 81% for the years ended December 31, 2011, 2012 and 2013, respectively. A decrease in persistency in the U.S. market generally would reduce the amount of our insurance in-force and could have an adverse effect on our financial condition and results of operations. However, higher persistency on certain products, especially A minus, Alt-A, ARMs and certain 100% loan-to-value loans, could have an adverse effect if claims generated by such products remain elevated or increase.

84

The amount of mortgage insurance we write in the United States could decline significantly if alternatives to private mortgage insurance are used or lower coverage levels of mortgage insurance are selected.

There are a variety of alternatives to private mortgage insurance that may reduce the amount of mortgage insurance we write in the United States. These alternatives include:

originating mortgages that consist of two simultaneous loans, known as simultaneous seconds, comprising a first mortgage with a loan-to-value ratio of 80% and a simultaneous second mortgage for the excess portion of the loan, instead of a single mortgage with a loan-to-value ratio of more than 80%;

using government mortgage insurance programs, including those of the FHA and the VA;

holding mortgages in the lenders own loan portfolios and self-insuring;

using programs, such as those offered by Fannie Mae and Freddie Mac, requiring lower mortgage insurance coverage levels;

originating and securitizing loans in mortgage-backed securities whose underlying mortgages are not insured with private mortgage insurance or which are structured so that the risk of default lies with the investor, rather than a private mortgage insurer; and

using credit default swaps or similar instruments, instead of private mortgage insurance, to transfer credit risk on mortgages. A decline in the use of private mortgage insurance in connection with high loan-to-value home mortgages for any reason would reduce the demand for flow mortgage insurance.

We cede a portion of our U.S. mortgage insurance business to mortgage reinsurance companies affiliated with our mortgage lending customers, and this could reduce our profitability.

We, like other mortgage insurers, offer opportunities to our mortgage lending customers that are designed to allow them to participate in the risks and rewards of the mortgage insurance business. Many of the major mortgage lenders with which we do business have established captive mortgage reinsurance subsidiaries. These reinsurance subsidiaries assume a portion of the risks associated with the lender s insured mortgage loans in exchange for a percentage of the premiums. In most cases, our reinsurance coverage is an excess of loss arrangement with a limited band of exposure for the reinsurer. This means that we are required to pay the first layer of losses arising from defaults in the covered mortgages, the reinsurer indemnifies us for the next layer of losses, and we pay any losses in excess of the reinsurer s obligations. The effect of these arrangements historically has been a reduction in the profitability and return on capital of this business to us. We advised each captive reinsurer with whom we do business under an excess of loss arrangement that effective January 1, 2009 we will reinsure only on a quota share basis. For the years ended December 31, 2013 and 2012, approximately 1% and 2%, respectively, of our U.S. primary new risk written was subject to captive mortgage reinsurance. U.S. mortgage insurance premiums ceded to these reinsurers were \$22 million, \$52 million and \$93 million for the years ended December 31, 2013, 2012 and 2011, respectively. U.S. mortgage insurance loss reserves ceded to these reinsurers were \$44 million, \$80 million and \$178 million for the years ended December 31, 2013, 2012 and 2011, respectively. These arrangements can either favorably or unfavorably affect our profitability within a given calendar year depending upon whether or not the reinsurer s layer of coverage is attaching and whether or not there are sufficient assets in the captive trust available for payment of claims, thereby covering some portion of losses.

Given the recent business changes to captive reinsurance arrangements, at the end of 2008, the majority of our excess of loss captive reinsurance arrangements was in runoff with no new books of business expected to be added going forward. Additionally, throughout 2009, many lender captive reinsurers have chosen to place their captives into runoff as well. Nonetheless, we will continue to benefit from captive reinsurance on our 2005 through 2008 books of business, although to a lesser extent than in prior periods.

85

Potential liabilities in connection with our U.S. contract underwriting services could have an adverse effect on our financial condition and results of operations.

We offer contract underwriting services to certain of our mortgage lenders in the United States, pursuant to which our employees and contractors work directly with the lender to determine whether the data relating to a borrower and a proposed loan contained in a mortgage loan application file complies with the lender s loan underwriting guidelines or the investor s loan purchase requirements. In connection with that service, we also compile the application data and submit it to the automated underwriting systems of Fannie Mae and Freddie Mac, which independently analyze the data to determine if the proposed loan complies with their investor requirements.

Under the terms of our contract underwriting agreements, we agree to indemnify the lender against losses incurred in the event that we make material errors in determining whether loans processed by our contract underwriters meet specified underwriting or purchase criteria, subject to contractual limitations on liability. As a result, we assume credit and interest rate risk in connection with our contract underwriting services. Worsening economic conditions, a deterioration in the quality of our underwriting services or other factors have caused and could further cause our contract underwriting liabilities to increase and have an adverse effect on our financial condition and results of operations. Although we have established reserves to provide for potential claims in connection with our contract underwriting services, we have limited historical experience that we can use to establish reserves for these potential liabilities, and these reserves may not be adequate to cover liabilities that may arise.

Other Risks

We may not realize the anticipated benefits of our expense reduction plan, and we may lose key personnel related to actions like this as well as general uncertainty in the timing of our turnaround.

On June 6, 2013, we announced an expense reduction plan which eliminated approximately 400 positions, including 150 open positions that will not be filled, and will reduce related information technology and program spending to improve the operating performance of our businesses. When fully implemented, we expect to realize approximately \$80 million to \$90 million in annual pre-tax expense savings primarily related to these actions. We recorded a pre-tax non-operating charge of \$20 million in the second quarter of 2013 reflecting severance, outplacement and other costs associated with the expense reduction plan. We cannot provide assurance that the anticipated expense reduction will be achieved in full. In addition, we may lose key personnel due to uncertainty in our turnaround and related actions such as the expense reduction plan.

Adverse market or other conditions might further delay or impede the planned IPO of our mortgage insurance business in Australia.

On November 3, 2011, we announced our plan to sell up to 40% of our Australian mortgage insurance business through an IPO during 2012. On April 17, 2012, we announced a new timeframe for completing the planned Australian IPO of early 2013 and in November 2012 updated this to the fourth quarter of 2013 or later. The execution of the Australian IPO is a strategic priority for 2014, but execution is subject to market conditions, valuation considerations, including business performance, and regulatory considerations. There can be no assurance that the Australian IPO can be executed during 2014, on the desired terms, or at all.

The information in this Annual Report concerning the Australian IPO securities is not an offer to sell, or a solicitation of an offer to buy, any securities. The Australian IPO securities referred to in this Annual Report have not been and will not be registered under the U.S. Securities Act of 1933 and may not be offered or sold in the United States except pursuant to an exemption from, or in a transaction not subject to, the registration requirements of the U.S. Securities Act of 1933. If an offer of Australian IPO securities which requires disclosure in Australia is made, a disclosure document for the offer will be prepared at that time. Any person who wishes to apply to acquire Australian IPO securities will need to complete the application form that will be in or will

86

accompany the disclosure document. In addition, the information in this Annual Report concerning the Australian IPO securities is not intended for public distribution in Australia.

We have agreed to make payments to GE based on the projected amounts of certain tax savings we expect to realize as a result of our IPO. We will remain obligated to make these payments even if we do not realize the related tax savings and the payments could be accelerated in the event of certain changes in control.

Under the Tax Matters Agreement, we have an obligation to pay GE a fixed amount over approximately the next 10 years. This fixed obligation, the estimated present value of which was \$245 million and \$279 million as of December 31, 2013 and 2012, respectively, equals 80% (subject to a cumulative \$640 million maximum amount) of the tax savings projected as a result of our IPO in 2004. Even if we fail to generate sufficient taxable income to realize the projected tax savings, we will remain obligated to pay GE, and this could have a material adverse effect on our financial condition and results of operations. We could also, subject to regulatory approval, be required to pay GE on an accelerated basis in the event of certain changes in control of our company.

Provisions of our certificate of incorporation and bylaws and our Tax Matters Agreement with GE may discourage takeover attempts and business combinations that stockholders might consider in their best interests.

Our certificate of incorporation and bylaws include provisions that may have anti-takeover effects and may delay, deter or prevent a takeover attempt that our stockholders might consider in their best interests. For example, our certificate of incorporation and bylaws:

permit our Board of Directors to issue one or more series of preferred stock;

limit the ability of stockholders to remove directors;

limit the ability of stockholders to fill vacancies on our Board of Directors;

limit the ability of stockholders to call special meetings of stockholders and take action by written consent; and

impose advance notice requirements for stockholder proposals and nominations of directors to be considered at stockholder meetings.

Under our Tax Matters Agreement with GE, if any person or group of persons other than GE or its affiliates gains the power to direct the management and policies of our company, we could become obligated immediately to pay to GE the total present value of all remaining tax benefit payments due to GE over the full term of the agreement. The estimated present value of our fixed obligation as of December 31, 2013 and 2012 was \$245 million and \$279 million, respectively. Similarly, if any person or group of persons other than us or our affiliates gains effective control of one of our subsidiaries, we could become obligated to pay to GE the total present value of all such payments due to GE allocable to that subsidiary, unless the subsidiary assumes the obligation to pay these future amounts under the Tax Matters Agreement and certain conditions are met. The acceleration of payments would be subject to the approval of certain state insurance regulators, and we are obligated to use our reasonable best efforts to seek these approvals. This feature of the agreement could adversely affect a potential merger or sale of our company. It could also limit our flexibility to dispose of one or more of our subsidiaries, with adverse implications for any business strategy dependent on such dispositions.

Risks Relating to Our Common Stock

The Board of Directors has decided to suspend dividends on our common stock until further notice.

We paid quarterly dividends on our common stock from our IPO in May 2004 until November 2008 when the Board of Directors decided to suspend the payment of dividends on our common stock to enhance our liquidity and capital position as a result of the global financial crisis and the challenging economic environment. We cannot assure you when, whether or at what level we will resume paying dividends on our common

stock.

87

Our stock price will fluctuate.

Stock markets in general, and our common stock in particular, have experienced significant price and volume volatility since late 2008. The market price and volume of our common stock may continue to be subject to significant fluctuations due not only to general stock market conditions but also to a change in sentiment in the market regarding our industry generally, as well as investor concern about some of our product lines, including but not limited to mortgage and long-term care insurance, our operations, business prospects, liquidity and capital positions. In addition to the risk factors discussed above, the price and volume volatility of our common stock may be affected by, among other issues:

our financial performance and condition and future prospects;

operating results that vary from the expectations of securities analysts and investors;

operating and securities price performance of companies that investors consider to be comparable to us;

announcements of strategic developments, acquisitions and other material events by us or our competitors;

changes in global financial markets and global economies and general market conditions;

rating agency announcements or actions with respect to the ratings of our company and our subsidiaries;

changes in laws and regulations affecting our business; and

market prices for our equity securities.

Stock price volatility and a decrease in our stock price could make it difficult for us to raise equity capital or, if we are able to raise equity capital, could result in substantial dilution to our existing stockholders.

Item 1B. Unresolved Staff Comments

We have no unresolved comments from the staff of the SEC.

Item 2. Properties

We own our headquarters facility in Richmond, Virginia, which consists of approximately 461,190 square feet in four buildings, as well as several facilities in Lynchburg, Virginia with approximately 450,360 square feet. In addition, we lease approximately 273,508 square feet of office space in 15 locations throughout the United States. We also own two buildings outside the United States with approximately 108,260 square feet, and we lease approximately 338,340 square feet in 48 locations outside the United States.

Most of our leases in the United States and other countries have lease terms of three to five years. Although some leases have longer terms, no lease has an expiration date beyond 2022. Our aggregate annual rental expense under all leases was \$24 million during the year ended December 31, 2013.

We believe our properties are adequate for our business as presently conducted.

Item 3. Legal Proceedings

We face the risk of litigation and regulatory investigations and actions in the ordinary course of operating our businesses, including the risk of class action lawsuits. Our pending legal and regulatory actions include proceedings specific to us and others generally applicable to business practices in the industries in which we operate. In our insurance operations, we are, have been, or may become subject to class actions and individual

88

suits alleging, among other things, issues relating to sales or underwriting practices, increases to in-force long-term care insurance premiums, payment of contingent or other sales commissions, claims payments and procedures, product design, product disclosure, administration, additional premium charges for premiums paid on a periodic basis, denial or delay of benefits, charging excessive or impermissible fees on products, recommending unsuitable products to customers, our pricing structures and business practices in our mortgage insurance businesses, such as captive reinsurance arrangements with lenders and contract underwriting services, violations of RESPA or related state anti-inducement laws, and mortgage insurance policy rescissions and curtailments, and breaching fiduciary or other duties to customers, including but not limited to breach of customer information. Plaintiffs in class action and other lawsuits against us may seek very large or indeterminate amounts which may remain unknown for substantial periods of time. In our investment-related operations, we are subject to litigation involving commercial disputes with counterparties. We are also subject to litigation arising out of our general business activities such as our contractual and employment relationships. In addition, we are also subject to various regulatory inquiries, such as information requests, subpoenas, books and record examinations and market conduct and financial examinations from state, federal and international regulators and other authorities. A substantial legal liability or a significant regulatory action against us could have an adverse effect on our business, financial condition and results of operations. Moreover, even if we ultimately prevail in the litigation, regulatory action or investigation, we could suffer significant reputational harm, which could have an adverse effect on our business, financial condition or results of operations.

In early 2006 as part of an industry-wide review, one of our U.S. mortgage insurance subsidiaries received an administrative subpoena from the Minnesota Department of Commerce, which has jurisdiction over insurance matters, with respect to our reinsurance arrangements, including captive reinsurance transactions with lender-affiliated reinsurers. Since 2006, the Minnesota Department of Commerce has periodically requested additional information. We are engaged in discussions with the Minnesota Department of Commerce to resolve the review and we will continue to cooperate as appropriate with respect to any follow-up requests or inquiries. Inquiries from other regulatory bodies with respect to the same subject matter have been resolved or dormant for a number of years.

Beginning in December 2011 and continuing through January 2013, one of our U.S. mortgage insurance subsidiaries was named along with several other mortgage insurance participants and mortgage lenders as a defendant in twelve putative class action lawsuits alleging that certain captive reinsurance arrangements were in violation of RESPA. Those cases are captioned as follows: Samp, et al. v. JPMorgan Chase Bank, N.A., et al., United States District Court for the Central District of California; White, et al., v. The PNC Financial Services Group, Inc., et al., United States District Court for the Eastern District of Pennsylvania; Menichino, et al. v. Citibank NA, et al., United States District Court for the Western District of Pennsylvania; McCarn, et al. v. HSBC USA, Inc., et al., United States District Court for the Eastern District of California; Manners, et al., v. Fifth Third Bank, et al., United States District court for the Western District of Pennsylvania; Riddle, et al. v. Bank of America Corporation, et al., United States District Court for the Eastern District of Pennsylvania; Rulison et al. v. ABN AMRO Mortgage Group, Inc. et al., United States District Court for the Southern District of New York; Barlee, et al. v. First Horizon National Corporation, et al., United States District Court for the Eastern District of Pennsylvania; Cunningham, et al. v. M&T Bank Corp., et al., United States District Court for the Middle District of Pennsylvania; Orange, et al. v. Wachovia Bank, N.A., et al., United States District Court for the Central District of California; Hill et al. v. Flagstar Bank, FSB, et al., United States District Court for the Eastern District of Pennsylvania; and Moriba BA, et al. v. HSBC USA, Inc., et al., United States District Court for the Eastern District of Pennsylvania. Plaintiffs allege that captive reinsurance arrangements with providers of private mortgage insurance whereby a mortgage lender through captive reinsurance arrangements received a portion of the borrowers private mortgage insurance premiums were in violation of RESPA and unjustly enriched the defendants for which plaintiffs seek declaratory relief and unspecified monetary damages, including restitution. The McCarn case was dismissed by the Court with prejudice as to our subsidiary and certain other defendants on November 9, 2012. On July 3, 2012, the Rulison case was voluntarily dismissed by the plaintiffs. The Barlee case was dismissed by the Court with prejudice as to our subsidiary and certain other defendants on February 27, 2013. The Manners case was dismissed by voluntary stipulation in March 2013. In early May, 2013, the Samp

89

and *Orange* cases were dismissed with prejudice as to our subsidiary. Plaintiffs appealed both of those dismissals, but have since withdrawn those appeals. The *White* case was dismissed by the court without prejudice on June 20, 2013, and on July 5, 2013 plaintiffs filed a second amended complaint again naming our U.S. mortgage insurance subsidiary as a defendant. On July 22, 2013, we moved to dismiss the second amended complaint. In the *Riddle*, *Hill*, *Ba* and *Cunningham* cases, the defendants motions to dismiss were denied, but the Court in the *Riddle*, *Hill* and *Cunningham* cases limited discovery at this stage to issues surrounding whether the case should be dismissed on statute of limitations grounds. In the *Hill* case, on December 17, 2013 we moved for summary judgment dismissing the complaint. In the *Riddle* case, in late November, 2013, the Court granted our motion for summary judgment dismissing the case. Plaintiffs have appealed that dismissal. The *Menichino* case was dismissed by the court without prejudice as to our subsidiary and certain other defendants on July 19, 2013. Plaintiffs filed a second amended complaint again naming our U.S. mortgage insurance subsidiary as a defendant and we moved to dismiss the second amended complaint. We intend to vigorously defend the remaining actions.

In December 2009, one of our non-insurance subsidiaries, one of the subsidiary s officers and Genworth Financial, Inc. were named in a putative class action lawsuit captioned *Michael J. Goodman and Linda Brown v. Genworth Financial Wealth Management, Inc., et al.*, in the United States District Court for the Eastern District of New York. Plaintiffs allege securities law and other violations involving the selection of mutual funds by our subsidiary on behalf of certain of its Private Client Group clients. The lawsuit seeks unspecified monetary damages and other relief. In response to our motion to dismiss the complaint in its entirety, the Court granted the motion to dismiss the state law fiduciary duty claim and denied the motion to dismiss the remaining federal claims. Oral argument on plaintiffs motion to certify a class was conducted on January 30, 2013, but the Court has not yet issued a decision. We will continue to vigorously defend this action.

As previously disclosed, in April 2012, two of our U.S. mortgage insurance subsidiaries were named as respondents in two arbitrations, one brought by Bank of America, N.A. and one brought by Countrywide Home Loans, Inc. and Bank of America, N.A. as claimants. Claimants alleged breach of contract and breach of the covenant of good faith and fair dealing and sought in excess of \$834 million of damages, as well as interest, punitive damages and a declaratory judgment relating to our denial, curtailment and rescission of mortgage insurance coverage. Subject to GSE approval, we reached an agreement on December 31, 2013 to resolve a portion of both arbitrations with respect to rescission practices. Under the agreement, Genworth, Bank of America, N.A and Countrywide Home Loans, Inc. have agreed to a fixed number of loans for which Genworth will reinstate mortgage insurance coverage representing a portion of the loans with rescinded coverage. Going forward, as to the loans insured by Genworth that are the subject of the agreement, including those loans that were the subject of the arbitrations, Genworth has agreed to cease all future rescission activity and pay a percentage of the claim amount otherwise payable, with no obligation for the remaining percentage. Genworth s net economic impact of the terms of settlement fall within its previously established reserve amounts for reinstatements and had no income statement impact in the fourth quarter of 2013. The agreement resolves substantially all outstanding claims related to the rescissions of coverage on loans originated or acquired by Bank of America, N.A and Countrywide Home Loans, Inc. prior to 2009. Genworth believes that the rescission settlement resolves approximately \$800 million of alleged damages and that claimants remaining demand is in excess of \$150 million relating to curtailment and denial practices; however, we are unable to estimate the precise remaining disputed amount, in part because we continue to curtail claims, and claimants demand includes unspecified punitive damages. In addition to GSE approval, consummation of the settlement is also conditioned upon the parties prior negotiation and execution of a definitive agreement requiring submission of curtailment and denial disputes to a binding alternative dispute proceeding (Curtailment ADR Agreement). Either party may terminate the agreement if the definitive Curtailment ADR Agreement is not executed by March 31, 2014. The parties continue to negotiate the terms of a Curtailment ADR Agreement. Genworth plans to continue to vigorously defend its practices.

At this time, we cannot determine or predict the ultimate outcome of any of the pending legal and regulatory matters specifically identified above or the likelihood of potential future legal and regulatory matters against us.

90

Table of Contents

We also are not able to provide an estimate or range of possible losses related to these matters. Therefore, we cannot ensure that the current investigations and proceedings will not have a material adverse effect on our business, financial condition or results of operations. In addition, it is possible that related investigations and proceedings may be commenced in the future, and we could become subject to additional unrelated investigations and lawsuits. Increased regulatory scrutiny and any resulting investigations or proceedings could result in new legal precedents and industry-wide regulations or practices that could adversely affect our business, financial condition and results of operations.

Item 4. Mine Safety Disclosures

Not applicable.

91

PART II

Item 5. Market for Registrant's Common Equity, Related Stockholder Matters and Issuer Purchases of Equity Securities Market for Common Stock

Our Class A Common Stock is listed on the New York Stock Exchange under the symbol GNW. The following table sets forth the high and low intra-day sales prices per share of our Class A Common Stock, as reported by the New York Stock Exchange, for the periods indicated:

2013	High	Low
First Quarter	\$ 10.74	\$ 7.66
Second Quarter	\$ 11.48	\$ 8.98
Third Quarter	\$ 13.79	\$ 11.48
Fourth Quarter	\$ 15.78	\$ 12.48
2012	High	Low
2012 First Quarter	High \$ 9.68	Low \$ 6.57
First Quarter	\$ 9.68	\$ 6.57

As of February 12, 2014, we had 290 holders of record of our Class A Common Stock.

Common Stock Performance Graph

The following performance graph and related information shall not be deemed soliciting material nor to be filed with the SEC, nor shall such information be incorporated by reference into any future filings under the Securities Act of 1933 or the Securities Exchange Act of 1934, each as amended, except to the extent we specifically incorporate it by reference into such filing.

The following graph compares the cumulative total stockholder return on our Class A Common Stock with the cumulative total stockholder return on the S&P 500 Insurance Index and the S&P 500 Stock Index.

2008	2009	2010	2011	2012	2013
\$ 100.00	\$ 401.06	\$ 464.31	\$ 231.45	\$ 265.37	\$ 548.76
\$ 100.00	\$ 113.90	\$ 131.89	\$ 120.97	\$ 144.07	\$ 211.36
\$ 100.00	\$ 126.46	\$ 145.51	\$ 148.59	\$ 172.37	\$ 228.19
	\$ 100.00 \$ 100.00	\$ 100.00 \$ 401.06 \$ 100.00 \$ 113.90	\$ 100.00 \$ 401.06 \$ 464.31 \$ 100.00 \$ 113.90 \$ 131.89	\$ 100.00 \$ 401.06 \$ 464.31 \$ 231.45 \$ 100.00 \$ 113.90 \$ 131.89 \$ 120.97	\$ 100.00 \$ 401.06 \$ 464.31 \$ 231.45 \$ 265.37 \$ 100.00 \$ 113.90 \$ 131.89 \$ 120.97 \$ 144.07

Dividends

In November 2008, to enhance our liquidity and capital position in the challenging market environment, our Board of Directors suspended the payment of dividends on our common stock indefinitely. The declaration and payment of future dividends to holders of our common stock will be at the discretion of our Board of Directors and will depend on many factors including our receipt of dividends from our operating subsidiaries, our financial condition and net income, the capital requirements of our subsidiaries, legal requirements, regulatory constraints, our credit and financial strength ratings and such other factors as the Board of Directors deems relevant. We cannot assure you when, whether or at what level we will resume paying dividends on our common stock.

See Item 7 Management s Discussion and Analysis of Financial Condition and Results of Operations for additional information.

We act as a holding company for our subsidiaries and do not have any significant operations of our own. As a result, our ability to pay dividends in the future will depend on receiving dividends from our subsidiaries. Our insurance subsidiaries are subject to the laws of the jurisdictions in which they are domiciled and licensed and consequently are limited in the amount of dividends that they can pay. See Part I Item

1 Business Regulation.

Item 6. Selected Financial Data

The following table sets forth selected financial information. The selected financial information as of December 31, 2013 and 2012 and for the years ended December 31, 2013, 2012 and 2011 has been derived from our consolidated financial statements, which have been audited by KPMG LLP and are included in Item 8 Financial Statements and Supplementary Data. You should read this information in conjunction with the information under Item 7 Management s Discussion and Analysis of Financial Condition and Results of Operations, our consolidated financial statements, the related notes and the accompanying independent registered public accounting firm s report, which are included in Item 8 Financial Statements and Supplementary Data.

	Years ended December 31,						
(Amounts in millions)	2013	2012	2011	2010	2009		
Consolidated Statements of Income Information							
Revenues:							
Premiums	\$ 5,148	\$ 5,041	\$ 5,688	\$ 5,833	\$ 6,004		
Net investment income	3,271	3,343	3,380	3,266	3,033		
Net investment gains (losses) (1)	(37)	27	(195)	(143)	(1,040)		
Insurance and investment product fees and other	1,021	1,229	1,050	760	779		
Total revenues	9,403	9,640	9,923	9,716	8,776		
Benefits and expenses:							
Benefits and operating expenses	7,861	8,558	9,287	9,402	9,308		
Interest expense	492	476	506	457	393		
Total benefits and expenses	8,353	9,034	9,793	9,859	9,701		
Income (loss) from continuing operations before income taxes	1,050	606	130	(143)	(925)		
Provision (benefit) for income taxes	324	138	(11)	(279)	(440)		
Provision (benefit) for income taxes	324	130	(11)	(219)	(440)		
Income (loss) from continuing operations	726	468	141	136	(485)		
Income (loss) from discontinued operations, net of taxes (2)	(12)	57	36	45	33		
•	,						
Net income (loss)	714	525	177	181	(452)		
Less: net income attributable to noncontrolling interests (3)	154	200	139	143	61		
2005. Not income distributable to noncontrolling interests	131	200	137	113	OI		
Net income (loss) available to Genworth Financial, Inc. s common							
stockholders	\$ 560	\$ 325	\$ 38	\$ 38	\$ (513)		
Stockholders	\$ 500	φ 323	Φ 30	ф <i>3</i> 6	\$ (313)		
Income (loss) from continuing operations available to Genworth							
Financial, Inc. s common stockholders per common share:							
Basic	\$ 1.16	\$ 0.55	\$	\$ (0.01)	\$ (1.21)		
Diluted (4)	\$ 1.15	\$ 0.54	\$	\$ (0.01)	\$ (1.21)		
Income (loss) from discontinued operations, net of taxes, available to							
Genworth Financial, Inc. s common stockholders per common share:							
Basic (2)	\$ (0.02)	\$ 0.12	\$ 0.07	\$ 0.09	\$ 0.07		
Dasic	\$ (0.02)	\$ 0.12	\$ 0.07	\$ 0.09	\$ 0.07		
(2)							
Diluted (2)	\$ (0.02)	\$ 0.12	\$ 0.07	\$ 0.09	\$ 0.07		
Net income (loss) available to Genworth Financial, Inc. s common							
stockholders per common share:	ф. 1.12	6.066	Φ 0.00	¢ 0.00	φ (1.1A)		
Basic	\$ 1.13	\$ 0.66	\$ 0.08	\$ 0.08	\$ (1.14)		

Edgar Filing: GENWORTH FINANCIAL INC - Form 10-K

Diluted (4)	\$ 1.12	\$ 0.66	\$ 0.08	\$ 0.08	\$ (1.14)
(5)					
Weighted-average common shares outstanding: (5)					
Basic	493.6	491.6	490.6	489.3	451.1
(4)					
Diluted ⁽⁴⁾	498.7	494.4	493.5	493.9	451.1
Cash dividends declared per common share	¢	\$	\$	\$	\$
Cash dividends declared per common share	φ	φ	φ	φ	φ

Table of Contents										
		Years ended December 31,								
(Amounts in millions)	2013			2012	CIIG	2011		2010		2009
Selected Segment Information										
Total revenues:										
U.S. Life Insurance	\$	6,330	\$	6,250	\$	6,130	\$	5,786	\$	4,797
International Mortgage Insurance	Ψ	1,361	Ψ	1,408	Ψ	1,507	Ψ	1,372	Ψ	1,259
U.S. Mortgage Insurance		616		676		702		733		811
International Protection		786		822		1,022		1,112		1,301
Runoff		302		381		525		665		672
Corporate and Other		8		103		37		48		(64)
Corporate and Other		0		103		31		40		(04)
Total	\$	9,403	\$	9,640	\$	9,923	\$	9,716	\$	8,776
Income (loss) from continuing operations available to Genworth Financial, Inc. s common stockholders:										
U.S. Life Insurance	\$	384	\$	274	\$	356	\$	215	\$	(183)
International Mortgage Insurance		372		349		353		369		331
U.S. Mortgage Insurance		37		(114)		(494)		(578)		(437)
International Protection		39		(59)		90		73		45
Runoff		49		58		(37)		19		(46)
Corporate and Other		(309)		(240)		(266)		(105)		(256)
Total	\$	572	\$	268	\$	2	\$	(7)	\$	(546)
Consolidated Balance Sheet Information										
Total investments	\$	68,613	\$	74,379	\$	71,902	\$	68,433	\$	63,512
All other assets (6)		39,432		38,494		39,779		41,432		43,001
Assets associated with discontinued operations (2)		57,152		439		506				
Assets associated with discontinued operations				439		306		517		451
Total assets	\$ 1	108,045	\$	113,312	\$	112,187	\$	110,382	\$	106,964
Policyholder liabilities	\$	70,544	\$	71,609	\$	70,363	\$	69,323	\$	69,371
Non-recourse funding obligations		2,038		2,066		3,256		3,437		3,443
Short-term borrowings										930
Long-term borrowings		5,161		4,776		4,726		4,952		3,641
All other liabilities		14,682		17,019		17,630		19,079		17,531
Liabilities associated with discontinued operations (2)				61		80		81		76
Total liabilities	\$	92,425	\$	95,531	\$	96,055	\$	96,872	\$	94,992
Accumulated other comprehensive income (loss)	\$	2,542	\$	5,202	\$	4,047	\$	1,506	\$	(172)
(2)				, -		1				` ' '

1,227

15,620

5,104

272

1,288

4,489

218

\$ 16,132

4,604

\$ 17,781

\$ 1,096

\$ 13,510

4,885

133

1,061

5,878

56

\$ 11,972

Noncontrolling interests (3)

Total stockholders equity

Asset valuation reserve

Statutory capital and surplus (8)

U.S. Statutory Financial Information (7)

On April 1, 2009, we adopted new accounting guidance related to the recognition and presentation of other-than-temporary impairments. This accounting guidance modified the presentation of other-than-temporary impairments for certain debt securities to only present the impairment loss in net income (loss) that represents the credit loss associated with the other-than-temporary impairment with the remaining impairment loss being presented in other comprehensive income (loss).

On August 30, 2013, we sold our wealth management business. This business was accounted for as discontinued operations and its financial position and results of operations were separately reported for all periods presented. Also included in discontinued operations was our tax and advisor unit, GFIS, which was part of our wealth management business until its sale on April 2, 2012. See note 25 in our

consolidated financial statements under
Item 8 Financial Statements and Supplementary Data for additional information related to discontinued operations.

Noncontrolling interests relate to the IPO of our Canadian mortgage insurance business in July 2009 which reduced our ownership percentage to 57.5%. We currently hold approximately 57.4% of the outstanding

95

Table of Contents

- common shares of Genworth Canada on a consolidated basis. See note 24 in our consolidated financial statements under Item 8 Financial Statements and Supplementary Data for additional information related to noncontrolling interests.
- Under applicable accounting guidance, companies in a loss position are required to use basic weighted-average common shares outstanding in the calculation of diluted loss per share. Therefore, as a result of our net loss available to Genworth Financial, Inc. s common stockholders and our loss from continuing operations available to Genworth Financial, Inc. s common stockholders for December 31, 2009, the inclusion of 1.9 million of shares for stock options, restricted stock units (RSUs) and stock appreciation rights (SARs) would have been antidilutive to the calculations. If we had not incurred a net loss available to Genworth Financial, Inc. s common stockholders and a loss from continuing operations available to Genworth Financial, Inc. s common stockholders for 2009, dilutive potential common shares would have been 453.0 million. Also, as a result of our loss from continuing operations available to Genworth Financial, Inc. s common stockholders for the year ended December 31, 2010, we used basic weighted-average common shares outstanding in the calculation of diluted loss from continuing operations available to Genworth Financial, Inc. s common stockholders per share.
- (5) The number of shares used in our calculation of diluted earnings per common share in 2009, 2010, 2011, 2012 and 2013 was affected by the additional shares of Class A Common Stock issuable under Equity Units, stock options, RSUs and SARs and was calculated using the treasury method. In May 2009, stockholders approved, and in July 2009 we commenced, an offer to eligible employees to exchange eligible stock options and SARs (the Eligible Options and SARs) for a reduced number of stock options and SARs (collectively, the Replacement Awards). In August 2009, we granted the Replacement Awards, consisting of an aggregate of 2.6 million new stock options and 308,210 new SARs, in exchange for the Eligible Options and SARs surrendered in the exchange offer. Weighted-average shares outstanding also increased reflecting a public offering of 55.2 million shares of our Class A Common Stock in September 2009.
- We have several significant reinsurance transactions with UFLIC, an affiliate of our former parent, in which we ceded certain blocks of structured settlement annuities, variable annuities and long-term care insurance. As a result of these transactions, we transferred investment securities to UFLIC and recorded a reinsurance recoverable that was included in all other assets. For a discussion of this transaction, refer to note 9 in our consolidated financial statements under Item 8 Financial Statements and Supplementary Data.
- We derived the U.S. Statutory Financial Information from Annual Statements of our U.S. insurance company subsidiaries that were filed with the insurance departments in states where we are domiciled and were prepared in accordance with statutory accounting practices prescribed or permitted by the insurance departments in states where we are domiciled. These statutory accounting practices vary in certain material respects from U.S. GAAP.
- (8) Combined statutory capital and surplus for our U.S. domiciled insurance subsidiaries includes surplus notes issued by our U.S. life insurance subsidiaries and statutorily required contingency reserves held by our U.S. mortgage insurance subsidiaries.

96

Item 7. Management s Discussion and Analysis of Financial Condition and Results of Operations

The following discussion and analysis of our consolidated financial condition and results of operations should be read in conjunction with our audited consolidated financial statements and related notes included in Item 8 Financial Statements and Supplementary Data.

Overview

Our business

We are a leading financial services company dedicated to providing insurance, investment and financial solutions to our customers, with a presence in more than 25 countries. We operate through three divisions: U.S. Life Insurance, Global Mortgage Insurance and Corporate and Other. Under these divisions, there are five operating business segments. The U.S. Life Insurance Division includes the U.S. Life Insurance segment. The Global Mortgage Insurance Division includes the International Mortgage Insurance and U.S. Mortgage Insurance segments. The Corporate and Other Division includes the International Protection and Runoff segments and Corporate and Other activities. The following discussion reflects our operating segments:

U.S. Life Insurance. We offer and manage a variety of insurance and fixed annuity products in the United States. Our primary products include life insurance, long-term care insurance and fixed annuities.

International Mortgage Insurance. We are a leading provider of mortgage insurance products and related services in Canada and Australia and also participate in select European and other countries. Our products predominantly insure prime-based, individually underwritten residential mortgage loans, also known as flow mortgage insurance. We also selectively provide mortgage insurance on a structured, or bulk, basis that aids in the sale of mortgages to the capital markets and helps lenders manage capital and risk. Additionally, we offer services, analytical tools and technology that enable lenders to operate efficiently and manage risk.

U.S. Mortgage Insurance. In the United States, we offer mortgage insurance products predominantly insuring prime-based, individually underwritten residential mortgage loans, also known as flow mortgage insurance. We selectively provide mortgage insurance on a bulk basis with essentially all of our bulk writings prime-based. Additionally, we offer services, analytical tools and technology that enable lenders to operate efficiently and manage risk.

International Protection. We are a leading provider of payment protection coverages (referred to as lifestyle protection) in multiple European countries and have operations in select other countries. Our lifestyle protection insurance products primarily help consumers meet specified payment obligations should they become unable to pay due to accident, illness, involuntary unemployment, disability or death.

Runoff. The Runoff segment includes the results of non-strategic products which are no longer actively sold. Our non-strategic products primarily include our variable annuity, variable life insurance, institutional, corporate-owned life insurance and other accident and health insurance products. Institutional products consist of: funding agreements, FABNs and GICs. In January 2011, we discontinued new sales of retail and group variable annuities while continuing to service our existing blocks of business. Effective October 1, 2011, we completed the sale of our Medicare supplement insurance business.

We also have Corporate and Other activities which include debt financing expenses that are incurred at the Genworth Holdings level, unallocated corporate income and expenses, eliminations of inter-segment transactions and the results of other businesses that are managed outside of our operating segments, including discontinued operations.

Our financial information

The financial information in this Annual Report on Form 10-K has been derived from our consolidated financial statements.

Revenues and expenses

Our revenues consist primarily of the following:

U.S. Life Insurance. The revenues in our U.S. Life Insurance segment consist primarily of:

net premiums earned on individual term life insurance, individual and group long-term care insurance and single premium immediate annuities with life contingencies;

net investment income and net investment gains (losses) on the segment s separate investment portfolios; and

insurance and investment product fees and other, including surrender charges, mortality and expense risk charges, primarily from universal life insurance policies, and other administrative charges.

International Mortgage Insurance. The revenues in our International Mortgage Insurance segment consist primarily of:

net premiums earned on international mortgage insurance policies; and

net investment income and net investment gains (losses) on the segment s separate investment portfolio.

U.S. Mortgage Insurance. The revenues in our U.S. Mortgage Insurance segment consist primarily of:

net premiums earned on U.S. mortgage insurance policies and premiums assumed through our inter-segment reinsurance with our international mortgage insurance business;

net investment income and net investment gains (losses) on the segment s separate investment portfolio; and

fee revenues from contract underwriting services.

International Protection. The revenues in our International Protection segment consist primarily of:

net premiums earned on lifestyle protection insurance policies;

net investment income and net investment gains (losses) on the segment s separate investment portfolio; and

insurance and investment product fees and other, primarily third-party administration fees.

Runoff. The revenues in our Runoff segment consist primarily of:

net investment income and net investment gains (losses) on the segment s separate investment portfolios; and

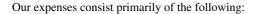
insurance and investment product fees and other, including mortality and expense risk charges, primarily from variable annuity contracts, and other administrative charges.

Corporate and Other. The revenues in Corporate and Other consist primarily of:

unallocated net investment income and net investment gains (losses); and

insurance and investment product fees from non-core businesses and eliminations of inter-segment transactions.

98



benefits provided to policyholders and contractholders and changes in reserves;

interest credited on general account balances;

acquisition and operating expenses, including commissions, marketing expenses, policy and contract servicing costs, overhead and other general expenses that are not capitalized (shown net of deferrals);

amortization of DAC and other intangible assets;

goodwill impairment charges;

interest and other financing expenses; and

income taxes.

We allocate corporate expenses to each of our operating segments using a methodology that includes allocated capital.

Management s discussion and analysis by segment contains selected operating performance measures including sales and insurance in-force or risk in-force which are commonly used in the insurance industry as measures of operating performance.

Management regularly monitors and reports sales metrics as a measure of volume of new and renewal business generated in a period. Sales refer to: (1) annualized first-year premiums for term life and long-term care insurance products; (2) annualized first-year deposits plus 5% of excess deposits for universal and term universal life insurance products; (3) 10% of premium deposits for linked-benefits products; (4) new and additional premiums/deposits for fixed annuities; (5) new insurance written for mortgage insurance; and (6) net written premiums for our lifestyle protection insurance business. Sales do not include renewal premiums on policies or contracts written during prior periods. We consider annualized first-year premiums/deposits, premium equivalents, new premiums/deposits, new insurance written and net written premiums to be a measure of our operating performance because they represent a measure of new sales of insurance policies or contracts during a specified period, rather than a measure of our revenues or profitability during that period.

Management regularly monitors and reports insurance in-force and risk in-force. Insurance in-force for our life, international mortgage and U.S. mortgage insurance businesses is a measure of the aggregate face value of outstanding insurance policies as of the respective reporting date. For risk in-force in our international mortgage insurance business, we have computed an effective risk in-force amount, which recognizes that the loss on any particular loan will be reduced by the net proceeds received upon sale of the property. Effective risk in-force has been calculated by applying to insurance in-force a factor of 35% that represents our highest expected average per-claim payment for any one underwriting year over the life of our businesses in Canada and Australia. Risk in-force for our U.S. mortgage insurance business is our obligation that is limited under contractual terms to the amounts less than 100% of the mortgage loan value. We consider insurance in-force and risk in-force to be measures of our operating performance because they represent measures of the size of our business at a specific date which will generate revenues and profits in a future period, rather than measures of our revenues or profitability during that period.

We also include information related to loss mitigation activities for our U.S. mortgage insurance business. We define loss mitigation activities as rescissions, cancellations, borrower loan modifications, repayment plans, lender- and borrower-titled pre-sales, claims administration and other loan workouts. Estimated savings related to rescissions are the reduction in carried loss reserves, net of premium refunds and reinstatement of prior rescissions. Estimated savings related to loan modifications and other cure-related loss mitigation actions represent the reduction in carried loss reserves. Estimated savings related to claims mitigation activities represent amounts deducted or curtailed from claims due to acts or omissions by the insured or the servicer with respect

Table of Contents

to the servicing of an insured loan that is not in compliance with obligations under our master policy. For non-cure related actions, including pre-sales, the estimated savings represent the difference between the full claim obligation and the actual amount paid. Loans subject to our loss mitigation actions, the results of which have been included in our reported estimated loss mitigation savings, are subject to re-default and may result in a potential claim in future periods, as well as potential future loss mitigation savings depending on the resolution of the re-defaulted loan. We believe that this information helps to enhance the understanding of the operating performance of our U.S. mortgage insurance business as loss mitigation activities specifically impact current and future loss reserves and level of claim payments.

Management also regularly monitors and reports a loss ratio for our businesses. For our mortgage and lifestyle protection insurance businesses, the loss ratio is the ratio of incurred losses and loss adjustment expenses to net earned premiums. For our long-term care insurance business, the loss ratio is the ratio of benefits and other changes in reserves less tabular interest on reserves less loss adjustment expenses to net earned premiums. We consider the loss ratio to be a measure of underwriting performance in these businesses and helps to enhance the understanding of the operating performance of our businesses.

An assumed tax rate of 35% is utilized in certain adjustments to net operating income and in the explanation of specific variances of operating performance.

These operating measures enable us to compare our operating performance across periods without regard to revenues or profitability related to policies or contracts sold in prior periods or from investments or other sources.

Business trends and conditions

Our business is, and we expect will continue to be, influenced by a number of industry-wide and product-specific trends and conditions.

General conditions and trends affecting our businesses

Financial and economic environment. The stability of both the financial markets and global economies in which we operate impacts the sales, revenue growth and profitability trends of our businesses. While equity and credit markets improved and interest rate spreads were generally stable during the first quarter of 2013, market volatility increased during the remainder of 2013, ending 2013 with credit spreads moderately tighter in most asset classes. Although the U.S. and several international financial markets experienced improvement during 2013, there are still concerns regarding global economies and the rate and strength of recovery.

The U.S. housing market showed signs of recovery during 2012 and 2013 with home prices rising in a number of regions and cities, but ongoing weakness in the U.S. economy continued to impact the rate of recovery. Unemployment and underemployment levels in the United States remained elevated in 2013. We expect unemployment and underemployment levels in the United States to remain at elevated levels relative to those prevailing before 2009 for an extended period and gradually decrease over time. In Canada, stable economic conditions have persisted with housing affordability benefiting from low interest rates and employment growth and average home prices increased modestly during 2013. The unemployment rate in Canada decreased slightly during 2013 and remains near its lowest level since December 2008. In Australia, the overall housing market generally improved as modest economic growth and low interest rates persisted, coupled with average home prices increasing across most regions during 2013, particularly in the fourth quarter of 2013 when it grew at the highest rate since early 2010. Unemployment in Australia increased slightly during 2013, reaching its highest level in three years. Europe remained a challenging region with slow growth or a declining economic environment with lower lending activity and reduced consumer spending, particularly in Greece, Spain, Portugal, Ireland and Italy, in part as a result of actual or anticipated austerity measures, but certain areas within Europe have shown a modest level of improvement during the second half of 2013. The Chinese economy had experienced significant growth over the past decade, but this growth slowed during 2013 as the new Chinese

100

Table of Contents

administration began to implement economic and credit market reforms. Gross domestic product growth in China in 2013 was close to that of 2012, but significantly lower from growth over the last decade. Given the relative size of the Chinese economy, the impact of a significant change in the pace of economic expansion in China could impact global economies, partly as a result of lower commodity imports, particularly those from the Asia Pacific region, including Australia. See Trends and conditions affecting our segments below for a discussion regarding the impacts the financial markets and global economies have on our businesses.

Declining, slow or varied levels of economic growth, coupled with uncertain financial markets and economic outlooks, changes in government policy, regulatory reforms and other changes in market conditions, influenced, and we believe will continue to influence, investment and spending decisions by consumers and businesses as they adjust their consumption, debt, capital and risk profiles in response to these conditions. These trends change as investor confidence in the markets and the outlook for some consumers and businesses shift. As a result, our sales, revenues and profitability trends of certain insurance and investment products have been and could be further impacted negatively or positively going forward. In particular, factors such as government spending, monetary policies, the volatility and strength of the capital markets, anticipated tax policy changes and the impact of global financial regulation reform will continue to affect economic and business outlooks and consumer behaviors moving forward.

The U.S. and international governments, Federal Reserve, other central banks and other legislative and regulatory bodies have taken certain actions to support the economy and capital markets, influence interest rates, influence housing markets and mortgage servicing and provide liquidity to promote economic growth. These include various mortgage restructuring programs implemented or under consideration by the GSEs, lenders, servicers and the U.S. government. Outside of the United States, various governments and central banks have taken and continue to take actions to stimulate economies, stabilize financial systems and improve market liquidity. In aggregate, these actions had a positive effect in the short term on these countries and their markets; however, there can be no assurance as to the future level of impact these types of actions may have on the economic and financial markets, including levels of volatility. A delayed economic recovery period, a U.S. or global recession or regional or global financial crisis could materially and adversely affect our business, financial condition and results of operations.

We manage our product offerings, liquidity, capital, investment and asset-liability management strategies to moderate risk especially during periods of strained economic and financial market conditions. In addition, we continue to review our product and distribution management strategies to align with our strengths, profitability targets and risk tolerance.

Credit and investment markets. The Federal Reserve announced the tapering of its Long-Term Securities Asset Purchase Program in the fourth quarter of 2013, an indicator of its intent to gradually normalize monetary policy. The modest size of the purchase reduction program, \$10.0 billion of U.S. Treasuries and mortgage-backed securities per month, was largely expected. Prices for higher risk assets increased in response to the announcement. In early 2014, the Federal Reserve announced another \$10.0 billion reduction of asset purchases and reiterated its tapering plan. The indicated gradual reductions, if continued through 2014, would conclude the Federal Reserve s asset purchases by the end of 2014. In combination with the tapering news, global interest rates rose on stronger growth expectations for developed economies, including the United States and Europe.

Credit spreads generally tightened in most asset classes with investment grade and high yield securities outperforming other fixed-income asset classes. Spreads for both sectors ended tighter for the year ended December 31, 2013. In emerging markets, however, a number of currencies came under pressure driven by the combination of the Federal Reserve s asset taper program and weakness in commodity prices. Currency weakness was especially pronounced for countries with significant current account deficits and heavy reliance on external funding, causing spreads on their respective sovereign securities to widen and underperform their corporate counterparts.

101

Table of Contents

We recorded net other-than-temporary impairments of \$25 million during 2013 compared to \$106 million during 2012. Impairments have decreased across almost all asset classes due to improving economic conditions. Increases in interest rates have lowered the value of our investments and derivatives, resulting in decreases in net unrealized investment gains on securities of \$1,751 million and derivatives qualifying as hedges of \$590 million in other comprehensive income for the year ended December 31, 2013. Economic conditions will continue to impact the valuation of our investment portfolios and the amount of other-than-temporary impairments.

Looking ahead, while we view the current credit environment as stable and corporate defaults are expected to remain low, company-specific spread widening could occur given an environment in which companies are rewarded to increase debt and return funds to shareholders. In addition, uncertainty relating to developments in emerging markets could continue to result in spread volatility in emerging market bonds. We believe the current credit environment provides us with opportunities to invest across a variety of asset classes, but our returns will continue to be pressured because of low interest rates. The current environment will also provide opportunities to continue execution of various risk management disciplines involving further diversification within the investment portfolio. See Investments and Derivative Instruments for additional information on our investment portfolio.

Trends and conditions affecting our segments

U.S. Life Insurance

Life insurance. Results of our life insurance business are impacted by sales, competitor actions, mortality, persistency, investment yields, expenses, reinsurance and statutory reserve requirements. Additionally, sales of our products and persistency of our insurance in-force are dependent on competitive product features and pricing, underwriting, distribution and customer service. Shifts in consumer demand, competitors actions, relative pricing, return on capital or reinsurance decisions and other factors, such as regulatory matters affecting life insurance policy reserve levels, can also affect our sales levels.

Life insurance sales decreased 67% during 2013 compared to 2012 largely attributable to our term universal life insurance product as we discontinued sales of this product in the fourth quarter of 2012. Sales levels were also lower than expected primarily as a result of slower growth in sales from our universal and term life insurance products reflecting actions taken to transition our portfolio. We plan to continue to broaden our life insurance product portfolio, modify pricing and improve service delivery platforms. This may include further re-pricing of our life insurance products or introducing new universal life insurance offerings, which may continue to include optional long-term care insurance riders. Collectively, these changes are expected to result in a broader set of profitable and competitive product offerings and we expect sales to increase over time.

Throughout 2012 and continuing into 2013, we experienced favorable mortality results in our term universal and term life insurance products as compared to priced mortality assumptions. Mortality levels may deviate each period from historical trends because of a variety of factors. We have experienced lower persistency in 2013 as compared to pricing assumptions for our 10-year term life insurance policies as they go through their post-level rate period. We expect this trend in persistency to continue as these 10-year term life insurance policies approach their post-level rate period and then moderate thereafter. As our 15-year term life insurance policies written in 1999 and 2000 approach their post-level rate period, if this block experiences lower persistency compared to pricing, we could expect additional amortization of DAC and lower profitability in our term life insurance products.

Regulations XXX and AXXX require insurers to establish additional statutory reserves for term life insurance policies with long-term premium guarantees and for certain universal life insurance policies with secondary guarantees. This increases the capital required to write these products. We have committed funding sources for approximately 95% of our anticipated peak level reserves currently required under Regulations XXX and AXXX. The NAIC adopted revised statutory reserving requirements for new and in-force secondary

102

guarantee universal life business subject to AG 38 provisions, which became effective December 31, 2012. These requirements reflected an agreement reached and developed by a NAIC Joint Working Group which included regulators from several states, including New York. The financial impact related to the revised statutory reserving requirements on our in-force reserves subject to the new guidance was not significant as of December 31, 2012. On September 11, 2013, the NYDFS announced that it no longer supported the agreement reached by the NAIC Working Group and that it would require New York licensed companies, including our New York domiciled insurance subsidiary, to use an alternative interpretation of AG 38 for universal life insurance products with secondary guarantees. We have been in discussions with the NYDFS about its alternative interpretation and recorded \$80 million of additional statutory reserves as of December 31, 2013. We continue to work with the NYDFS to determine potential future impacts, if any. The NYDFS has not finalized a permanent update to the regulation. Depending on the final regulation, our New York domiciled insurance subsidiary is statutory reserves could increase significantly over time.

Uncertainties associated with our continued use of U.S.-domiciled captive life reinsurance subsidiaries are primarily related to potential regulatory changes. During 2012, the NAIC began a review of the insurance industry s use of captive life reinsurance subsidiaries and is considering changes to its model regulations. We are currently unable to predict the ultimate outcome of the NAIC s review.

Although we do not believe it to be likely, a potential outcome of the NAIC review is that we will be prohibited from continuing our use of captive life reinsurance subsidiaries. The expected effect of such prohibition would depend on the specific changes to state regulations that are adopted as a result of the NAIC review, including whether current captive life reinsurance structures would be allowed to continue in existence or, if not, the method and timing of their dissolution, as well as the cost and availability of alternative financing. At this time, given the uncertainty around these matters, we are unable to estimate the expected effects on our consolidated operations and financial position of the discontinuance of the use of captive life reinsurance subsidiaries to finance statutory reserves subject to Regulations XXX and AXXX and AG 38 in the future. If we were to discontinue our use of captive life reinsurance subsidiaries to finance statutory reserves in response to regulatory changes on a prospective basis, the reasonably likely impact would be increased costs related to alternative financing, such as third-party reinsurance, and potential reductions in or discontinuance of new term or universal life insurance sales, all of which would adversely impact our consolidated results of operations and financial condition. In addition, we cannot be certain that affordable alternative financing would be available, if at all.

Long-term care insurance. Results of our long-term care insurance business are influenced by sales, competitor actions, morbidity, mortality, persistency, investment yields, expenses, changes in regulations and reinsurance. Additionally, sales of our products are impacted by the relative competitiveness of our offerings based on product features, pricing and commission levels, including the impact of in-force rate actions on distribution and consumer demand. Changes in regulations or government programs, including long-term care insurance rate action legislation, could impact our long-term care insurance business positively or negatively.

Our long-term care insurance sales decreased 38% during 2013 compared to 2012. The lower sales reflected various price and benefit actions taken in the second half of 2012 to improve product profitability and reduce risk. The lower sales also reflected changes to our ability to generate consumer leads through affinity relationships, including the fact that effective June 1, 2013, we no longer offer AARP-branded long-term care insurance products. Our pricing and benefit actions included the elimination of lifetime benefits coverage and limited pay options on new products, further tightening of underwriting and lowering of first-year commissions in certain channels, as well as a reduction or suspension of certain discounts, which effectively increased average pricing by more than 20% on the products impacted. In 2013, we took additional steps to further improve our profit and risk profile with the introduction of a new product and the suspension of sales of our individual long-term care insurance product in California. As of December 31, 2013, this new product, which includes gender distinct pricing for single applicants and blood and lab underwriting requirements for all applicants, has been

103

launched in 39 states. We have approvals in eight additional states and plan to have the majority of these states launched in the first quarter of 2014. The California actions, which became effective March 21, 2013, addressed an earlier generation product that was still being sold that did not have the benefits and pricing changes associated with our newer products. We received approval from California for a new individual long-term care insurance product which we launched in the third quarter of 2013.

We will continue to focus on managing profitability and reducing risk of our long-term care insurance business, including implementation of new product pricing and benefit changes in addition to premium rate increases on our in-force business. In the fourth quarter of 2013, we began filing for regulatory approval of a new product, scheduled for release in 2014, subject to regulatory approvals. We have also utilized internal and external reinsurance in the form of coinsurance to manage risk and limit capital allocated to this business. We currently have a portion of this business reinsured internally by one of our Bermuda-domiciled captive life reinsurance subsidiaries. One of our strategic priorities in 2014 is to repatriate our long-term care insurance business into our U.S.-domiciled life insurance company. There will be no impact on our U.S. GAAP consolidated results of operations and financial condition as the financial impact of this reinsurance eliminates in consolidation and we anticipate a small impact on our U.S. life insurance company RBC ratio. External new business reinsurance levels vary and are dependent on a number of factors, including price, risk tolerance and capital levels. Over time, there can be no assurance that affordable reinsurance will continue to be available, if at all.

The annual loss ratios of our long-term care insurance business have ranged from 62% to 68% over the last five years and have been increasing over the past several years. We experience volatility in our loss ratios on a quarterly basis, which has produced loss ratios outside of the annual range, from period-to-period caused by variances in terminations, claim severity and changes in claim counts. In addition, we evaluate claim reserves (including the underlying assumptions, e.g., morbidity) and refine our estimates from time to time which may also cause volatility in our operating results and loss ratios.

In spite of the rise in interest rates in 2013, the continued low interest rate environment has put pressure on the profitability and returns of our long-term care insurance business. We seek to manage the impact of low interest rates through asset-liability management and hedging long-term care insurance product cash flows. We recently expanded our hedging strategy in connection with our new long-term care insurance product launched on April 15, 2013 in order to help mitigate interest rate risk.

As a result of ongoing challenges in our long-term care insurance business, we continue pursuing initiatives to improve the risk and profitability profile of our business including: price increases on our in-force liabilities; product refinements; changes to our current product offerings in certain states; investing in care coordination capabilities and service offerings; refining underwriting requirements; maintaining tight expense management; actively exploring additional reinsurance strategies; executing effective investment strategies; and considering other actions to improve the performance of the overall block. These efforts have included evaluating the need for future in-force premium rate increases on issued policies. In the third quarter of 2012, we initiated a round of long-term care insurance in-force premium rate increases with an expectation of achieving an average premium increase in excess of 50% on the older generation policies and an average premium increase in excess of 25% on an earlier series of new generation policies. Subject to regulatory approval, this premium rate increase is expected to generate approximately \$250 million to \$300 million of additional annual premiums when fully implemented over the next several years. We also expect our reserve levels, and thus our expected profitability, to be impacted by policyholder behavior which could include taking reduced benefits or non-forfeiture options within their policy coverage. The goal of our rate actions is to mitigate losses on the older generation products and help offset higher than priced-for loss ratios due to unfavorable business mix and lower lapse rates than expected on certain newer generation products which remain profitable but with returns lower than original pricing assumptions. As of December 31, 2013, this round of rate actions had been approved in 41 states representing approximately \$195 million to \$200 million of the targeted premium increase when fully implemented in 2017. In the third quarter of 2013, we began filing for regulatory approval for premium rate increases ranging between 6% and 13% on more than \$800 million in annualized in-force premiums on another

104

Table of Contents

series of new generation policies. As of December 31, 2013, we have received approvals in four states. The premium rate increases on these policies will help offset higher than priced-for loss ratios, which have been caused by lower than anticipated lapse rates and improvements in life expectancy. The approval process of an in-force rate increase and the amount and timing of the rate increase approved varies by state. In certain states, the decision to approve or disapprove a rate increase can take several years. Upon approval, insureds are provided with written notice of the increase and increases are generally applied on the insured s policy anniversary date. Therefore, the benefits of any rate increase are not fully realized until the implementation cycle is complete.

Fixed annuities. Results of our fixed annuities business are affected by investment performance, interest rate levels, slope of the interest rate yield curve, net interest spreads, mortality, policyholder surrenders, expense and commission levels, new product sales, competitor actions and competitiveness of our offerings. Our competitive position within many of our distribution channels and our ability to grow this business depends on many factors, including product offerings and relative pricing.

In fixed annuities, sales may fluctuate as a result of consumer demand, competitor actions, changes in interest rates, credit spreads, relative pricing, return on capital decisions and our approach to managing risk. We monitor and change prices and crediting rates on fixed annuities to maintain spreads and targeted returns. We have targeted distributors and producers and maintained sales capabilities that align with our strategy. We expect to continue to manage these distribution relationships while selectively adding or shifting towards other product offerings, including fixed indexed annuities.

Refinements of product offerings and related pricing, including ongoing evaluation of commission structures and changes in investment strategies, support our objective of achieving appropriate risk-adjusted returns. Fixed annuity sales increased 29% during 2013 compared to 2012 primarily attributable to competitive pricing while maintaining targeted returns and from an increase in interest rates in the second half of 2013.

International Mortgage Insurance

Results of our international mortgage insurance business are affected by changes in regulatory environments, employment levels, consumer borrowing behavior, lender mortgage-related strategies, including lender servicing practices, and other economic and housing market influences, including interest rate trends, home price appreciation or depreciation, mortgage origination volume, levels and aging of mortgage delinquencies and movements in foreign currency exchange rates.

Canada and Australia comprise approximately 98% of our international mortgage insurance primary risk in-force. These established markets will continue to be key drivers of revenues and earnings in our international mortgage insurance business. During 2013, foreign currencies weakened against the U.S. dollar, particularly in Canada and Australia, which negatively impacted the underlying reported results of our international mortgage insurance business. Further weakening of foreign currencies could negatively impact future results.

Our participation or entry in other international markets remains selective. During 2012, we became a minority shareholder of a newly-formed joint venture partnership in India. The joint venture offers mortgage guarantees against borrower defaults on housing loans from mortgage lenders in India. This joint venture had a minimal financial impact during 2012 and 2013 and is expected to have a similar minimal financial impact during the next several years.

In Canada, stable economic conditions have persisted with housing affordability benefiting from low interest rates and employment growth. The unemployment rate decreased slightly during 2013 and remains near its lowest level since December 2008. We expect the unemployment rate to stay near current levels in 2014. Additionally, average home prices increased modestly during 2012 and 2013 and we expect home prices to remain flat or decrease modestly in 2014, as a balanced housing market persists and consumers exercise restraint with debt levels. However, some market observers have expressed concerns about the strength of the Canadian

105

Table of Contents

housing market, and we will continue to closely monitor the market. The Bank of Canada has maintained the overnight rate at 1.0% during recent years and we expect this rate to be maintained at or near this level in 2014.

Over the past several years, the Canadian government implemented a series of revisions to the mortgage insurance eligibility rules, eliminating high loan-to-value refinancing transactions and imposing more stringent qualifying criteria for insured mortgages by reducing the maximum amortization period to 25 years from 30 years. These changes have reduced the premium opportunity for residential mortgage insurance, particularly for high loan-to-value refinance transactions. As a result, purchase transactions, which normally have higher premium rates compared to refinancing, currently comprise a higher percentage of our business and we expect this to continue in the future.

In the 2013 federal budget, the Canadian government proposed to gradually limit the insurance of low loan-to-value mortgages to only those mortgages that will be used in CMHC securitization programs. In addition, the Canadian government intends to prohibit the use of any taxpayer-backed insured mortgage, both high and low loan-to-value, as collateral in securitization vehicles that are not sponsored by CMHC. We are in ongoing discussions with the Canadian government as it designs the structure to implement the proposed changes. The final impact of these proposed changes on our business cannot be assessed at this time, but could impact our bulk business.

Flow new insurance written in Canada in 2013 decreased modestly compared to 2012 primarily due to a smaller mortgage origination market, particularly for high loan-to-value refinance transactions, as a result of recent revisions to mortgage insurance eligibility rules. During the fourth quarter of 2013, flow new insurance written decreased compared to the third quarter of 2013 primarily from a seasonally smaller mortgage originations market which typically peaks in the spring and summer months. The volume of flow new insurance written in the fourth quarter of 2013, however, was higher than that of the fourth quarter of 2012 due to potential mortgage rate increases. As our large 2007 and 2008 book years are mostly past their peak earnings period, earned premiums in Canada declined in 2013 compared to 2012.

During 2013, losses in Canada decreased from 2012 levels as the total number of delinquencies and the proportion of new higher severity delinquencies from Alberta declined, and we continued to realize benefits from our loss mitigation activities. In Alberta, the economy and housing market conditions have improved in recent quarters, with Alberta reporting one of the lowest unemployment rates of all Canadian provinces at the end of the fourth quarter of 2013. Losses decreased sequentially during each of the four quarters of 2013 as the proportion of new delinquencies from Alberta further declined.

Legislation that was passed in June 2011 by the Canadian government to formalize existing mortgage insurance arrangements with private mortgage insurers, and terminate the existing agreement with the Canadian government, became effective on January 1, 2013. This action included the elimination of the Canadian government guarantee fund and exit fees related to it. The new legislation does not change the current government guarantee of 90% provided on mortgages we insure and, therefore, during 2013, we did not experience any significant impact to our levels of new business as a result of this legislation. Based on the provisions of this legislation, as clarified by the final regulations released in the fourth quarter of 2012, the assets held in the Canadian government guarantee fund were returned to us on January 1, 2013 and the exit fee liability was extinguished. The reversal of the exit fee resulted in a benefit of approximately \$78 million to net operating income in the fourth quarter of 2012. As a result of the elimination of the guarantee fund, we are required to hold higher regulatory capital; however, the increase in required capital has been offset by the increase in available capital that resulted from the guarantee fund assets reverting back to us.

In Australia, the overall economy continued to expand during 2013, though at a more modest pace than in prior years, with ongoing evidence of variation in economic activity across sectors and regions. At the same time, housing affordability improved driven primarily by lower interest rates. The unemployment rate increased

106

slightly during 2012 and 2013, reaching its highest level in three years. The unemployment rate is expected to increase modestly from current levels through 2014. The overall housing market in Australia improved during 2013. During 2013, average home prices improved across all regions and during the fourth quarter of 2013 grew at the highest rate since early 2010. We expect average national home prices to increase modestly in 2014. During recent years, the Reserve Bank of Australia has gradually lowered the official cash rate to 2.50%, with the latest interest rate cut occurring in August 2013, as Australian and global economic conditions were somewhat weaker than expected. This historically low level of interest rates is now below the low point reached during the global financial crisis when rates were lowered to 3.00%. While we do not expect cash rates to be reduced significantly from the current level in 2014, the Reserve Bank of Australia has indicated that it will continue to monitor the outlook and adjust policy as needed to support the broader economy.

Total mortgage market activity in Australia improved during 2012 and 2013 as consumer confidence improved and affordability rose to its highest level in recent years. This growth was also reflected in the higher loan-to-value mortgage origination market, and has underpinned improving levels of flow new insurance written throughout 2012 and 2013. Earned premiums in Australia increased during 2013 as compared to 2012 primarily as a result of higher written premiums, the seasoning of our in-force block of business and lower ceded reinsurance premiums.

During the first quarter of 2012, we strengthened reserves \$82 million to reflect an observed change in the rate of conversion from later stage delinquency to claim as well as a higher average paid claim amount. The reserve strengthening recognized that we expected to see an elevated number of claims paid and higher average claim amount in the near term. While these factors did impact the level of losses for the remainder of 2012, their effect was partly offset by a lower number of new delinquencies, net of cures. The overall delinquency rate continued to decrease during 2013 ending the year at its lowest level since the end of 2008. The level and number of paid claims in 2013 declined in comparison to 2012. During the first quarter of 2013, losses were higher compared to the fourth quarter of 2012, which was in line with our expectations for a first quarter seasonal decline in cures. Over the remainder of 2013 losses declined sequentially driven by a seasonal recovery in cures and increased borrower sales activity. An improvement in the housing market was supported by the stable economy and low interest rate environment which contributed to a lower volume of claims paid and claims severity.

We previously announced a plan to pursue a sale of up to 40% of our Australian mortgage insurance business subject to market conditions, valuation considerations including business performance in Australia, and regulatory approvals. Executing the planned sale, including through an IPO, remains a key priority in reducing our exposure to mortgage insurance risk, rebalancing the capital among our three main mortgage insurance platforms and generating capital. In Australia, there is concentration among a small group of banks that write most of the mortgages. These banks continue to evaluate the utilization of mortgage insurance in connection with the implementation of the bank capital standards in Australia introduced by the Basel Committee, and this could impact both the size of the private mortgage insurance market in Australia and our market share. The response of banks to the new capital standards will develop over time and this response could impact our Australian mortgage insurance business. The execution of the Australian IPO is a strategic priority for 2014, but execution is subject to market conditions, valuation considerations, including business performance, and regulatory considerations.

The overall economic environment in Europe continues to be dominated by concerns about the fiscal health of specific countries and regions, which has created uncertainty about the timing and speed of economic recovery and renewed concerns about a lingering economic recession. While regional differences exist, the overall business climate and the economic growth outlook in Europe remain pressured from the combination of fiscal austerity, persistent high unemployment rates and low business and consumer confidence. As a result, we have seen an elevated number of delinquencies and lower cures driven by prolonged economic stress, most notably in Ireland, but also in other parts of Europe, contributing to losses in our European mortgage insurance business. In Ireland, which represents approximately 1% of our insurance in-force in our international mortgage insurance business and 21% of our insurance in-force in Other Countries, we experienced increased delinquencies and

107

reserves at the beginning of 2012, driven by prolonged economic and housing market stress. During the remainder of 2012, we observed a moderate improvement in outstanding delinquencies primarily driven by our loss mitigation efforts and lower number of new delinquencies. During the first nine months of 2013, new delinquencies remained at levels similar to those experienced in the second half of 2012. In the fourth quarter of 2013, delinquencies decreased by approximately 2,400 from lender settlements, primarily in Ireland. These settlements also had the benefit of reducing the outstanding risk in-force in Ireland by approximately 50%. We are actively working with lenders and have significantly reduced our exposure and new business volumes from certain European countries as we seek opportunities to manage and mitigate our risk profile in Europe.

Over the past several years, our global loss mitigation operations have enhanced both their capabilities and resources devoted to finding solutions that cure delinquencies and help keep borrowers in their homes. These efforts include lender mortgage-related strategies, such as loan modification programs designed to help borrowers maintain mortgage payments while they are experiencing personal hardships. These programs allow lenders to maintain their relationship with a borrower while retaining an interest earning asset. In addition, we have developed asset management strategies designed to efficiently dispose of properties when a borrower s hardship cannot be cured. Such efforts include actively partnering with the lender and borrower to optimize the transition process and taking early possession of properties to mitigate claim payments. As a result, these types of loss mitigation activities have had a favorable impact on our financial results as well as our relationships in the marketplace.

U.S. Mortgage Insurance

Results of our U.S. mortgage insurance business are affected by the following factors: competitor actions; unemployment; underemployment; other economic and housing market trends, including interest rates, home prices, mortgage origination volume mix and practices; the levels and aging of mortgage delinquencies, which may be affected by seasonal variations, the inventory of unsold homes, lender modification and other servicing efforts; and resolution of pending or any future litigation. The ongoing impact of prior years weakness and uncertainty in the domestic economy, related levels of unemployment and underemployment and resulting increase in foreclosures, the number of borrowers seeking loan modifications and the level of housing inventories with the related impact on home values, all combine to contribute adversely to the performance of our insured book. Overall, we believe that home values reached their lowest levels and expect slow and modest growth on average in these values in 2014. At the same time, we also expect unemployment and underemployment levels to remain at elevated levels relative to those prevailing before 2009 for an extended period and gradually decrease over time. Currently, we expect the results of our U.S. mortgage insurance business in 2014 to improve significantly over 2013. Our profitability expectations are subject to the continued recovery of the U.S. housing market, the extent of seasonality that has been historically experienced in the second half of the year, and certain other items such as the cost of resolution of pending litigation.

Prior to 2012, the convergence of a weak housing market, tightened lending standards, the lack of consumer confidence and the lack of liquidity in some mortgage securitization markets, along with volatility in mortgage interest rates, came together to drive a smaller mortgage origination market. Within the private mortgage insurance market, the mortgage insurance penetration rate and overall market size was driven down over previous periods by growth in the FHA originations, associated with multiple pricing, underwriting and loan size factors, and the negative impact of GSE guarantee fees and loan level pricing which made private mortgage insurance solutions less competitive with FHA solutions. From 2011 through 2013, the private mortgage insurance industry saw its purchase and refinance penetration rates increase as private mortgage insurance competitiveness improved versus the FHA alternative driven in part by FHA price and risk management actions. In addition, the FHA price increase, which was effective April 1, 2013, continues to have a favorable impact on private mortgage insurance competitiveness going forward. The positive impact to private mortgage insurance demand caused by this pattern has been offset in part by the increase in the cost of loans sold to the GSEs, which are insured by private mortgage insurance, that has resulted from increased GSE loan level fees compared to FHA insured loans which are not subject to GSE fees. Further GSE guarantee or loan level fee increases could

108

limit the demand for or competitiveness of private mortgage insurance. Considering both of these trends, we still believe the industry is likely to regain market share over time.

Driven by mortgage originations and mortgage insurance penetration, the overall insured market was larger in 2013 compared to 2012. Our U.S. mortgage insurance market share in the fourth quarter of 2013 remained flat with the third quarter of 2013 driven in part by the impact of competitor pricing and underwriting guidelines. Our recent principal sources of competition include other private mortgage guaranty insurers, but we cannot predict the impact on our business of the change in the mix of private mortgage guaranty insurer competition following the financial crisis when certain legacy competitors ceased writing new business while other new entrants began writing business in recent periods. Even though home affordability is above historical levels, an ongoing rise in interest rates may slow the housing recovery. Conversely, rising interest rates and resulting slowing down of refinance activity levels improves the persistency levels of our insured portfolio as fewer loans pay off and corresponding mortgage insurance coverage remains in force. The positive effect on home prices caused by recent investor purchases of existing housing may also abate, further slowing housing recovery momentum. Meanwhile, we continue to manage the quality of new business through prudent underwriting guidelines, which we modify from time to time when circumstances warrant in a manner we expect will limit the amount of coverage we write on riskier loans. In October 2013, and in addition to the pricing and guideline changes that we announced in September 2013, we announced further reduced pricing and expanded underwriting guidelines that are more in line with industry prices and guideline standards, which we believe will increase our competitiveness in the mortgage insurance market while maintaining what we believe will be a profitable book of business. As of December 31, 2013, loans modified through the Home Affordable Refinance Program (HARP), accounted for approximately \$0.8 billion of insurance in the fourth quarter of 2013 and \$6.5 billion for the full year ended December 31, 2013, and are treated as a modification of the coverage on existing insurance in-force rather than new insurance written. Loans modified through HARP have extended amortization periods and reduced interest rates which reduce borrower s monthly payments. Over time, these modified loans are expected to result in extended premium streams and a lower incidence of default. We also continue to believe that the mortgage insurance industry level of market penetration and eventual market size will continue to be affected by any actions taken by the GSEs, the FHA or the U.S. government impacting housing or housing finance policy, underwriting standards, loan limits or related reforms.

In June 2013, the Federal Housing Finance Agency announced strategic priorities for the GSEs and indicated that there could be changes to the MI Eligibility Standards. We expect these changes could increase capital or asset requirements for mortgage insurers, including our U.S. mortgage insurance business. Currently, we do not know what these new eligibility standards will be or when they may be implemented. The NAIC is also reviewing the current Mortgage Guaranty Model Act, including minimum capital and surplus requirements for mortgage insurers through the MGIWG. The MGIWG has not established a date by which it must make proposals to change such requirements. However, as we learn more specific information about these activities, we continue to assess the potential impact, if any, that these new standards and requirements may have on our U.S. mortgage insurance business and evaluate the options potentially available to meet these new GSE requirements and any legislative or regulatory measures adopted as a result of the NAIC recommendations. If regulatory changes (including those under consideration by the GSEs and NAIC) or other business-related considerations indicate a contribution is required and appropriate, we could provide additional capital to GEMICO with an asset contribution or a cash contribution through a variety of means. In addition to the available funds held at the U.S. mortgage holding company, we have various alternatives available to us to manage GEMICO s future capital position, including organic earnings growth; utilization of a portion of available deferred tax assets; possible reinsurance transactions; use of proceeds from the planned Australian IPO; issuance of convertible or exchangeable securities at the Genworth Financial and/or the Genworth Holdings levels; and other options that may be available.

Effective July 2013, Fannie Mae no longer purchases loans with down payments of less than 5% (subject to certain limited exceptions). Freddie Mac has had a similar policy in place since June 2011. We believe this will limit the demand for private mortgage insurance on loans with down payments below 5%. In addition, FHFA issued

109

a proposal recently to reduce GSE loan limits. If implemented, these actions could also limit demand for mortgage loans with private mortgage insurance coverage. In August 2013, U.S. federal regulators issued a notice of revised proposed rules to implement the credit risk retention provision under the Dodd-Frank Act. The revised rules propose to define—qualified residential mortgages—to include low-down-payment mortgage loans, which is consistent with the definition of qualified residential mortgages that is already adopted by the CFPB. If finalized, this rule would have the effect of including many low-down-payment mortgage loans within the definition of qualified residential mortgage, which could increase the demand for mortgage loans with private mortgage insurance coverage.

While we continue to experience an ongoing decrease in the level of new delinquencies, the performance of our portfolio continues to be adversely affected by our 2005 through 2008 book years, although we believe these loans peaked in their delinquency development during the first quarter of 2010. Albeit at a lower level, delinquencies for these book years continue to drive the level of new delinquencies reported to us. Beginning in mid-2010, we saw an increase in foreclosure starts as well as an increase in our paid claims as late stage delinquency loans go through foreclosure. While foreclosure starts remain elevated through current periods, we are seeing a decline in the number of foreclosure starts. This decrease in the number of foreclosure starts, along with the declining rate at which foreclosures are initiated, were consistent with the current lower level of early stage or pre-foreclosure delinquencies within our delinquency inventory. In addition, we saw material differences in performance among loan servicers regarding the ability to modify loans. Suspensions and delays of foreclosure actions in response to problems associated with lender and servicer foreclosure process changes and defects have caused, and could further cause, claim payments to be deferred to later periods and potentially have an adverse impact on the timing of a recovery of the U.S. residential mortgage market. Several major servicers reached agreement in principle in February 2012 with the U.S. Department of Justice, various federal agencies and 49 state attorneys general on servicing practices, and this could adversely affect timelines for claims submissions or administration actions. In addition, the joint announcement in early January 2013 by two key federal regulators of a negotiated agreement with 10 mortgage servicing firms would affect more than 3.8 million consumers who allegedly were wrongfully foreclosed upon during 2009 and 2010. Brokered by the Federal Reserve and the Office of the Comptroller of the Currency, mortgage servicing firms agreed to jointly pay foreclosed consumers \$3.3 billion and allot another \$5.2 billion for loan modifications and other services. The effect on us of these agreements remains uncertain at this time.

Expanded efforts in the mortgage servicing market to modify loans and improved performance of our 2009 through 2013 book years compared with the performance of prior book years, coupled with the diminished impact of our 2005 through 2008 book years as those loans are resolved, resulted in continued reductions in overall delinquency levels through 2013. As the aging of delinquencies continued to increase through 2011 and 2013, loan modification efforts have continued to remain more difficult to complete. Moreover, both foreclosures and liquidations remained elevated through the same period, thereby resulting in ongoing elevated levels of loss reserves and claims. We believe that the ability to cure delinquent loans is dependent upon such things as employment levels, home values and mortgage interest rates. In addition, while we continue to execute on our loan modification strategy, which cures the underlying delinquencies and improves the ability of borrowers to meet the debt service on the mortgage loans going forward, we have seen the level of loan modification actions moderating during 2011 through 2013 compared with the levels we experienced during 2010. We expect our level of loan modifications to continue declining going forward in line with expected declining delinquency counts. However, we further expect the rate at which we modify delinquent loans to remain steady as new programs take effect and the overall economy continues improving over time.

Our loss mitigation activities, including those relating to workouts, loan modifications, pre-sales, rescissions, claims administration (including curtailment of claim amounts) and targeted settlements, net of reinstatements or adjustments, resulted in an estimated reduction of expected losses of \$563 million and \$674 million, respectively, including \$347 million and \$357 million, respectively, from workouts and loan modifications during the years ended December 31, 2013 and 2012.

Since 2010, benefits from loss mitigation activities have shifted from rescissions to loan modification activities and reviews of loan servicing and claims administration compliance from which we expect a majority

110

of our loss mitigation benefits to arise going forward. While we expect to continue evaluating compliance of the insured or its loan servicer with respect to its servicing obligations under our master policy for loans insured thereunder and may curtail claim amounts payable based on our evaluations of such compliance, we cannot give assurance on the extent or level at which such claim curtailments will continue. Although loan servicers continue to pursue a wide range of approaches to execute appropriate loan modifications, government-sponsored programs such as Home Affordable Modification Program (HAMP) continue to result in fewer modifications as alternative programs have gained momentum. With lower benefits from government-sponsored programs and the impact from alternative programs to date, we have experienced higher levels of loss reserves and/or paid claims. Recently, the Obama Administration announced that it would extend HAMP through December 31, 2015, and expand borrower eligibility by adjusting certain underwriting requirements. In addition, incentives paid to the owner of a loan that qualifies for principal reduction under HAMP are being increased and, for the first time, will be offered to the GSEs. However, to date, the GSEs are not participating in this program. While the impact of the these program extensions to date has been positive, there can be no assurance that the increase in the number of loans that are modified under HAMP, including mortgage loans we insure currently, is sustainable over time or that any such modifications will succeed in avoiding foreclosure. Depending upon the mix of loss mitigation activity, market trends, employment levels in future periods and other general economic impacts which influence the U.S. residential housing market, we could see additional adverse loss reserve development going forward. We expect the primary source of new reserves and losses to come from new delinquencies.

We have reinsurance programs in place in which we share portions of our premiums associated with flow insurance written on loans originated or purchased by lenders with captive insurance entities of these lenders in exchange for an agreed upon level of loss coverage above a specified attachment point. We have exhausted certain captive reinsurance tiers for our 2004 through 2008 book years based on loss development trends. While we continue to receive cash benefits from these captive arrangements at the time of claim payment, the level of benefit is expected to continue to decline going forward due to exhaustion of reinsurance as more reinsurers satisfy their contractual obligations such that remaining risk is borne by GEMICO. All of our captive reinsurance arrangements are in runoff with no new books of business being added going forward. However, we will continue to consider new third-party reinsurance arrangements. In addition, in April 2013, GEMICO and other mortgage insurance companies agreed to settle with the CFPB to end the agency s review of captive reinsurance arrangements in the mortgage insurance industry. As part of the settlement, GEMICO (and its affiliates, officers, employees and certain other related parties, including certain of Genworth Financial s executive officers) are enjoined from entering into or revising certain reinsurance arrangements and violating any provisions of RESPA for a period of 10 years and GEMICO paid approximately \$4 million.

As of December 31, 2013, GEMICO s risk-to-capital ratio was below the maximum risk-to-capital ratio of 25:1 established under North Carolina law and enforced by the NCDOI, which is GEMICO s domestic insurance regulator. Fifteen other states maintain similar risk-to-capital requirements. As of December 31, 2013, GEMICO s risk-to-capital ratio was approximately 19.3:1, compared with a risk-to-capital ratio of approximately 36.9:1 as of December 31, 2012. GEMICO s ongoing risk-to-capital ratio will depend principally on the magnitude of future losses incurred by GEMICO, the effectiveness of ongoing loss mitigation activities, new business volume and profitability, as well as the amount of policy lapses and the amount of additional capital that is generated within the business or capital support (if any) that we provide. Our estimate of the amount and timing of future losses is inherently uncertain, requires significant judgment and may change significantly over time. We expect to continue to manage GEMICO s risk-to-capital ratio to be below the maximum regulatory requirement.

We have taken steps to improve the financial condition of our U.S. mortgage insurance business throughout 2013. In April 2013, we completed our Capital Plan that provided additional capital support and other benefits to our U.S. mortgage insurance business. The Capital Plan included a cash contribution of \$100 million, the transfer of ownership of our European mortgage insurance subsidiaries to GEMICO, our primary U.S. mortgage insurance subsidiary, and our holding company reorganization. In addition, in December 2013, Genworth Holdings issued \$400 million of senior notes in anticipation of increased capital requirements expected to be

111

imposed by the GSEs in connection with their revised MI Eligibility Standards. As of December 31, 2013, Genworth Financial contributed \$100 million of the proceeds to GEMICO with an additional \$300 million contributed to a U.S. mortgage holding company. The \$100 million contribution in December 2013 to GEMICO, coupled with other performance-related actions, lowered GEMICO is risk-to-capital ratio to approximately 19.3:1 as of December 31, 2013. We expect the \$300 million contributed into our U.S. mortgage holding company will be further contributed to GEMICO, to the extent needed, for the benefit of its capital position after the changes to the asset and capital requirements in the revised GSE MI Eligibility Standards are finalized. In connection with this additional \$300 million contribution to GEMICO, we will also evaluate the overall performance of our U.S. mortgage insurance business and conditions existing in the U.S. mortgage insurance industry at the time we decide to make the contribution. If the \$300 million had been contributed to GEMICO, its risk-to-capital ratio as of December 31, 2013 would have been lower by approximately four points. In addition to the available funds held at the U.S. mortgage holding company, we have various alternatives available to us to manage GEMICO is future capital position, including organic earnings growth; utilization of a portion of available deferred tax assets; possible reinsurance transactions; use of proceeds from the planned Australian IPO; issuance of convertible or exchangeable securities at the Genworth Financial and/or the Genworth Holdings levels; and other options that may be available. While there is no assurance that our U.S. mortgage insurance subsidiaries would meet any revised GSE capital-related requirements by their effective date, we currently believe that we could implement one or more of these alternatives so that we would continue to be an eligible provider of mortgage insurance after any new GSE capital-related requirements would be in effect.

GEMICO initially returned to compliance with maximum state regulatory risk-to-capital ratios of 25:1 as of April 30, 2013, and because it remains below the maximum risk-to-capital requirements, GEMICO does not currently face the associated limitations on its ability to write new business. As of January 20, 2014, all new business is being written out of GEMICO. Previously, beginning in 2010 through April 2013, GEMICO had exceeded its regulatory risk-to-capital levels and operated pursuant to regulatory forbearance (typically in the form of a waiver or the regulatory equivalent thereof) or we instead operated through affiliated insurers that met applicable state regulatory requirements and where we had obtained GSE approval of the affiliates as eligible insurers (subject to specified conditions). In Florida, we had been using an affiliated insurer because the state suspended GEMICO s authority to write business there due to non-compliance with applicable risk-to-capital standards, but during the fourth quarter of 2013, the suspension was lifted and we obtained reauthorization of GEMICO s authority to write business in Florida. Of the waivers and required approvals previously relied upon by GEMICO, four state waivers (one of which is North Carolina which permits us to write in other states with no explicit risk-to-capital requirements so long as North Carolina, as our domiciliary regulator, permits us to write) do not expire until July 31, 2014 (although the company plans to allow those waiver to expire pursuant to their terms in 2014); two state waivers expired by their terms on December 31, 2013; and each GSE s approval in connection with the use of an alternative affiliated insurer (and the limitations imposed on the business contained therein) expired by their respective terms on December 31, 2013.

While it is our expectation that our U.S. mortgage insurance subsidiaries will continue to meet their regulatory capital requirements, should GEMICO in the future exceed required risk-to-capital levels, we would pursue required regulatory and GSE forbearance and approvals or pursue approval for the utilization of alternative insurance vehicles. However, there can be no assurance if, and on what terms, such forbearance and approvals may be obtained.

International Protection

Growth and performance of our lifestyle protection insurance business is dependent in part on economic conditions and other factors, including competitor actions, consumer lending and spending levels, unemployment trends, client account penetration and mortality and morbidity trends. Additionally, the types and mix of our products will vary based on regulatory and consumer acceptance of our products.

Consumer lending levels in Europe remain challenged particularly given concerns regarding various European economies and the effect of the European debt crisis. Unemployment rates increased slightly in the

112

Table of Contents

fourth quarter of 2013 with regional variation; however, in aggregate, European gross domestic product grew in the fourth quarter of 2013, building on the growth in the third quarter of 2013 and reversing the negative trend experienced in 2012 and in the first half of 2013. Net operating income of our lifestyle protection insurance business in 2013 remained flat with 2012 as higher losses, lower premiums and lower net investment income were offset by lower operating and commission expenses and favorable taxes. New claim registrations decreased 18% in 2013 from 2012 levels. We could experience higher losses if claim registrations increase, particularly with continued rising unemployment in Europe. Our declining premiums in 2013 compared to 2012 contributed to a loss ratio of 25% for the year ended December 31, 2013 compared to 22% for year ended December 31, 2012.

In Southern Europe, stressed economies resulted in a decline in consumer lending where most of our insurance coverages attach as banks tightened lending criteria and consumer demand declined, while in Northern Europe consumer lending levels have stabilized. We have strengthened our focus in Europe on key strategic client relationships and are de-emphasizing our distribution with some other distributors where we are not expecting to achieve desired sales and profitability levels. This focus should enable us to better serve our strategic clients and promote improved profitability and a lower cost structure over time. Additionally, we continue to pursue expanding our geographical distribution into Latin America and China and have secured agreements with large insurance partners in both of these regions. We are currently working with these partners to establish product, distribution and servicing capabilities and anticipate bringing our products and services to the market in the near future.

Assuming the economies and lending environment in Europe are stable and do not improve in the near term, we expect our lifestyle protection insurance business to produce only slightly positive earnings in 2014. With our focus on enhanced distribution capabilities in Europe and growth in select new markets, we anticipate these efforts, coupled with sound risk and cost management disciplines, should, over time, improve profitability and help offset the impact of economic or employment pressures as well as lower levels of consumer lending in Europe. However, depending on the economic situation in Europe, we could experience additional declines in sales and operating results.

Distributor conduct associated with the sale of payment protection insurance products is currently under regulatory scrutiny in Ireland and Italy. The outcome of these reviews is unknown at this time, but impacts on how the product is distributed could have a negative impact on our sales.

Runoff

Results of our Runoff segment are affected by investment performance, interest rate levels, net interest spreads, equity market conditions, mortality, policyholder surrenders and scheduled maturities. In addition, the results of our Runoff segment can significantly impact our operating performance, regulatory capital requirements, distributable earnings and liquidity.

In January 2011, we discontinued sales of our individual and group variable annuities; however, we continue to service our existing block of business and accept additional deposits on existing contracts. Throughout 2012 and into 2013, equity market volatility has caused fluctuations in the results of our variable annuity products and regulatory capital requirements. In the future, equity and interest rate market performance and volatility could result in additional gains or losses in our variable annuity products although associated hedging activities are expected to partially mitigate these impacts. Volatility in the results of our variable annuity products can result in favorable or unfavorable impacts on earnings and statutory capital. In addition to the use of hedging activities to help mitigate impacts related to equity market volatility and interest rate risks, in the future, we may pursue reinsurance opportunities to further mitigate volatility in results and manage capital.

The results of our institutional products are impacted by scheduled maturities, as well as liquidity levels. However, we believe our liquidity planning and our asset-liability management will mitigate this risk. During the

113

year ended December 31, 2013, we paid benefits related to these products of \$1.3 billion. While we do not actively sell institutional products, we may periodically issue funding agreements for asset-liability matching purposes.

We expect to manage our runoff products for at least the next several years. Several factors may impact the time period for these products to runoff including the specific policy types, economic conditions and management strategies.

Critical Accounting Estimates

The accounting estimates discussed in this section are those that we consider to be particularly critical to an understanding of our consolidated financial statements because their application places the most significant demands on our ability to judge the effect of inherently uncertain matters on our financial results. For all of these policies, we caution that future events seldom develop exactly as forecasted, and management s best estimates may require adjustment.

Valuation of fixed maturity securities. Our portfolio of fixed maturity securities is comprised primarily of investment grade securities, which are carried at fair value.

Estimates of fair values for fixed maturity securities are obtained primarily from industry-standard pricing methodologies utilizing market observable inputs. For our less liquid securities, such as our privately placed securities, we utilize independent market data to employ alternative valuation methods commonly used in the financial services industry to estimate fair value. Based on the market observability of the inputs used in estimating the fair value, the pricing level is assigned.

The following tables summarize the primary sources of data considered when determining fair value of each class of fixed maturity securities as of December 31:

		2013					
(Amounts in millions)	Total	Level 1	Level 2	Level 3			
Fixed maturity securities:							
Pricing services	\$ 52,451	\$	\$ 52,451	\$			
Broker quotes	1,488			1,488			
Internal models	4,690		654	4,036			
Total fixed maturity securities	\$ 58.629	\$	\$ 53,105	\$ 5.524			

	2012						
(Amounts in millions)	Total	Level 1	Level 2	Level 3			
Fixed maturity securities:							
Pricing services	\$ 55,935	\$	\$ 55,935	\$			
Broker quotes	1,141			1,141			
Internal models	5,085		486	4,599			
Total fixed maturity securities	\$ 62,161	\$	\$ 56,421	\$ 5,740			

See notes 2, 4 and 17 in our consolidated financial statements under Item 8 Financial Statements and Supplementary Data for additional information related to the valuation of fixed maturity securities and a description of the fair value measurement requirements and level assignments.

Other-than-temporary impairments on available-for-sale securities. As of each balance sheet date, we evaluate securities in an unrealized loss position for other-than-temporary impairments. For debt securities, we consider all available information relevant to the collectability of the security, including information about past

114

Table of Contents

events, current conditions, and reasonable and supportable forecasts, when developing the estimate of cash flows expected to be collected. For equity securities, we recognize an impairment charge in the period in which we determine that the security will not recover to book value within a reasonable period.

Derivatives. We enter into freestanding derivative transactions primarily to manage the risk associated with variability in cash flows or changes in fair values related to our financial assets and liabilities. We also use derivative instruments to hedge certain currency exposures. Additionally, we purchase investment securities, issue certain insurance policies and engage in certain reinsurance contracts that have embedded derivatives. The associated financial statement risk is the volatility in net income which can result from among other things: (i) changes in the fair value of derivatives not qualifying as accounting hedges; (ii) changes in the fair value of embedded derivatives required to be bifurcated from the related host contract; (iii) ineffectiveness of designated hedges; and (iv) counterparty default. Accounting for derivatives is complex, as evidenced by significant authoritative interpretations of the primary accounting standards which continue to evolve. See notes 2, 5 and 17 in our consolidated financial statements under Item 8 Financial Statements and Supplementary Data for an additional description of derivative instruments and fair value measurements of derivative instruments.

Deferred acquisition costs. DAC represents costs that are related directly to the successful acquisition of new and renewal insurance policies and investment contracts which are deferred and amortized over the estimated life of the related insurance policies. These costs primarily include commissions in excess of ultimate renewal commissions and underwriting and contract and policy issuance expenses for policies successfully acquired. DAC is subsequently amortized to expense in relation to the anticipated recognition of premiums or gross profits.

The amortization of DAC for traditional long-duration insurance products (including guaranteed renewable term life insurance, life-contingent structured settlements and immediate annuities and long-term care insurance) is determined as a level proportion of premium based on accepted actuarial methods and reasonable assumptions about mortality, morbidity, lapse rates, expenses, and future yield on related investments, established when the contract or policy is issued. U.S. GAAP requires that assumptions for these types of products not be modified (or unlocked) unless recoverability testing deems them to be inadequate. Amortization is adjusted each period to reflect policy lapse or termination rates as compared to anticipated experience. Accordingly, we could experience accelerated amortization of DAC if policies terminate earlier than originally assumed.

Amortization of DAC for annuity contracts without significant mortality risk and for investment and universal life insurance products is based on expected gross profits. Expected gross profits are adjusted quarterly to reflect actual experience to date or for the unlocking of underlying key assumptions based on experience studies such as mortality, withdrawal or lapse rates, investment spreads or maintenance expenses. The estimation of expected gross profits is subject to change given the inherent uncertainty as to the underlying key assumptions employed and the long duration of our policy or contract liabilities. Changes in expected gross profits reflecting the unlocking of underlying key assumptions could result in a material increase or decrease in the amortization of DAC depending on the magnitude of the change in underlying assumptions. Significant factors that could result in a material increase or decrease in DAC amortization for these products include material changes in withdrawal or lapse rates, investment spreads or mortality assumptions. For the years ended December 31, 2013, 2012 and 2011, key assumptions were unlocked in our U.S. Life Insurance and Runoff segments to reflect our current expectation of future investment spreads, lapse rates, mortality and reinsurance costs.

The amortization of DAC for mortgage insurance is based on expected gross margins. Expected gross margins, defined as premiums less losses, are set based on assumptions for future persistency and loss development of the business. These assumptions are updated for actual experience to date or as our expectations of future experience are revised based on experience studies. Due to the inherent uncertainties in making

115

assumptions about future events, materially different experience from expected results in persistency or loss development could result in a material increase or decrease to DAC amortization for this business. For the years ended December 31, 2013, 2012 and 2011, key assumptions were unlocked in our international mortgage insurance business to reflect our current expectation of future persistency and loss projections.

The following table sets forth the increase (decrease) in amortization of DAC related to unlocking of underlying key assumptions by segment for the years ended December 31:

(Amounts in millions)	2013	2012	2011
U.S. Life Insurance	\$ 21	\$ (45)	\$ (15)
International Mortgage Insurance	1	4	5
Runoff	1	4	
Total	\$ 23	\$ (37)	\$ (10)

The DAC amortization methodology for our variable products (variable annuities and variable universal life insurance) includes a long-term average appreciation assumption of 8.5%. When actual returns vary from the expected 8.5%, we assume a reversion to the expected return over a three-year period. The assumed returns over this reversion to the expected return period are limited to the 85th percentile of historical equity market performance.

We regularly review DAC to determine if it is recoverable from future income as part of our loss recognition testing. For deposit products, if the current present value of estimated future gross profits is less than the unamortized DAC for a line of business, a charge to income is recorded for additional DAC amortization, and for certain products, an increase in benefit reserves may be required. For other products, if the benefit reserves plus anticipated future premiums and interest income for a line of business are less than the current estimate of future benefits and expenses (including any unamortized DAC), a charge to income is recorded for additional DAC amortization and potentially an increase in benefit reserves, to address any premium deficiency. The establishment of such a reserve is subject to inherent uncertainty and requires significant judgment and estimates to determine the present values of future premium, estimated gross profits and expected losses and expenses of our businesses. As of December 31, 2013, we believe all of our businesses have sufficient future income where the related DAC is recoverable based on our best estimates of morbidity, mortality, expected premiums, claim loss development, withdrawal or lapse rate, maintenance expense, or interest rates expected to occur.

Continued low interest rates have impacted the margins on our fixed immediate annuity products. As of December 31, 2013 and 2012, we had margin of approximately \$78 million and \$73 million, respectively, on \$6,526 million and \$6,830 million, respectively, of net U.S. GAAP liability related to our fixed immediate annuity products. The risks we face include adverse variations in interest rates and/or mortality. As of December 31, 2013 and 2012, we had DAC of \$28 million and \$31 million, respectively, related to our immediate annuity products. Adverse experience in one or both of these risks could result in the DAC associated with our immediate annuity products being no longer fully recoverable as well as the establishment of additional benefit reserves. As of December 31, 2013, for our immediate annuity products, 50 basis points lower interest rates and 2% lower mortality, which we consider reasonably possible, would result in margin reduction of approximately \$20 million and \$26 million, respectively. Margin reduction below zero results in a charge to current period earnings. Any favorable variation would result in additional margin in our DAC loss recognition analysis and would result in higher income recognition over the remaining duration of the in-force block. As of December 31, 2013, we believe all of our other businesses have sufficient future income where the related DAC would be recoverable under adverse variations in morbidity, mortality, claim loss development, withdrawal or lapse rate, maintenance expense or interest rates that could be considered reasonably possible to occur.

For the years ended December 31, 2013 and 2011, there were no charges to income as a result of our DAC loss recognition testing. As part of a life block transaction in the third quarter of 2012, we recorded \$39 million of additional DAC amortization to reflect loss recognition on certain term life insurance policies under a

116

Table of Contents

reinsurance treaty. See notes 2 and 6 in our consolidated financial statements under
Item 8 Financial Statements and Supplementary Data for additional information related to DAC.

Present value of future profits. In conjunction with the acquisition of a block of insurance policies or investment contracts, a portion of the purchase price is assigned to the right to receive future gross profits arising from existing insurance and investment contracts. This intangible asset, called PVFP, represents the actuarially estimated present value of future cash flows from the acquired policies. PVFP is amortized, net of accreted interest, in a manner similar to the amortization of DAC.

We regularly review our assumptions and periodically test PVFP for recoverability in a manner similar to our treatment of DAC. As of December 31, 2013, we believe all of our businesses have sufficient future income where the related PVFP is recoverable based on our best estimates of morbidity, mortality, withdrawal or lapse rate, maintenance expense, premiums and interest rates that are expected to occur.

Continued low interest rates, lower than expected termination rates and resulting higher than anticipated number of claims have impacted the margins on our acquired long-term care insurance business. As of December 31, 2013 and 2012, we had margin of approximately \$156 million and \$17 million, respectively, on \$2,529 million and \$2,657 million, respectively, of net U.S. GAAP liability related to our individual and group long-term care insurance products. The risks we face include adverse variations in morbidity, interest rates, lapse and mortality. Adverse variation in one or more of these risks could result in additional amortization of PVFP or the establishment of additional benefit reserves. As of December 31, 2013, adverse variation that we consider reasonably possible would result in an additional charge to income of up to approximately \$41 million. However, more adverse variation could result in additional amortization of PVFP or establishment of additional benefit reserves, while any favorable variation would result in additional margin in our PVFP loss recognition analysis and would result in higher earnings recognition over the remaining duration of the in-force block. As of December 31, 2013, we believe all of our other businesses have sufficient future income where the related PVFP would be recoverable under adverse variations in morbidity, mortality, expected premiums, claim loss development, withdrawal or lapse rate, maintenance expense or interest rates that could be considered reasonably possible to occur.

For the years ended December 31, 2013, 2012, and 2011, there were no charges to income as a result of our PVFP recoverability testing. See notes 2 and 7 in our consolidated financial statements under
Item 8 Financial Statements and Supplementary Data for additional information related to PVFP.

Goodwill. Goodwill represents the excess of the amounts paid to acquire a business over the fair value of its net assets at the date of acquisition. Subsequent to acquisition, goodwill could become impaired if the fair value of a reporting unit as a whole were to decline below the value of its individually identifiable assets and liabilities. This may occur for various reasons, including changes in actual or expected income or cash flows of a reporting unit or generation of income by a reporting unit at a lower rate of return than similar businesses.

Under U.S. GAAP, we test the carrying value of goodwill for impairment at least annually at the reporting unit level, which is either an operating segment or a business one level below the operating segment. Under certain circumstances, interim impairment tests may be required if events occur or circumstances change that would more likely than not reduce the fair value of a reporting unit below its carrying value.

The determination of fair value for our reporting units is primarily based on an income approach whereby we use discounted cash flows for each reporting unit. When available, and as appropriate, we use market approaches or other valuation techniques to corroborate discounted cash flow results. The discounted cash flow model used for each reporting unit is based on either operating income or statutory distributable income, depending on the reporting unit being valued.

For the operating income model, we determine fair value based on the present value of the most recent income projections for each reporting unit and calculate a terminal value utilizing a terminal growth rate. We

117

Table of Contents

primarily utilize the operating income model to determine fair value for all reporting units except for our life and long-term care insurance reporting units. In addition to the operating income model, we also consider the valuation of our Canadian mortgage insurance subsidiary s publicly traded stock price in determining fair value for that reporting unit. The significant assumptions in the operating income model include: income projections, which are dependent on new business production, customer behavior, operating expenses and market conditions; discount rate; and terminal growth rate.

For the statutory distributable income model, we determine fair value based on the present value of projected statutory net income and changes in required capital to determine distributable income for the respective reporting unit. We utilize the statutory distributable income model to determine fair value for our life and long-term care insurance reporting units. The significant assumptions in the statutory distributable income model include: required capital levels; income projections, which are dependent on mortality or morbidity, new business production growth, new business projection period, policyholder behavior and other specific industry and market conditions; and discount rate.

The cash flows used to determine fair value are dependent on a number of significant assumptions based on our historical experience, our expectations of future performance and expected economic environment. We determine the best estimate of our income projections based on current market conditions as well as our expectation of future market conditions. Our estimates of projected income are subject to change given the inherent uncertainty in predicting future results. Additionally, the discount rate used to determine fair value is based on our judgment of the appropriate rate for each reporting unit based on the relative risk associated with the projected cash flows as well as our expectation of the discount rate that would be utilized by a hypothetical market participant.

We consider our market capitalization in assessing the reasonableness of the fair values estimated for our reporting units in connection with our goodwill impairment testing. In prior years, we impaired all goodwill associated with our U.S. mortgage and lifestyle protection insurance businesses as well as our annuity and institutional products. Accordingly, these businesses are no longer subject to goodwill impairment testing but do have a significant impact on our market capitalization in comparison to our book value. When reconciling to our market capitalization, we estimate the fair value for these businesses and also consider the negative value that would be associated with corporate debt, which would be subtracted from the fair value of our businesses to calculate the total value attributed to equity holders. We then compare the total value attributed to equity holders to our market capitalization.

During the third quarter of 2013, we completed our annual goodwill impairment analysis as of July 1, 2013. As a result of this analysis, we determined fair value was in excess of book value for all of our reporting units with goodwill, except for our long-term care insurance reporting unit discussed further below. While the remaining reporting units with goodwill had fair values in excess of their respective book values, we noted that our life insurance reporting unit had a fair value that was relatively close to book value and was at greater risk compared to our other reporting units of fair value being below book value in the future.

As part of our annual goodwill impairment testing, we noted that our long-term care insurance reporting unit s fair value continues to be less than its book value. If fair value is lower than book value, the reporting unit s fair value is allocated to assets and liabilities as if the reporting unit had been acquired in a business combination with the amount of goodwill being established representing the implied goodwill amount that is recoverable. If this implied goodwill exceeds the reporting unit s recorded goodwill balance, goodwill is deemed recoverable. Accordingly, we evaluated our long-term care insurance reporting unit s goodwill balance of \$354 million and determined that the amount of implied goodwill exceeded the amount of goodwill currently recorded by more than 100%. Accordingly, goodwill was recoverable and not impaired.

The key assumptions that impact our evaluation of goodwill for our long-term care insurance reporting unit under our goodwill impairment assessment primarily relate to the discount rate utilized to determine the present

118

Table of Contents

value of the projected cash flows and the valuation of new business. While the valuation of our in-force business for long-term care insurance is included in the fair value of the reporting unit, the in-force value does not contribute significant, incremental value to support goodwill. Based on a hypothetical acquisition under our goodwill impairment assessment, any difference in our current carrying value and the fair value of our in-force business would be associated with an intangible asset for the present value of future profits and would not create additional implied goodwill.

We utilized a discount rate for our long-term care insurance reporting unit of 14% based on our estimate of the weighted-average cost of capital that a hypothetical market participant would use in assessing the value of the business. The valuation of new business is determined by utilizing several inputs such as expected new business production for the next 10 years, which is primarily dependent on policyholder assumptions, expected investment returns and targeted capital levels. The inclusion of 10 years of new business production is based on our experience of actuarial appraisals for life insurance companies where this is a common assumption. Annual sales projections included in our determination of fair value for our long-term care insurance reporting unit were projected to increase to approximately \$200 million over the first five years and remaining constant at approximately \$200 million per year for the remainder of the 10 year new business projection period. These new business sales projections are relatively consistent with recent sales levels. Significant changes in the expected new business production that would be used by a hypothetical market participant could result in a future impairment of goodwill.

In our annual goodwill assessment of our life insurance reporting unit, we used our best estimate of the future performance of the business and discounted these projections using a 10% discount rate. We determined the discount rate assumption used in our valuation based on our estimate of the weighted-average cost of capital that a hypothetical market participant would use in assessing the value of the business. Based on our annual goodwill impairment testing, our life insurance reporting unit s fair value exceeded book value by approximately 15% with a goodwill balance of \$495 million.

As a result of relatively low sales for our life insurance reporting unit that continued during the fourth quarter of 2013, we lowered our near-term sales projections and evaluated the impact on fair value of the reporting unit. The near-term changes in sales reduced the fair value of our life insurance reporting unit, but the fair value still exceeds its book value by approximately 10%. However, future changes that would establish longer-term sales projections at levels similar to our near-term projections could result in a goodwill impairment for our life insurance reporting unit. The annual sales projections included in the determination of fair value for our life insurance reporting unit as of December 31, 2013 were projected to increase to approximately \$220 million over the first five years and remaining constant at approximately \$220 million per year for the remainder of the 10 year new business projection period with the mix of sales projected to be relatively evenly split between term and universal life insurance. While these projected sales are significantly higher than 2013 sales of \$57 million, such sales levels are similar to recent historical sales levels and are projected to be attainable as a result of re-pricing certain products, introducing new products or features, certain sales growth initiatives, or a combination of these actions. Changes in projected new business volume as well as market conditions, new business product mix, or regulatory environment could have a significant impact on our life insurance reporting unit s fair value and could result in recognizing a future goodwill impairment. As we consider our sales levels going forward, our projections may change, and we will continue to closely monitor any potential changes in our sales projections that could impact our goodwill impairment testing results for our life insurance reporting unit.

In the third quarter of 2012, considering current market conditions, including the market environment in Europe, lower trading multiples of European financial services companies and the impact of those conditions on our international protection reporting unit in a market transaction that may require a higher risk premium, we determined the fair value of the reporting unit was below book value and determined the goodwill associated with this reporting unit was not recoverable. Therefore, we recorded a goodwill impairment of \$89 million for the write-off of all of the goodwill associated with our international protection reporting unit in the third quarter of 2012.

119

Table of Contents

During the fourth quarter of 2011, as a result of our reorganized operating segments, our reverse mortgage business was newly identified as a separate reporting unit. Previously, this business was a component of the long-term care insurance reporting unit. Due to historical business performance and recent adverse developments within the industry that negatively impacted the valuation of the business, we impaired all of the goodwill related to our reverse mortgage business reported in Corporate and Other activities in the fourth quarter of 2011. The key assumptions utilized in this valuation included expected future business performance and the discount rate, both of which were adversely impacted as a result of the recent industry developments.

Deteriorating or adverse market conditions for certain businesses may have a significant impact on the fair value of our reporting units and could result in future impairments of goodwill.

See notes 2 and 8 in our consolidated financial statements under Item 8 Financial Statements and Supplementary Data for additional information related to goodwill.

Insurance liabilities and reserves. We calculate and maintain reserves for the estimated future payment of claims to our policyholders and contractholders based on actuarial assumptions and in accordance with industry practice and U.S. GAAP. Many factors can affect these reserves, including, but not limited to, interest rates, economic and social conditions, mortality and morbidity trends, inflation, healthcare experience, changes in doctrines of legal liability and damage awards in litigation. Therefore, the reserves we establish are necessarily based on estimates, assumptions and our analysis of historical experience. Our results depend significantly upon the extent to which our actual claims experience is consistent with the assumptions we used in determining our reserves and pricing our products. Our reserve assumptions and estimates require significant judgment and, therefore, are inherently uncertain. We cannot determine with precision the ultimate amounts that we will pay for actual claims or the timing of those payments.

Insurance reserves differ for long- and short-duration insurance policies. Measurement of long-duration insurance reserves (such as guaranteed renewable term life insurance, annuity and long-term care insurance products) is based on approved actuarial methods, and includes assumptions about expenses, mortality, morbidity, lapse rates and future yield on related investments. Short-duration contracts (such as lifestyle protection insurance) are accounted for based on actuarial estimates of the amount of loss inherent in that period s claims, including losses incurred for which claims have not been reported. Short-duration contract loss estimates rely on actuarial observations of ultimate loss experience for similar historical events.

The liability for future policy benefits of our long-term care insurance products represents the present value of such future benefits, less the present value of future net premiums based on assumptions as to future interest rates, lapse, morbidity and other factors, which are determined and locked-in during the year the policies are issued. These reserves are evaluated for potential reserve deficiencies in the aggregate using current assumptions, except for the purchased block of long-term care insurance products that are evaluated as a part of PVFP. Currently, the assumptions that have the most significant impact on our margins are morbidity, lapse rates, in-force rate increases and discount rate. Our morbidity and lapse assumptions are based on our most recent experience. Our morbidity assumption includes an average of 1.6% annual improvement for 10 years across all products and is based on observed improvement in claim incidence rates with each successive generation of underwriting standards, with variations by policy duration, issue year and issue age. Our lapse assumption represents an average ultimate lapse rate of 0.7% based on our experience where lapses rates have been decreasing by policy duration. Our assumption for in-force rate increases is that the annual premiums will increase by \$280 million through 2017 and is based on our best estimate of the rate increases we expect using our historical experience from rate increase approvals. We assume a static discount rate of 5.9%, which represents our expected investment returns based on the portfolio of assets supporting the net U.S. GAAP liability as of the calculation date and, therefore, excluded the benefits of qualifying hedge gains that are not currently amortizing. Using these assumptions, we determined our long-term care insurance net U.S. GAAP liability was sufficient with a loss recognition testing margin in the aggregate of approximately \$3.2 billion as of December 31, 2013. Between 2012 and 2013, our morbidity trends were consistent with our

120

Table of Contents

portfolio yield for the assets backing our net U.S. GAAP liability declined from 6.0% to 5.9%, which reduced our margins but did not require us to establish additional reserves and, therefore, did not impact our results of operations. Our expected ultimate lapse rate assumptions were 1.9% or lower, depending on the product, and did not change between 2012 and 2013 because they were consistent with our experience, and therefore, did not impact our results of operations.

The liability for policy and contract claims for our long-term care insurance products represents the amount needed to provide for the estimated ultimate cost of settling claims relating to insured events that have occurred on or before the end of the respective reporting period. We monitor actual experience, and when circumstances warrant, revise our assumptions. The methods of determining such estimates and establishing the reserves are reviewed continuously and any adjustments are reflected in operations in the period in which they become known. We included a declining trend in interest rates in our current reserve assumptions, reflecting investment performance from the continued low interest rate environment, which did not materially impact our reserves in 2013.

Health care experience is a factor we also consider in establishing reserves for our long-term care insurance business, but the cost of health care is not closely correlated to trends in long-term care insurance claim experience. Accordingly, increasing health care costs have not materially impacted our liability for future policy benefits or liability for policy and contract claims.

Estimates of mortgage insurance reserves for losses and loss adjustment expenses are based on notices of mortgage loan defaults and estimates of defaults that have been incurred but have not been reported by loan servicers, using assumptions developed based on past experience and our expectation of future development. These assumptions include claim rates for loans in default, the average amount paid for loans that result in a claim and an estimate of the number of loans in our delinquency inventory that will be rescinded or modified (collectively referred to as loss mitigation actions) based on the effects that such loss mitigation actions have had on our historical claim frequency rates, including an estimate for reinstatement of previously rescinded coverage. Each of these assumptions is established by management based on historical and expected experience. We have established processes, as well as contractual rights, to ensure we receive timely information from loan servicers to aid us in the establishment of our estimates. In addition, when we have obtained sufficient facts and circumstances through our investigative process, we have the unilateral right under our master policies and at law to rescind coverage *ab initio* on the underlying loan certificate as if coverage never existed. As is common accounting practice in the mortgage insurance industry and in accordance with U.S. GAAP, loss reserves are not established for future claims on insured loans that are not currently in default.

Management reviews quarterly the loss reserves for adequacy, and if indicated, updates the assumptions used for estimating and calculating such reserves based on actual experience and our historical frequency of claim and severity of loss rates that are applied to the current population of delinquencies. Factors considered in establishing loss reserves include claim frequency patterns (reflecting the loss mitigation actions on such claim patterns), the aged category of the delinquency (i.e., age and progression of delinquency to claim) and loan coverage percentage. The establishment of our mortgage insurance loss reserves is subject to inherent uncertainty and requires judgment by management. The actual amount of the claim payments may vary significantly from the loss reserve estimates. Our estimates could be adversely affected by several factors, including, but not limited to, a deterioration of regional or national economic conditions leading to a reduction in borrowers income and thus their ability to make mortgage payments, a drop in housing values that could expose us to greater loss on resale of properties obtained through foreclosure proceedings and an adverse change in the effectiveness of loss mitigation actions that could result in an increase in the frequency of expected claim rates. Our estimates are also affected by the extent of fraud and misrepresentation that we uncover in the loans that we have insured and the coverage upon which we have consequently rescinded or may rescind going forward. Our loss reserving methodology includes estimates of the number of loans in our delinquency inventory that will be rescinded or modified, as well as estimates of the number of loans for which coverage may be reinstated under certain conditions following a rescission action.

121

In considering the potential sensitivity of the factors underlying management s best estimate of our U.S. and international mortgage insurance reserves for losses, it is possible that even a relatively small change in estimated claim rate (frequency) or a relatively small percentage change in estimated claim amount (severity) could have a significant impact on reserves and, correspondingly, on results of operations. Based on our actual experience during the three-year period ended December 31, 2013 in our U.S. mortgage insurance business, a reasonably possible quarterly change could be a 9% change in the average frequency reserve factor, which would change the gross reserve amount for such quarter by approximately \$204 million for our U.S. mortgage insurance business. Based on our actual experience during 2013 in our international mortgage insurance business, a reasonably possible quarterly change could be a \$1,000 change in the average severity reserve factor combined with a 1% change in the average frequency reserve factor, which would change the gross reserve amount by approximately \$21 million for our international mortgage insurance business based on current exchange rates. As these sensitivities are based on our 2013 experience, given the high level of uncertainty in the economic environment, there is a reasonable likelihood that these changes in assumptions could occur in the near term. Adjustments to our reserve estimates are reflected in the consolidated financial statements in the years in which the adjustments are made.

In addition to the sensitivities discussed above, certain books of business in both our U.S. and certain international mortgage insurance businesses have experienced higher losses as a result of the global economic environment. In our U.S. mortgage insurance business, our 2005 through 2008 books of business have been experiencing delinquencies and incurred losses substantially higher than those generated from previous book years we have written. Early loss development patterns from these book years indicate that we would expect a higher level of total losses generated. Variations we consider reasonably possible could include an increase of 10% in these expected losses over a three-year period ending December 31, 2016 that would result in a decrease in after-tax operating results of approximately \$37 million. Additional adverse variation could result in additional negative impacts while favorable variations would result in improved margins. Regardless of the ultimate loss development pattern on these books, we expect they will continue to generate significant paid and incurred losses for at least the next two years and thus will continue to have a significant adverse impact on our operating results over these same periods.

In our international mortgage insurance business, we anticipate reduced levels of losses as a result of stable housing markets and economies. However, if housing markets and economies do not remain stable and instead deteriorate, we may experience increased losses. Variations we consider reasonably possible to occur could include an increase in projected losses for our international mortgage insurance business of between 45% and 50% over the next year. If changes at these levels were to occur, after-tax operating results could be negatively impacted by approximately \$90 million to approximately \$100 million over this same period based on current foreign exchange rates and leaving other assumptions constant. The potential for either additional adverse loss development or favorable loss development exists that could further impact our business underwriting margins.

Unearned premiums. In our international mortgage insurance business, the majority of our insurance contracts are single premium. For single premium insurance contracts, we recognize premiums over the policy life in accordance with the expected pattern of risk emergence. We recognize a portion of the revenue in premiums earned in the current period, while the remaining portion is deferred as unearned premiums and earned over time in accordance with the expected pattern of risk emergence. If single premium policies are cancelled and the premium is non-refundable, then the remaining unearned premium related to each cancelled policy is recognized to earned premiums upon notification of the cancellation, if not included in our expected earnings pattern. The expected pattern of risk emergence on which we base premium recognition is inherently judgmental and is based on actuarial analysis of historical and expected experience. Changes in market conditions could cause a decline in mortgage originations, mortgage insurance penetration rates or our market share, all of which could impact new insurance written. For example, a decline in flow new insurance written of \$1.0 billion would result in approximately a \$4 million reduction in earned premiums in the first full year based on current pricing and expected pattern of risk emergence. However, this decline would be partially offset by the recognition of earned premiums from established unearned premium reserves primarily from the last three years of business.

122

As of December 31, 2013 and 2012, we had \$4.1 billion and \$4.3 billion, respectively, of unearned premiums, of which \$2.8 billion and \$3.1 billion, respectively, related to our international mortgage insurance business. We recognize international mortgage insurance unearned premiums over a period of up to 20 years, most of which are recognized between three and seven years from issue date. The recognition of earned premiums for our international mortgage insurance business involves significant estimates and assumptions as to future loss development and policy cancellations. These assumptions are based on our historical experience and our expectations of future performance, which are highly dependent on assumptions as to long-term macroeconomic conditions including interest rates, home price appreciation and the rate of unemployment. We regularly review our expected pattern of risk emergence and make adjustments based on actual experience and changes in our expectation of future performance with any adjustments reflected in current period income. For the years ended December 31, 2013, 2012 and 2011, increases to earned premiums in our international mortgage insurance business as a result of adjustments made to our expected pattern of risk emergence and policy cancellation assumptions were \$12 million, \$36 million and \$46 million, respectively.

Our expected pattern of risk emergence for our international mortgage insurance business is subject to change given the inherent uncertainty as to the underlying loss development and policy cancellation assumptions and the long duration of our international mortgage insurance policy contracts. Actual experience that is different than expected for loss development or policy cancellations could result in a material increase or decrease in the recognition of earned premiums depending on the magnitude of the difference between actual and expected experience. Loss development and policy cancellation variations that could be considered reasonably possible to occur in the future could result in an increase in after-tax operating results of up to \$90 million or a decrease in after-tax operating results of up to \$29 million, depending on the magnitude of variation experienced and leaving other assumptions constant. It is important to note that the variation discussed above is not meant to be a best-case or worst-case scenario, and therefore, it is possible that future variation may exceed the amounts discussed above.

In our U.S. mortgage insurance business, the majority of our insurance contracts have recurring premiums. We recognize recurring premiums over the terms of the related insurance policy on a pro-rata basis (i.e., monthly). Changes in market conditions could cause a decline in mortgage originations, mortgage insurance penetration rates and our market share, all of which could impact new insurance written. For example, a decline in flow new insurance written of \$1.0 billion would result in a reduction in earned premiums of approximately \$5 million in the first full year. Likewise, if flow persistency declined on our existing insurance in-force by 10%, earned premiums would decline by approximately \$55 million during the first full year, potentially offset by lower reserves due to policies no longer being in force.

The remaining portion of our unearned premiums relates to our lifestyle protection and long-term care insurance businesses where the underlying assumptions as to risk emergence are not subject to significant uncertainty. Accordingly, changes in underlying assumptions as to premium recognition we consider being reasonably possible for these businesses would not result in a material impact on our results of operations.

Valuation of deferred tax assets. Deferred tax assets represent the tax benefit of future deductible temporary differences and operating loss and tax credit carryforwards. Deferred tax assets are measured using the enacted tax rates expected to be in effect when such benefits are realized if there is no change in tax law. Under U.S. GAAP, we test the value of deferred tax assets for impairment on a quarterly basis at our taxpaying component level within each tax jurisdiction, consistent with our filed tax returns. Deferred tax assets are reduced by a valuation allowance if, based on the weight of available evidence, it is more likely than not that some portion, or all, of the deferred tax assets will not be realized. In determining the need for a valuation allowance, we consider carryback capacity, reversal of existing temporary differences, future taxable income and tax planning strategies. Tax planning strategies are actions that are prudent and feasible, that an entity ordinarily might not take, but would take to prevent an operating loss or tax credit carryforward from expiring unused. The determination of the valuation allowance for our deferred tax assets requires management to make certain judgments and assumptions regarding future operations that are based on our historical experience and our expectations of future

123

Table of Contents

performance. Our judgments and assumptions are subject to change given the inherent uncertainty in predicting future performance, which is impacted by, but not limited to, policyholder behavior, competitor pricing, new product introductions, and specific industry and market conditions. Tax planning strategies are incorporated into our analysis and assessment. Based on our analysis, we believe it is more likely than not that the results of future operations and the implementation of tax planning strategies will generate sufficient taxable income to enable us to realize the deferred tax assets for which we have not established valuation allowances.

As of December 31, 2013, we had a net deferred tax liability of \$206 million with a \$312 million valuation allowance related to state deferred tax assets, foreign net operating losses and a specific federal separate tax return net operating loss deferred tax asset. We have a consolidated gross deferred tax asset of \$1,762 million related to NOL carryforwards of \$5,059 million as of December 31, 2013, which, if unused, will expire beginning in 2021. Foreign tax credit carryforwards amounted to \$432 million as of December 31, 2013, which, if unused, will begin to expire in 2014.

Deferred taxes on permanently reinvested foreign income. We do not record U.S. deferred taxes on foreign income that we do not expect to remit or repatriate to U.S. corporations within our consolidated group. Under U.S. GAAP, we are generally required to record U.S. deferred taxes on the anticipated repatriation of foreign income as the income is recognized for financial reporting purposes. An exception under certain accounting guidance permits us not to record a U.S. deferred tax liability for foreign income that we expect to reinvest in our foreign operations and for which remittance will be postponed indefinitely. If it becomes apparent that some or all undistributed income will be remitted in the foreseeable future, the related deferred taxes are recorded in that period. In determining indefinite reinvestment, we regularly evaluate the capital needs of our domestic and foreign operations considering all available information, including operating and capital plans, regulatory capital requirements, parent company financing and cash flow needs, as well as the applicable tax laws to which our domestic and foreign subsidiaries are subject. Our estimates are based on our historical experience and our expectation of future performance. Our judgments and assumptions are subject to change given the inherent uncertainty in predicting future capital needs, which are impacted by such things as regulatory requirements, policyholder behavior, competitor pricing, new product introductions, and specific industry and market conditions. As of December 31, 2013, U.S. deferred income taxes were not provided on approximately \$3,019 million of unremitted foreign income we considered permanently reinvested. Our international businesses held cash and short-term investments of \$464 million related to the unremitted earnings of foreign operations considered to be permanently reinvested as of December 31, 2013.

Contingent liabilities. A liability is contingent if the amount is not presently known, but may become known in the future as a result of the occurrence of some uncertain future event. We estimate our contingent liabilities based on management s estimates about the probability of outcomes and their ability to estimate the range of exposure. Accounting standards require that a liability be recorded if management determines that it is probable that a loss has occurred and the loss can be reasonably estimated. In addition, it must be probable that the loss will be confirmed by some future event. As part of the estimation process, management is required to make assumptions about matters that are by their nature highly uncertain.

The assessment of contingent liabilities, including legal and income tax contingencies, involves the use of estimates, assumptions and judgments. Management s estimates are based on their belief that future events will validate the current assumptions regarding the ultimate outcome of these exposures. However, there can be no assurance that future events, such as court decisions or IRS positions, will not differ from management s assessments. Whenever practicable, management consults with third-party experts (including attorneys, accountants and claims administrators) to assist with the gathering and evaluation of information related to contingent liabilities. Based on internally and/or externally prepared evaluations, management makes a determination whether the potential exposure requires accrual in the consolidated financial statements.

124

Consolidated Results of Operations

The following is a discussion of our consolidated results of operations and should be read in conjunction with Business trends and conditions. For a discussion of our segment results, see Results of Operations and Selected Financial and Operating Performance Measures by Segment.

The following table sets forth the consolidated results of operations for the periods indicated:

				Increase (decrease) and					
		Years ended December 31,			percentage change				
(Amounts in millions)	2013	2012	2011	2013 vs. 2012		2012 vs. 2011			
Revenues:									
Premiums	\$ 5,148	\$ 5,041	\$ 5,688	\$ 107	2%	\$ (647)	(11)%		
Net investment income	3,271	3,343	3,380	(72)	(2)%	(37)	(1)%		
Net investment gains (losses)	(37)	27	(195)	(64)	$NM^{(1)}$	222	114%		
Insurance and investment product fees and other	1,021	1,229	1,050	(208)	(17)%	179	17%		
Total revenues	9,403	9,640	9,923	(237)	(2)%	(283)	(3)%		
	,	ĺ	ĺ	` /	. ,	, ,	. ,		
Benefits and expenses:									
Benefits and other changes in policy reserves	4,895	5,378	5,941	(483)	(9)%	(563)	(9)%		
Interest credited	738	775	794	(37)	(5)%	(19)	(2)%		
Acquisition and operating expenses, net of deferrals	1,659	1,594	1,930	65	4%	(336)	(17)%		
Amortization of deferred acquisition costs and intangibles	569	722	593	(153)	(21)%	129	22%		
Goodwill impairment		89	29	(89)	(100)%	60	$NM^{(1)}$		
Interest expense	492	476	506	16	3%	(30)	(6)%		
Total benefits and expenses	8,353	9,034	9,793	(681)	(8)%	(759)	(8)%		
r.	- ,	- ,	,,,,,,	()	(-)-	(,	(-).		
Income from continuing operations before income taxes	1,050	606	130	444	73%	476	$NM^{(1)}$		
Provision (benefit) for income taxes	324	138	(11)	186	135%	149	$NM^{(1)}$		
			,						
Income from continuing operations	726	468	141	258	55%	327	$NM^{(1)}$		
Income (loss) from discontinued operations, net of taxes	(12)	57	36	(69)	(121)%	21	58%		
	. ,			` ´	, ,				
Net income	714	525	177	189	36%	348	197%		
Less: net income attributable to noncontrolling interests	154	200	139	(46)	(23)%	61	44%		
-									
Net income available to Genworth Financial, Inc. s common									
stockholders	\$ 560	\$ 325	\$ 38	\$ 235	72%	\$ 287	$NM^{(1)}$		

Premiums. Premiums consist primarily of premiums earned on insurance products for life, long-term care and Medicare supplement insurance, single premium immediate annuities and structured settlements with life contingencies, lifestyle protection insurance and mortgage insurance.

Our U.S. Life Insurance segment increased \$168 million primarily as a result of an increase of \$142 million in our life insurance business from higher ceded reinsurance premiums on certain term life insurance policies as part of a life block transaction in 2012

We define NM as not meaningful for increases or decreases greater than 200%. **2013 compared to 2012**

that did not recur. This increase was partially offset by lapses and higher ceded reinsurance premiums of older term life insurance policies that outpaced sales of our new term life insurance products in 2013. Our long-term care insurance business increased \$66 million mainly attributable to \$42 million of increased premiums from in-force rate actions and growth of our in-force block from new sales, partially offset by \$14 million of

125

unfavorable adjustments in 2013. Our fixed annuities business decreased \$40 million driven by lower sales of our life-contingent products in 2013.

Our U.S. Mortgage Insurance segment increased \$5 million principally driven by lower ceded reinsurance premiums related to our captive arrangements and a lower accrual for premium refunds on delinquent loans in 2013. These increases were partially offset by lower premiums assumed from an affiliate under an intercompany reinsurance agreement that was terminated effective July 1, 2012.

Our International Protection segment decreased \$46 million, including an increase of \$16 million attributable to changes in foreign exchange rates, primarily due to lower premiums from our runoff clients and lower premium volume driven by continued reduced levels of consumer lending in Europe in 2013.

Our International Mortgage Insurance segment decreased \$20 million, including a decrease of \$33 million attributable to changes in foreign exchange rates. Excluding the effects of foreign exchange, premiums increased. In Australia, premiums increased \$10 million primarily as a result of a larger in-force portfolio and lower ceded reinsurance premiums, partially offset by lower premiums from policy cancellations in 2013. In Canada, premiums decreased \$27 million principally from the seasoning of our larger 2007 and 2008 in-force blocks of business which are past their peak earning potential, partially offset by the elimination of the risk premium related to the Government Guarantee Agreement in 2013. In Other Countries, premiums decreased \$3 million primarily as a result of the seasoning of our in-force block of business and higher ceded reinsurance premiums, partially offset by higher premiums as result of lender settlements in Ireland in 2013.

Net investment income. Net investment income represents the income earned on our investments.

Weighted-average investment yields decreased to 4.7% for the year ended December 31, 2013 from 4.8% for the year ended December 31, 2012. The decrease in overall weighted-average investment yields was primarily attributable to lower reinvestment yields and \$4 million of lower gains related to limited partnerships, partially offset by higher average invested assets in longer duration products.

Net investment income for the year ended December 31, 2013 also included \$11 million of higher bond calls and mortgage loan prepayments.

The year ended December 31, 2013 included a decrease of \$9 million attributable to changes in foreign exchange rates.

Net investment gains (losses). Net investment gains (losses) consist primarily of realized gains and losses from the sale or impairment of our investments, unrealized and realized gains and losses from our trading securities and derivative instruments. For further discussion of the change in net investment gains (losses), see the comparison for this line item under

Investments and Derivative Instruments.

We recorded \$25 million of net other-than-temporary impairments in 2013 as compared to \$106 million in 2012. Of total impairments in 2013 and 2012, \$15 million and \$80 million, respectively, related to structured securities, including \$6 million and \$50 million, respectively, related to sub-prime and Alt-A residential mortgage-backed and asset-backed securities. Impairments related to corporate fixed maturity securities which were a result of bankruptcies, receivership or concerns about the issuer s ability to continue to make contractual payments or intent to sell were \$6 million in 2013. Impairments related to corporate securities were \$20 million in 2012 predominately attributable to a financial hybrid security related to a bank in the United Kingdom that was downgraded to below investment grade.

Net investment losses related to derivatives of \$49 million in 2013 were primarily associated with derivatives used to protect statutory surplus from equity market fluctuation on embedded derivatives related to variable annuity products with GMWB riders. We also had net losses on the change in derivatives and GMWB embedded derivatives as a result of adjustments to the GMWB embedded derivative related to updating our lapse and mortality assumptions and policyholder funds

126

underperforming as compared to market indices. In addition, there were losses related to hedge ineffectiveness from our cash flow hedge programs for our long-term care insurance business due to an increase in long-term interest rates and losses related to derivatives used to hedge foreign currency risk associated with assets held and derivatives used to hedge macroeconomic conditions in foreign markets. These losses were partially offset by gains driven by tightening credit spreads on credit default swaps where we sold protection to improve diversification and portfolio yield, gains related to a non-qualified derivative strategy to mitigate interest rate risk associated with our statutory capital positions and gains related to derivatives used to hedge foreign currency risk associated with near-term expected dividend payments from certain subsidiaries. Net investment gains related to derivatives of \$4 million in 2012 were primarily due to gains from the narrowing of credit spreads associated with credit default swaps where we sold protection to improve diversification and portfolio yield. These gains were partially offset by losses related to derivatives used to hedge foreign currency risk associated with near-term expected dividend payments from certain subsidiaries and to mitigate foreign subsidiary macroeconomic risk. Additionally, there were losses on embedded derivatives related to variable annuity products with GMWB riders primarily due to the policyholder funds underperformance of underlying variable annuity funds as compared to market indices and market losses resulting from volatility.

Net losses related to the sale of available-for-sale securities were \$8 million in 2013 compared to net gains of \$29 million in 2012. During 2013, we recorded \$23 million of losses related to trading securities compared to \$21 million of gains in 2012 due to higher unrealized losses offsetting gains on sales of securities. We recorded \$12 million of lower net gains related to securitization entities during 2013 compared to 2012 primarily due to losses on trading securities in 2013 compared to gains in 2012. In 2013, we recorded \$4 million of net losses related to limited partnerships. We also recorded \$6 million of contingent consideration adjustments in 2012. Insurance and investment product fees and other. Insurance and investment product fees and other consist primarily of fees assessed against policyholder and contractholder account values, surrender charges, cost of insurance assessed on universal and term universal life insurance policies, advisory and administration service fees assessed on investment contractholder account values, broker/dealer commission revenues and other fees.

Our U.S. Life Insurance segment decreased \$120 million mainly driven by our life insurance business related predominately to \$124 million of gains on the repurchase of notes secured by our non-recourse funding obligations in 2012 that did not recur and from a decrease in our universal life insurance in-force block. These decreases were partially offset by an \$8 million favorable unlocking in our universal life insurance products related to interest assumptions in 2013 and an unfavorable valuation adjustment in 2012 that did not recur.

Corporate and Other activities decreased \$76 million primarily attributable to lower income related to our reverse mortgage business, which was sold on April 1, 2013.

Our U.S. Mortgage Insurance segment decreased \$21 million principally from a gain related to the termination of an external reinsurance arrangement in 2012.

Our Runoff segment increased \$9 million mainly attributable to the recapture of a reinsurance agreement related to our corporate-owned life insurance products in 2013, partially offset by lower average account values from outflows of our variable annuity products in 2013.

Benefits and other changes in policy reserves. Benefits and other changes in policy reserves consist primarily of benefits paid and reserve activity related to current claims and future policy benefits on insurance and investment products for life, long-term care and Medicare supplement insurance, structured settlements and single premium immediate annuities with life contingencies, lifestyle protection insurance and claim costs incurred related to mortgage insurance products.

Our U.S. Mortgage Insurance segment decreased \$313 million primarily driven by a decline in new delinquencies and improvements in net cures and aging on existing delinquencies in 2013. Overall

127

Table of Contents

delinquencies continued to decline from factors such as increased cure rates resulting from improvements in the overall housing market, fewer new delinquencies and ongoing loss mitigation efforts. Reserves for prior year delinquencies benefited \$63 million during 2013 from improvements in net cures and aging.

Our International Mortgage Insurance segment decreased \$199 million, including a decrease of \$7 million attributable to changes in foreign exchange rates. Australia decreased \$140 million primarily driven by a reserve strengthening of \$82 million in the first quarter of 2012 that did not recur and lower new delinquencies in 2013. In 2013, paid claims also decreased as a result of a decrease in both the number of claims and the average claim payment. In Canada, losses decreased \$54 million mainly driven by lower new delinquencies, net of cures, and lower paid claims due to a shift in regional mix, with fewer claims from Alberta where the severity on paid claims has been higher than other regions. Higher benefits from loss mitigation activities also contributed to the decrease in losses in 2013. Other Countries decreased \$5 million primarily from lower new delinquencies, net of cures, particularly in Ireland, and benefits from ongoing loss mitigation activities in 2013.

Our Runoff segment decreased \$5 million predominately from lower GMDB reserves in our variable annuity products due to favorable equity market performance in 2013.

Our U.S. Life Insurance segment increased \$25 million primarily attributable to an increase of \$77 million in our long-term care insurance business primarily from the aging and growth of our in-force block, partially offset by reduced benefits of \$76 million from in-force rate actions. Additionally, benefits and changes in reserves in 2013 included \$22 million of favorable reserve and other adjustments primarily related to the continuation of a multi-stage system conversion, a \$17 million favorable adjustment for the refinement of the methodology for calculating incurred but not reported reserves to more fully reflect product-specific incidence rates and a \$24 million unfavorable correction that increased reserves to reflect a benefit for policyholders related to an accumulated benefit option, totaling a net favorable adjustment of \$15 million. In 2012, benefits and changes in reserves included \$60 million of favorable reserve adjustments primarily related to the continuation of a multi-stage system conversion and an \$8 million unfavorable adjustment related to a change in interest rate assumptions on claim reserves. Our life insurance business increased \$22 million principally related to higher ceded reinsurance as we initially ceded \$209 million of certain term life insurance reserves under a new reinsurance treaty as part of a life block transaction in 2012. This increase was partially offset by a \$70 million favorable unlocking in our term universal and universal life insurance products related to mortality and interest assumptions in 2013 compared to a \$31 million unfavorable unlocking related to interest assumptions in 2012. The increase was also partially offset by a \$28 million favorable reserve correction in our term universal life insurance product, a \$7 million favorable adjustment related to a refinement of the incurred but not reported reserve calculation in 2013 and mortality which was favorable to pricing and to the prior year. Our fixed annuities business decreased \$74 million largely attributable to lower sales of our life-contingent products and favorable mortality in 2013 compared to 2012.

Our International Protection segment increased \$9 million, including an increase of \$4 million attributable to changes in foreign exchange rates, primarily driven by lower favorable claim reserve adjustments, partially offset by lower paid claims from a decrease in new claim registrations in 2013.

Interest credited. Interest credited represents interest credited on behalf of policyholder and contractholder general account balances.

Our U.S. Life Insurance segment decreased \$24 million mainly related to a decrease in our fixed annuities business primarily from lower crediting rates in a low interest rate environment in 2013.

Our Runoff segment decreased \$13 million largely related to our institutional products as a result of lower interest paid on our floating rate policyholder liabilities due to a decrease in outstanding liabilities of \$1.3 billion in 2013, partially offset by our corporate-owned life insurance products primarily from higher account values in 2013.

Table of Contents

Acquisition and operating expenses, net of deferrals. Acquisition and operating expenses, net of deferrals, represent costs and expenses related to the acquisition and ongoing maintenance of insurance and investment contracts, including commissions, policy issuance expenses and other underwriting and general operating costs. These costs and expenses are net of amounts that are capitalized and deferred, which are costs and expenses that are related directly to the successful acquisition of new or renewal insurance policies and investment contracts, such as first-year commissions in excess of ultimate renewal commissions and other policy issuance expenses.

Our International Mortgage Insurance segment increased \$186 million, including a decrease of \$8 million attributable to changes in foreign exchange rates. Canada increased \$173 million mainly related to a favorable adjustment of \$186 million from the reversal of the accrued liability for exit fees related to the modification of the Government Guarantee Agreement in the fourth quarter of 2012 that did not recur and higher stock-based compensation expense in 2013. Australia increased \$11 million primarily from higher operating expenses, including a \$6 million charge related to a customer contract in the fourth quarter of 2013, and higher employee compensation and benefit expenses in 2013. Other Countries increased \$2 million primarily from higher employee compensation and benefit expenses, including a \$1 million restructuring charge in 2013.

Corporate and Other activities decreased \$55 million primarily